WATERMASTER SERVICE IN THE WEST COAST BASIN - LOS ANGELES COUNTY

July 1, 2021 - June 30, 2022

December 2022



WEST COAST BASIN WATERMASTER

WEST COAST BASIN WATER RIGHTS PANEL

Prepared by the Administrative Body



This report is available at www.wrd.org

Printed copies are available. Send requests to:

watermaster@wrd.org

WATERMASTER SERVICE

LOS ANGELES COUNTY

July 1, 2021 - June 30, 2022

December 2022



Prepared by the Water Replenishment District of Southern California (WRD) West Coast Basin Administrative Body for the West Coast Basin Watermaster Water Rights Panel Adopted on December 6, 2022

Contents

Summ	nary of Pertinent Data	1
Introd	uction	2
Exe	cutive Summary	_ 2
Bac	kground	_ 2
Water	· Use	4
А.	Adjudicated Extractions by Parties	_ 4
В.	Groundwater Storage Activities by Parties	_ 4
C.	Total Extraction Rights and Overextractions	_ 5
D.	Extractions of Contaminated Groundwater	_ 5
E.	Extractions by Non-Parties	_ 5
F.	Extraction Exemptions	_ 5
G.	Adjudicated Rights Transfers	_ 6
Н.	Exchange Pool	_ 7
١.	Extraction Wells	_ 7
J.	Meter Testing Program	_ 7
Water	Supply	9
А.	Precipitation	_ 9
В.	Groundwater Recharge	_ 9
C.	In-Lieu Replenishment	_ 10
D.	Imported Water	_ 10
E.	Recycled Water	_ 10
F.	Total Water Use	_ 10
G.	Exported Water	_ 10
Н.	Increased Extraction in the Central Basin for Certain Purveyors Serving Overlying Communities	10
١.	Seawater Intrusion Barrier Projects	_ 11
J.	Groundwater Levels	_ 11
Water	master Costs and Budget	_ 12

Tables

Table 1 - Water Rights Accounting (acre-feet)	14
Table 2 - Storage Accounting	
Table 3 - Water Put Into Storage	
Table 4 - Water Extracted From Storage	
Table 5 - Storage Transfers	
Table 6 - Historical Storage Summary	
Table 7 - Over-extractions	
Table 8 - Non-Consumptive Water Use Permits	
Table 9 - Extractions by Non-Parties	
Table 10 - Leases (acre-feet)	
Table 11 - Permanent Transfers (acre-feet)	21
Table 12 - Exchange Pool	
Table 13 - Extraction Wells Completed	22
Table 14 - Extraction Wells Destroyed	22
Table 15 - Replenishment Operations	22
Table 16 - WRD In-Lieu Recharge	23
Table 17 - Imported Water Use	
Table 18 - Recycled Water Use	24
Table 19 - Seawater Intrusion Barrier Project Operations	24
Table 20 - Apportionment of Budget Among Rights Holders	25

Figures

Figure 1 - West Coast Basin (showing groundwater production)	27
Figure 2 - Monthly Water Production (excludes non-consumptive use)	28
Figure 3 - West Coast Basin (showing key wells and facilities)	29
Figure 4 - Monthly Mean Precipitation	30
Figure 5 - Total Water Use	31
Figure 6 - Water Level Hydrographs	32

Appendices

Appendix A - Groudwater Extractions July 2021-June 2022	33
Appendix B - Succession of Adjudicated Rights as of June 2022	40
Appendix C - Parties to the Amended Judgment as of June 2022	47
Appendix D - Erratum of West Coast Basin Watermaster Annual Report for July 1, 2020-June 30, 2021	49

Governance 2021- 2022 AY

West Coast Basin Administrative Body

Water Replenishment District

President John D. S. Allen *Division 3*

Vice-President Sergio Calderon *Division 4*

Secretary Vera Robles DeWitt *Division 5*

Treasurer Rob Katherman *Division 2*

Director Joy Langford *Division 1*

General Manager Stephan Tucker

Storage Panel

Water Replenishment District Board of Directors

West Coast Basin Water Rights Panel

West Coast Basin Water Rights Panel

Chair Lourdes Vargas *City of Manhattan Beach*

Vice-Chair Katherine Nutting *Golden State Water Company*

Treasurer Chuck Schaich *City of Torrance*

Charles Campbell Torrance Refining Company

Ron Sorensen California Water Service Company

Administrative Body Staff

Esther Valle Rojas Aimee Zhao Andrew Thomas Greg Osti Jackie Ramirez Tiffani Fong

Summary of Pertinent Data

ltem	Administrative Year 2020 - 2021	Administrative Year 2021- 2022
Parties	70	71
Rights Holders	56	56
Active pumpers	36	20
Active Non-Parties	0	0
Adjudicated Rights (acre-feet)	64,468.25	64,468.25
Water put into Storage (acre-feet)	1,127.70	1,127.70
Mean Precipitation (inches)	4.72	9.43
Injection at barrier projects (acre-feet)	22,110	19,146
Exported water use by Parties (acre-feet)	0	0
Watermaster Budget, total ¹	\$172,896	\$108,428
Adjudicated Rights Extractions (acre-feet) ²	31,890	30,581
Recycled water use by Parties (acre-feet)	23,458	17,107
Imported water use by Parties (acre-feet)	137,070	140,469
Total water use by Parties (acre-feet)	192,418	188,157

¹ For the 2021- 2022 AY, Water Rights Panel Assessment: waived; Administrative Body Budget: \$108,428 ² Excludes extractions by Parties with non-consumptive water use permits and by non-parties.

Introduction

Executive Summary

This Watermaster Annual Report, developed by the Administrative Body and adopted by the Water Rights Panel, summarizes information on groundwater extractions, storage accounts, use of imported water and recycled water, replenishment operations and the budget and finances of the West Coast Basin (Basin) Watermaster during the 2021-2022 administrative year (AY). This report complies with the provisions set forth in the West Basin Amended Judgment.

During the 2021-2022 AY, the Basin experienced a 4% decrease in groundwater production from the previous AY (production total does not include any water extracted under an exemption (See Section F)). Furthermore, zero imported water was purchased by the Water Replenishment District of Southern California (WRD) for spreading in the Montebello Forebay. The report is organized by three sections, including Water Use, Water Supply, and Watermaster Costs and Budget. In addition, the report provides various tables and figures describing the narrated information.

Background

The West Coast Basin underlies 160 square miles in the southwestern part of the coastal plain of Los Angeles County. Figure 1 shows the location and adjudicated boundaries of the Basin. The Basin is bounded on the west by the Santa Monica Bay, on the north by the Ballona Escarpment, on the east by the Newport-Inglewood Uplift, and on the south by the San Pedro Bay and the Palos Verdes Hills. Twenty incorporated cities and several unincorporated areas overlie the Basin.

An essential portion of the water needed by the residents and industries in the area overlying the Basin is pumped directly from groundwater stored in the Basins aquifers. In 1945, the intrusion of seawater caused by declining groundwater levels due to over pumping threatened the quality and quantity of the groundwater supply. In response to the seawater intrusion problem, legal action was initiated to halt the pumping overdraft and prevent further damage to the Basin. In 1955, the Superior Court of Los Angeles County (Court) appointed the Department of Water Resources (DWR) as the Watermaster to administer an Interim Agreement. Subsequently, in 1961, the Court retained the DWR as the Watermaster of the final West Coast Basin Adjudication (Judgment).

The Judgment has been amended multiple times since its inception. Noticeably, when the Judgment was amended on December 5, 2014 (Amended Judgment), for the first time, the Court allowed Parties to have direct input into how the Judgment is administered and enforced. Furthermore, the Amended Judgment confirmed the retirement of DWR as the Watermaster and established a new Watermaster structure.

The Watermaster structure includes three separate constituent bodies serving different functions: 1) an Administrative Body, 2) a Water Rights Panel, and 3) a Storage Panel. The Administrative

Body performs the Watermaster accounting and reporting functions. The WRD was appointed by the Court to fulfill this role. The Water Rights Panel enforces issues related to the pumping rights within the adjudications and is composed of five Basin adjudicated rights holders. The Storage Panel is comprised of the Water Rights Panel and the WRD Board of Directors, which together approve certain groundwater storage efforts.

The Watermaster assists the Court in the administration and enforcement of the provisions of the Judgment. Among other duties, the Watermaster monitors groundwater levels, extractions, storage, and reports significant water-related events.

Water Use

A. Adjudicated Extractions by Parties

The Judgment limits the amount of groundwater each Party with water rights may extract annually from the Basin. This limit is referred to as an "adjudicated right" or "AR". The AR for each Party is listed in Table 1. Parties are required to report water extractions to the Administrative Body each month (or quarterly for small producers). Appendix A lists, by Party, the volume of groundwater extracted each month from each active well in the Basin. Figure 1 illustrates the variation of groundwater production by three distinct production classifications: less than 500 acre-feet per year (afy), 500 to 2,000 afy, and more than 2,000 afy, during the 2021-2022 AY. In addition, Figure 2 shows monthly water production (excluding non-consumptive use) for the 2021-2022 AY totaling 30,581 acre-feet (af), which is a 4% decrease from the previous AY.

To provide flexibility regarding groundwater extractions, the Judgment contains provisions, such as "carryover," which allows each Party to carry over into the succeeding administrative year 100% of their unused AR plus or minus available leases with flex. However, the amount of available carryover is reduced by the amount of stored water held by the Party. Yet, such reduction will not cause the amount of carryover to be less than 20% of a Party's total AR (including leases with flex). This type of provision is in-place to meet unforeseen water demands.

B. Groundwater Storage Activities by Parties

The Judgment permits Parties with water rights to store water in the Basin for future use. Pursuant to Section V.3.(B) of the Judgment, Parties can convert their carryover to storage upon payment of the Replenishment Assessment to WRD.

Table 2 describes storage accounting, specifically the total carryover from the previous 2020-2021 AY, storage activity for the 2021-2022 AY (transfers, water put into storage, water extracted from storage, and balances), and total carryover balance into the ensuing AY. Table 3 lists the total quantity of water put into storage during the 2021-2022 AY. The total amount of water put into storage during the 2021-2022 AY. There was no water extracted from storage during the 2021-2022 AY. There was no water extracted from storage during the 2021-2022 AY.

The Judgment allows the transfer of stored water between Parties. However, there were no storage transfers in the 2021-2022 AY (Table 5).

Table 6 shows a historical storage summary from 2014-2015 to 2021-2022 AY, for water put into storage, water extracted from storage, storage balance, and the available adjudicated storage capacity.

C. Total Extraction Rights and Overextractions

Parties with water rights have a total extraction right, which is the maximum amount of groundwater that can be extracted in a single AY. In the West Coast Basin, Parties with one-year carryover and/or storage rights are allowed to extract up to 120% of the sum of their AR plus or minus (+/-) leased water. For example, if a Party has an AR of 1,000 af, 400 stored water rights, and leases an additional 200 af, their maximum yearly total extraction would be calculated as follows: $(1,000 + 200) \times 1.2 = 1,440$ af. Parties without one-year carryover or storage rights can overextract 10% of their AR plus or minus (+/-) leased water or 2 af, whichever is greater. Under certain circumstances, a Party may be allowed extraction in a greater amount; however, prior approval must be obtained from the West Coast Basin Storage Panel. Any Party that exceeds their total extraction right without prior approval from Watermaster is in violation of the Judgment.

Any overextraction, which is the difference between total rights and total extraction, is deducted from that Party's subsequent administrative year's AR. Watermaster will notify a Party when they are in violation of the Judgment and/or overextracts.

During the 2021-2022 AY, Pacific Crest Cemetery had an overextraction of 8.09 af. Furthermore, they pumped beyond their total extraction right, thus are in violation of the Judgment (Table 7).

D. Extractions of Contaminated Groundwater

A Party who is a water rights holder may petition the Administrative Body (WRD) for a Non-Consumptive Water Use Permit (NCWUP) as part of a project to remediate or ameliorate groundwater contamination. If the petition is granted, the Party may extract the groundwater without it counting against its production rights, so long as the conditions of the Judgment are met. A non-Party may extract contaminated groundwater for cleanup purposes by partnering with a Party who obtains the NCWUP and then assigns it to the non-Party. Table 8 lists current NCWUPs issued by WRD and the amounts of groundwater extracted under those permits.

In the 2021-2022 AY there were 159.37 af of non-consumptive water use extractions. Appendix A reports the extractions monthly by well. Negative values listed in Appendix A represent a net reinjection of water produced.

E. Extractions by Non-Parties

In the 2021-2022 AY there were no extractions by Non-Parties reported, not including NCWUPs (Table 9).

F. Extraction Exemptions

The Court approved an amendment to the Judgment during the 2018-2019 AY, which adds Section V.15, which allows for the extraction of non-potable groundwater by agencies with no AR. However, extractions of groundwater are only permitted if all the following criteria are satisfied:

1. Only groundwater containing at least 500 milligrams/liter of chloride, as measured at the influent to any facility used to treat such water, may be extracted;

- 2. Extractions must be done by a public agency with statutory authority to clean contaminated groundwater;
- 3. Extractions of such groundwater must provide a "Regional Benefit" (as defined in Section II.27. of the Judgment) to the Basin as a whole and not just to the extracting Party;
- All extractions pursuant to the new Paragraph V.15 are subject to the payment of WRD's Replenishment Assessment.

In addition, all new projects seeking an extraction exemption must be reviewed (as set forth in Section V.13 of the Judgment) and approved by the Water Rights Panel and WRD in its capacity as the Administrative Body. The Water Rights Panel and WRD must ensure that the project is technically feasible and will not cause material physical harm (as defined in Section II.21 of the Judgment) to the Basin. In addition, all approved extraction exemption projects must provide annual reporting in response to the required criteria.

During the 2021-2022 AY, WRD had a total production of 4,647.61 af under the approved exemption received in 2018 for the Goldsworthy Desalter (Appendix A). In accordance with the terms of the exemption permit, the average chloride level at the influent remained above 500 milligrams/liter. There were no new extraction exemption requests submitted during the 2021-2022 AY.

G. Adjudicated Rights Transfers

Each year, ARs are transferred between Parties through leases (temporary transfers) and change of ownership (permanent transfers) transactions. Table 10 shows transfers of AR through leases, specifically the Parties involved, transaction type (leases with and without flex), amount, and recordation date. During the 2021-2022 AY there were five leases that transferred a total of 3,443.50 af (all leases with flex). Leases with flex transfer both the pumping right and associated carryover rights to the lessee for the term stated within the lease agreement.

In transferring water rights, Parties must specify (1) the type of right (i.e., adjudicated rights, oneyear carryover, or drought carryover), (2) the amount of right to the nearest 0.01 af, and (3) the period of the lease, if applicable. Moreover, all leases must be made on an AY basis and must be executed by the Parties and received by the Administrative Body no later than one month and 15 days following the end of the AY in which the lease is effective.

Permanent transfers of water rights must be documented accordingly. Specifically, when land is sold, in which a water right has been developed, the Administrative Body must receive a copy of the transfer document if the water right is also transferred. Water rights do not automatically pass to the new landowner unless the transfer document specifies the transfer of water rights and the exact amount of the water right that was transferred with the land. Watermaster maintains a template for a Deed of Water Rights – Permanent Transfer transaction on its website to ensure the information provided on the transfer document is sufficient. There was one permanent transfer of AR in the 2021-2022 AY that totaled 0.10 af (Table 11).

For 2021-2022 AY, there were 71 Parties to the Judgment (individuals or entities that have a water right, privilege or obligation to the Judgment), including a new Party Lockheed Martin

Corporation; and 56 rights holders, which is the same amount from the previous year. Since water rights were permanently transferred from one party to another, there was no net change in total water rights holders. Appendix B shows the succession of ARs in the Basin. In addition, current Parties to the Judgment and Water Rights Holders are listed in Appendix C.

H. Exchange Pool

The Judgment authorizes an Exchange Pool to provide additional water rights to Parties without sufficient water. If a Party's estimated water requirement for the following fiscal year exceeds its total available water supply, that Party may purchase additional water from the Exchange Pool. There were no requests for Exchange Pool water during the 2021-2022 AY (Table 12).

I. Extraction Wells

There were 72 wells with reported extraction in 2021-2022 AY, which is two less than the previous AY. The locations of the extraction wells are shown on Figure 1 by three distinct production classifications. Furthermore, according to information provided to Watermaster, there were no extraction wells completed (Table 13) and no extraction wells destroyed in 2021-2022 AY (Table 14).

J. Meter Testing Program

Accurate measurement of groundwater extractions is essential for the successful management of groundwater in the Basin. Therefore, Watermaster requires an operative water meter to be installed at each extraction well. It is the responsibility of each Party to ensure that its meter and test facilities are installed properly and are maintained in good working condition. It is the goal of Watermaster to test the water meter at each active extraction well at least once every two years or when a Party requests a meter calibration. Watermaster tests meters by volumetric or pitot tube comparisons or other methods, as appropriate. Watermaster notifies a Party that they must repair or replace their meter when the meter registers beyond five percent accuracy. If the registration accuracy of the meter deviates by more than five percent, Watermaster may revise the well production amount.

The meter testing program is managed by the Water Rights Panel who has contracted with DWR to complete testing. During the 2021-2022 AY, the DWR visited 16 Parties and performed 30 tests. Tests showed that seven meters did not pass, which means that the meters were more than five percent fast or slow.

This page intentionally left blank

Water Supply

A. Precipitation

Precipitation over the Basin has relatively minimal direct influence on the replenishment of the groundwater in the Basin. This is a result of the low soil permeability that characterizes much of the Basin and large impermeable surfaces (i.e. pavement and buildings). However, during the years of high rainfall, increased runoff from the areas upstream can result in increased replenishment to the Basin and a decreased groundwater demand by water users, which can result in lower rates of groundwater extraction from the Basin.

During the 2021-2022 AY, the following amounts of rainfall were measured at three precipitation stations:

- 10.31 inches at Los Angeles International Airport
- 7.46 inches at Long Beach Airport
- 10.53 inches at Torrance Airport

Figure 3 shows the location of the precipitation stations and other key facilities, and Figure 4 shows the monthly precipitation average measured at the three stations. Based on the total rainfall measured, the mean precipitation in the West Coast Basin was 9.43 inches (Figure 4), which is 85% of the long-term mean of 11.11 inches. The mean precipitation for 2021-2022 AY increased by 4.71 inches compared to the previous AY.

B. Groundwater Recharge

Replenishment of the Basin occurs primarily by injection of imported and recycled water into the West Coast and Dominguez Gap Seawater intrusion barriers located along the coast, and underflow from the Central Basin to the east and Santa Monica Basin to the north. As mentioned above, minimal rainfall over the Basin infiltrates into deeper aquifers of the Basin.

Water spread in the Central Basin percolates into the aquifers and, eventually, some groundwater crosses the Newport-Inglewood Uplift to replenish the groundwater in the West Coast Basin. Although the recharge water is not directly applied to the West Coast Basin, this recharge process returns large quantities of water to the Basin by substantially increasing the natural subsurface flow from the Central Basin to the West Coast Basin. Table 15 shows the source and quantity of water replenished in the Montebello Forebay area of the Central Basin for the 2020-2021 AY and the 2021-2022 AY. Specifically, for the third consecutive year, WRD purchased zero af of imported water for spreading in the Montebello Forebay.

Water injected in the seawater intrusion barrier projects also contributes significantly to the replenishment of the Basin (see Section I, Seawater Intrusion Barrier Projects).

C. In-Lieu Replenishment

During the 1965-1966 water year, WRD, in cooperation with the MWD, began an in-lieu replenishment program, where discounted imported water was offered seasonally due to availability. WRD contracted with producers having access to supplemental imported water that could be used in lieu of extracting groundwater from the Basin to reduce overall pumping impacts. However, due to water shortages and other reasons, MWD discontinued their discounted seasonal imported water in 2011 and as a result, WRD generally suspended its in-lieu replenishment program except under special circumstances. There was no in-lieu recharge in 2021-2022 AY (Table 16).

D. Imported Water

Imported water has been the largest component of supply for the Basin since the mid-1950s. Water is imported from Northern California via the State Water Project and the Colorado River and is made available to water users by MWD through its member agencies: City of Long Beach, West Coast Basin Municipal Water District, City of Torrance, and the City of Los Angeles. Table 17 lists imported water for direct use by source, Party, and quantity. During the 2021-2022 AY, a total of 140,469 af of water was imported, which is a 3,399 af increase from the previous AY.

E. Recycled Water

Table 18 shows that 17,107 af of recycled water was used in the area overlying the Basin during the 2021-2022 AY, not including WRD replenishment water. This amount is 6,351 af or 27% less than was used in the previous AY.

F. Total Water Use

Figure 5 shows the total water use in the Basin during the 2021-2022 AY, including extracted groundwater, imported water and recycled water for direct use.

G. Exported Water

No groundwater was exported from the Basin. California Water Service Company exported purchased imported water from the Basin to portions of its service area in the Palos Verdes Hills.

H. Increased Extraction in the Central Basin for Certain Purveyors Serving Overlying Communities

Per Section IV.K of the Central Basin Third Amended Judgment, "certain purveyors" are Parties to both the Central Basin Third Amended Judgment and West Coast Basin Judgment and serve communities overlying both the Central and West Coast Basins. These purveyors include the City of Los Angeles, Golden State Water Company, and California Water Service Company and are allowed to increase their extraction in the Central Basin beyond their Allowed Pumping Allocation, which is the amount of groundwater each Party may extract annually. However, the increased extraction is counted against their AR in the West Coast Basin. Increased extractions are limited to 5,000 af per AY. In the 2021-2022 AY, the Golden State Water Company transferred 1,190 af of their rights from the West Coast Basin into the Central Basin. The 1,190 af was deducted from their unused West Coast Basin AR. This transfer of rights is reflected in Table 1, under the "Increased Extractions" column.

I. Seawater Intrusion Barrier Projects

The Los Angeles County Department of Public Works operates two barrier projects, the West Coast Basin Barrier, and the Dominguez Gap Barrier, within the Basin. The barriers are designed to prevent seawater intrusion into the freshwater aquifers of the Basin. Table 19 shows the quantities of imported and recycled water injected into the two barrier projects. In the 2021-2022 AY, 19,146 af of water were injected into these two barrier systems, which is a 13% decrease from the previous AY. The location of the two barriers systems is illustrated in Figure 3.

J. Groundwater Levels

Figure 3 shows the location and water level elevations in the key wells located in the Basin. Figure 6 shows the water level elevations at the key wells. More detailed information regarding groundwater levels in the Basin is provided in the WRD's annual Engineering Survey and Report and Regional Groundwater Monitoring Report. These reports are available on WRD's website.

Watermaster Costs and Budget

To fund Watermaster activities, both the Administrative Body and the Water Rights Panel can levy an annual assessment on water rights holders under the terms of the Judgment. The Administrative Body charges a flat fee of twenty dollars (\$20) to each rights holder. In addition, the remaining amount of the Administrative Body budget is charged to rights holders based upon their proportional ownership of total AR. The Water Rights Panel assessment is charged to all water rights holders.

The total Watermaster budget for 2021-2022 was \$108,428, which was less than 2020-2021 AY due to the Water Rights Panel waiving their assessment for the year. The total of \$108,428 consists of the Administrative Body budget, which is unchanged from the previous AY. A summary of the 2021-2022 budget is provided in Table 20.

This page intentionally left blank

Table 1 - Water Rights Accounting (acre-feet)

Party	AR 2021-2022 ¹	Net Carryover ² from 2020-2021	Leases ³ with Flex w	3 w/o Flex	Storage ⁴	Increased Extractions ⁵	Total Rights ⁶	Amount Pumped ⁷	Balance ⁸	Allowable Drought ⁹	Allowable carryover into 2022-2023 ought ⁹ Normal Total	2022-2023 Total
ABC Nursery	24.10	24.10	0	0.00	00.0		48.20	14.40	33.80	0.00	24.10	24.10
Asahi Fancy Koi	2.00	34.20	00.0	0.00	00.00		36.20	0.00	36.20	32.20	2.00	34.20
Automation Industries	0.70	4.10	00.00	0.00	0.00		4.80	0.00	4.80	3.40	0.70	4.10
Cal. Water Service Co.	4,070.00	4,050.00	00.00	00.0	00.00		8,120.00	1,258.26	6,861.74	0.00	4,070.00	4,070.00
Cal. Water Service Co. Dominguez	10,417.45	10,417.45	00.0	00.0	00.0		20,834.90	2,045.99	18,788.91	0.00	10,417.45	10,417.45
Cal. Water Service Co./Hawthorne Lease	00.0	1,882.00	1,882.00	00.0	0.00		3,764.00	79.80	3,684.20	00.00	1,882.00	1,882.00
Carson-Harbor Village Mobile Home Park	7.00	7.00	00.00	00.0	00.0		14.00	0.00	14.00	0.00	7.00	7.00
Carson-Madrona Co.	104.00	104.00	00.00	0.00	00.00		208.00	0.00	208.00	0.00	104.00	104.00
CBS, Inc.	9.50	9.50	00.0	00.0	00.0		19.00	0.00	19.00	00.00	9.50	9.50
Century Builders	4.70	4.70	00.0	0.00	00.00		9.40	0.00	9.40	0.00	4.70	4.70
Chandler Palos Verdes Sand & Gravel Company	4.20	4.20	00.00	0.00	0.00		8.40	0.00	8.40	00.00	4.20	4.20
Chevron USA	4,601.30	4,601.30	00.0	00.0	00.0		9,202.60	0.00	9,202.60	0.00	4,601.30	4,601.30
Coastline Church of Christ	0.70	4.10	00.0	00.0	00.0		4.80	0.00	4.80	3.40	0.70	4.10
Curtis, Owen W	0.36	3.08	00.0	00.0	00.0		3.44	0.00	3.44	2.72	0.36	3.08
Delaney, Golda Estate of	4.10	14.30	00.00	00.0	00.0		18.40	0.00	18.40	10.20	4.10	14.30
Eco Services Operations	521.00	514.59	00.0	00.0	0.00		1,035.59	336.33	699.26	00.00	521.00	521.00
El Segundo, City	953.00	953.00	00.00	00.0	0.00		1,906.00	0.00	1,906.00	00.00	953.00	953.00
Engelsma, Susan Trust	12.10	12.10	00.0	00.0	0.00		24.20	0.00	24.20	00.00	12.10	12.10
Evergreen America Corp.	5.40	5.40	00.00	00.0	00.0		10.80	0.00	10.80	0.00	5.40	5.40
Fujimoto, SR. & St & JK	20.00	32.28	00.00	0.00	0.00		52.28	0.00	52.28	12.28	20.00	32.28
Gillingham, Florence R	2.40	2.40	00.00	0.00	0.00		4.80	0.00	4.80	0.00	2.40	2.40
Golden State Water Co.	7,502.24	2,500.15	00.00	00.0	3,300.00	-1,190.00	12,112.39	4,609.92	7,502.47	3.39	4,199.08	4,202.47
Hawthorne, City	1,882.00	0.00	-1,882.00	00.0	0.00		0.00	0.00	00.00	00.00	0.00	0.00
Hillside Memorial Park	104.10	-6.72	50.00	00.0	00.0		147.38	125.37	22.01	0.00	22.01	22.01
Hollywood Park Land Co.	282.00	0.00	-282.00	00.0	00.0		0.00	0.00	0.00	0.00	0.00	0.00
Honeywell International	22.50	22.50	0.00	00.00	00.0		45.00	0.00	45.00	0.00	22.50	22.50
Honold, Kristin Brandsma	11.80	11.80	00.0	00.0	00.0		23.60	0.00	23.60	0.00	11.80	11.80
Inglewood Park Cemetery	00.00	35.00	0.00	00.0	00.0		35.00	0.00	35.00	35.00	0.00	35.00
Inglewood, City	4,449.89	4,731.89	282.00	00.0	00.0		9,463.78	2,012.60	7,451.18	0.00	4,731.89	4,731.89
Kinder Morgan Liquids Terminals	167.00	167.00	0.00	00.00	0.00		334.00	37.22	296.78	0.00	167.00	167.00
L.A. County Department of Parks & Rec	363.70	16.85	0.00	00.00	0.00		380.55	368.63	11.92	0.00	11.92	11.92
L.A. County Sanitation Districts-JWPCP	102.00	102.00	0.00	00.0	0.00		204.00	0.00	204.00	0.00	102.00	102.00
Leuzinger, Emma L Estate of	1.40	5.90	00.0	00.0	0.00		7.30	0.00	7.30	4.50	1.40	5.90
Lockheed Martin Corporation	0.10	00.0	00.0	00.0	0.00		0.10	0.00	0.10	00.00	0.10	0.10
Lomita, City	1,352.00	1,055.00	-250.00	00.0	0.00		2,157.00	0.03	2,156.97	00.00	1,102.00	1,102.00
Long Beach, City	0.70	0.70	00.00	0.00	0.00		1.40	0.00	1.40	00.00	0.70	0.70
Lopes, Frank	3.70	13.10	00.0	00.0	0.00		16.80	0.00	16.80	9.40	3.70	13.10
Los Angeles, City	1,503.00	1,503.00	00.0	00.0	0.00		3,006.00	0.00	3,006.00	00.00	1,503.00	1,503.00
Loyola Marymount University	48.10	48.10	00.0	0.00	00.0		96.20	0.00	96.20	0.00	48.10	48.10
Manhattan Beach, City	1,131.20	226.24	0.00	00.0	2,262.40		3,619.84	270.59	3,349.25	0.00	226.24	226.24
McDonnell Douglas Corp.	1.70	1.70	00.0	00.0	0.00		3.40	0.00	3.40	00.00	1.70	1.70

	AR	Net Carryover ²	Leases ³	s ³	Ctoroco 4	Increased	Total Biobto 6	Amount	8 000000	Allowable	Allowable carryover into 2022-2023	022-2023
Party	2021-2022 1	from 2020-2021	with Flex	w/o Flex	JUIAGE	Extractions ⁵		Pumped 7	Dalaire	Drought 9	Normal	Total
Montrose Chemical Corp.	1.20	1.20	0.00	00.0	0.00		2.40	0.00	2.40	00'0	1.20	1.20
Mori, Roy H and Kenji	3.60	12.80	0.00	0.00	0.00		16.40	0.00	16.40	9.20	3.60	12.80
Northrop Corp.	38.15	38.15	0.00	0.00	0.00		76.30	0.00	76.30	0.00	38.15	38.15
Nozaki, Sumikichi	7.00	7.00	0.00	0.00	0.00		14.00	0.00	14.00	00.00	7.00	7.00
Ocean Industries	0.00	0.10	0.00	0.00	0.00		0.10	0.00	0.10	0.00	00.00	00.00
Pacific Crest Cemetery Co. ¹¹	39.40	18.24	0.00	0.00	0.00		57.64	65.73	-8.09	00.00	-8.09	-8.09
Palos Verdes Begonia Farm	0.00	7.40	0.00	0.00	0.00		7.40	0.00	7.40	7.40	00.00	7.40
Phillips 66 Co.	6,170.00	6,957.78	0.00	0.00	0.00		13,127.78	6,379.11	6,748.67	787.78	5,960.89	6,748.67
Rehor, Josephine P	2.20	2.20	0.00	0.00	0.00		4.40	0.00	4.40	00.00	2.20	2.20
Rolling Hills Country Club	290.00	176.00	0.00	0.00	0.00		466.00	333.00	133.00	0.00	133.00	133.00
Roman Catholic Archbishop	72.30	196.19	200.00	00.0	0.00		468.49	286.99	181.50	00'0	181.50	181.50
Shell Oil Company	1,019.50	00.0	-1,019.50	0.00	0.00		0.00	0.00	00:0	0.00	0.00	00.00
Southern California Edison Co.	57.10	63.32	0.00	0.00	0.00		120.42	23.27	97.15	6.22	57.10	63.32
Tesoro Refining & Marketing Co., LLC	8,741.00	9,760.50	1,019.50	00.0	0.00		19,521.00	9,521.96	9,999.04	00'0	9,760.50	9,760.50
Torrance Refining & Marketing Co.	2,596.40	2,626.83	0.00	00.0	0.00		5,223.23	986.33	4,236.90	30.43	2,596.40	2,626.83
Torrance, City ¹⁰	5,638.86	0.07	0.00	0.00	11,277.20		16,916.13	1,825.30	15,090.83	0.00	1,127.77	1,127.77
Vukelich, Mike ¹¹	10.00	-31.08	0.00	0.00	0.00		-21.08	0.00	-21.08	00.00	-21.08	-21.08
Watson Land Co.	80.20	80.20	0.00	0.00	0.00		160.40	0.00	160.40	0.00	80.20	80.20
Wiseburn School Dist.	8.20	8.20	0.00	00.0	00.0		16.40	0.00	16.40	0.00	8.20	8.20
TOTAL:	64,468.25	53,043.11	0.00	0.00	16,839.60	-1,190.00	133,160.96	30,580.83	102,580.13	957.52	54,729.69	55,687.21

AR - Adjudicated Rights

² Net Carryover is the sum of all carryover (drought and one-year) from the previous year AY 2020-21 less the amount of carryover conversion for the current AY 2021-22.

See Table 3 for carryover conversion (water put into storage) per party for AY 2021-22.

³ See Table 10 for information concerning leases. Leases with flex include carryover provisions. ⁴ Storage includes carryover conversions for AY 2021-22. See Table 2 for a summary of all Storage Accounting per party.

⁶ Increased Extraction: Section IV(K) of the Central Basin Judgment permits increased extraction rights through use of up to 5,000 af of certain Parties' West Basin Rights in the Central Basin The aforementioned Parties include City of Los Angeles, Golden State Water Company, and California Water Service Company.

⁵ Total Rights = Adjudicated Rights + Net Carryover + Leases + Storage + Increased Extraction.

Amount pumped column does not include storage withdrawals (Table 4), which totaled zero for AY 2021-22.

Balance = Total Rights - Amount Pumped

Drought = drought carryover created in 1991.

⁰Completed carryover conversions into storage. 2020-21 net carryover reduced by carryover conversion into storage for 2021-22: Torrance, City of: 1,127.70 AF

¹¹Negative One-Year Carryover will be deducted from the subsequent year's AR.

Table 2 - Storage Accounting

							20	2021-2022 Storage Activity	age Activity		
	Carryover fr	Carryover from 2020-2021	Trans	ifers	Water E	Water Extracted	Water Sto	Water put into Storage		Balance	
Party	1SA ¹	CSP ²	ISA	CSP	ISA	CSP	ISA	CSP	ISA	CSP	Total
Golden State Water Co.	3,000.90	299.10	-			-	1	I	3,000.90	299.10	3,300.00
Manhattan Beach, City	452.48	1,809.92	ı	ı	ı	1	1	ı	452.48	1,809.92	2,262.40
Torrance, City	2,255.54	7,893.96				I	1	1,127.70	2,255.54	9,021.66	11,277.20
Total	5,708.92	10,002.98	I		·			1,127.70	5,708.92	11,130.68	16,839.60

¹ Individual Storage Account. ² Community Storage Pool.

Table 3 - Water Put Into Storage

Party	Quantity (acre-feet)	ISA ¹	CSP ²	Storage Method ³	Date
Torrance, City of	1,127.70	-	1,127.70	СС	8/1/22
Total	1,127.70				

Table 4 - Water Extracted From Storage

Party	Quantity (acre-feet)	Storage Account	Date
	No stored water was e	xtracted in the 2021-2022 AY.	

Table 5 - Storage Transfers

Party	Quantity (acre-feet)	Storage Account	Date
	No stored water wa	s transferred in the 2021-2022 AY.	

¹ ISA = Individual Storage Account ² CSP = Community Storage Pool

³ CC = Carryover Conversion

Table 6 - Historical Storage Summary

Year	Water	Put Into St Transfers	orage	Water	Extracted Storage	l From	S	torage Balanc	e	Available	Adjudicatec Capacity	l Storage
	ISA ¹	CSP ²	Total	ISA	CSP	Total	ISA	CSP	Total	ISA	CSP	Total
2014-15	1,097.77	0.00	1,097.77	0.00	0.00	0.00	1,097.77	0.00	1,097.77	24,702.23	35,500.00	60,202.23
2015-16	1,157.77	1,917.16	3,074.93	0.00	0.00	0.00	2,255.54	1,917.16	4,172.70	23,544.46	33,582.84	57,127.30
2016-17	3,000.90	1,765.10	4,766.00	0.00	0.00	0.00	5,256.44	3,682.26	8,938.70	20,543.56	31,817.74	52,361.30
2017-18	452.48	2,756.42	3,208.90	0.00	0.00	0.00	5,708.92	6,438.68	12,147.60	20,091.08	29,061.32	49,152.40
2018-19	0.00	1,127.70	1,127.70	0.00	0.00	0.00	5,708.92	7,566.38	13,275.30	20,091.08	27,933.62	48,024.70
2019-20	0.00	1,308.90	1,308.90	0.00	0.00	0.00	5,708.92	8,875.28	14,584.20	20,091.08	26,624.72	46,715.80
2020-21	0.00	1,127.70	1,127.70	0.00	0.00	0.00	5,708.92	10,002.98	15,711.90	20,091.08	25,497.02	45,588.10
2021-22	0.00	1,127.70	1,127.70	0.00	0.00	0.00	5,708.92	11,130.68	16,839.60	20,091.08	24,369.32	44,460.40

Table 7 - Over-extractions

Party	AR	Carryover and/or Stored Water	Max Allowable Extraction ³	Total Rights⁴	Amount Pumped	Overextraction ⁵	Judgment Violation?
Pacific Crest Cemetery	39.40	Yes	47.28	57.64	65.73	-8.09	Yes
Total						-8.09	

¹ ISA = Individual Storage Account

² CSP = Community Storage Pool

³ Max Allowable Extraction: if a Party has carryover or stored water, they are allowed to extract up to 120% of AR +/- leases and not be in violation of the Judgment; if they do not have carryover and/or stored water, they are allowed to over-extract 10% or 2 af of AR +/- leases, whichever is greater.

⁴ Total Rights= AR + carryover + leases + storage

⁵ Overextraction= Total Rights - Amount Pumped

Table 8 - Non-Consumptive Water Use Permits

Party	Issued	Expired	2021-2022 Extraction ¹
Montrose Chemical Corporation (Resolution No. 17-1064)	November 01, 2017	October 31, 2022	0.96
Shell Oil ²	December 28, 2011	Pending Renewal	158.41
Total			159.37

Table 9 - Extractions by Non-Parties

Non-Party	Amount Pumped (acre-feet)
No extractions by Non-Parties in the 2021-202	2 AY.

¹ Total reflects net re-injection of treated water.

² Permit in process of renewal.

Table 10 - Leases (acre-feet)

Party	Transaction Type ¹	Amount	Recordation Date		Party	Net Amount
California Water Service Co./Hawthorne Lease	Lease with flex	1,882.00	02/01/13	FROM	Hawthorne, City of	1,882.00
Hawthorne, City of	Lease with flex	-1,882.00	02/01/13	Q	TO California Water Service Co./Hawthorne Lease	-1,882.00
Hillside Memorial Park	Lease with flex	50.00	07/26/22	FROM	FROM Lomita, City of	50.00
Hollywood Park Land Company, LLC	Lease with flex	-282.00	08/03/21	D	TO Inglewood, City of	-282.00
Inglewood, City of	Lease with flex	282.00	08/03/21	FROM	Hollywood Park Land Company, LLC	282.00
Lomita, City of	Lease with flex	-200.00	07/14/22	D	Roman Catholic Archbishop of Los Angeles	
Lomita, City of	Lease with flex	-50.00	07/26/22	TO	Hillside Memorial Park	-250.00
Roman Catholic Archbishop of Los Angeles	Lease with flex	200.00	07/14/22	FROM	FROM Lomita, City of	200.00
Shell Oil Company	Lease with flex	-1,019.50	10/17/17	TO	Tesoro Refining & Marketing Company, LLC	-1,019.50
Tesoro Refining & Marketing Company, LLC	Lease with flex	1,019.50	10/17/17	FROM	Shell Oil Company	1,019.50
Total Leased Volume (a.f.)		3,443.50				

¹ Leases with flexibility or "flex" transfers both the pumping right and associated carryover rights to the lessee, meaning if the party who leases in the rights "with flex" is allowed to carryover into the next AY any unused rights from the lease under the terms of the Judgment.

Table 11 - Permanent Transfers (acre-feet)

Party	Transaction Type	Amount	Recordation Date	Party	Net Amount
Ocean Industries, Inc	Sale	-0.10	7/1/2022	Lockheed Martin Corporation	-0.10
Lockheed Martin Corporation	Sale	0.10	7/1/2022	Ocean Industries, Inc	0.10
Total Change of Ownership		0.10			

Table 12 - Exchange Pool

Party	AR	Required Offer	Actual Offer	Amount Sold	Payment Due Exchanger
No requ	lests for the Exc	hange Pool Program i	n the 2021-2022	2 AY.	

Table 13 - Extraction Wells Completed

Party	Recordation No.	State Well No.	Owner Designation
No ex	traction wells reported complet	red in the 2021-2022 AY.	

Table 14 - Extraction Wells Destroyed

Party	Recordation No.	State Well No.	Owner Designation
No e	xtraction wells reported destro	yed in the 2021-2022 AY.	

Table 15 - Replenishment Operations

Water spread in the Montebello Forebay area of the Central Basin provides subsurface recharge to the West Coast Basin.

Source of Water	Quantity (acre-feet)
Source of water	2020-2021	2021- 2022
Local Runoff	24,399	23,816
Recycled Water:		
Whittier Narrows Water Reclamation Plant	7,687	7,471
San Jose Water Reclamation Plant	34,653	43,746
Pomona Water Reclamation Plant	2,240	3,397
Advanced Treated Water:		
Albert Robles Center Advanced Water Treatment Plant	10,852	11,616
MWD untreated Tier 1 water purchased by WRD	0	0
Make-up water from Upper San Gabriel Basin	0	0
Total	79,831	90,046

Table 16 - WRD In-Lieu Recharge

Party	In-Lieu Amount (acre-feet)

No in-lieu recharge in the 2021-2022 AY.

Table 17 - Imported Water Use

Source of Water	Darty/Entity	Quantity (acre-feet)
Source of Water	Party/Entity	2020-2021	2021-2022
Colorado River and State Water Project	Long Beach, City of	19,660 ¹	22,762 ¹
Colorado River and State Water Project	West Basin Municipal Water District:		
	California American Water Company	1,004	844
	California Water Service Company ²	10,056	9,330
	California Water Service Company (Dominguez)	22,037	21,797
	California Water Service Company (Hawthorne Lease)	3,172	3,631
	El Segundo, City of	5,535	7,938
	Golden State Water Company	16,628	16,375
	Inglewood, City of	6,195	6,495
	Lomita, City of	2,093	1,986
	Manhattan Beach, City of	4,858	4,443
	West Basin MWD Subtotal	71,578	72,839
Colorado River and State Water Project	Torrance, City of	14,341	13,993
Owens River-Mono Basin, Colorado River, and State Water Project	Los Angeles, City of	29,471	28,835
Central Basin Groundwater	California-American Water Company	2,020	2,040
Total Imported Water		137,070	140,469

¹ The values of imported water from the City of Long Beach are the same in the Central Basin.

² Excludes acre-feet of imported water that was exported to Palos Verdes.

Table 18 - Recycled Water Use	е
-------------------------------	---

		Quantity (acre-feet) ¹	
Source of Water	Party/Entity	2020-2021	2021- 2022
West Basin Municipal Water District:	California Water Service Company	224	227
	California Water Service Company (Hawthorne Lease)	101	111
	California Water Service Company (Dominguez)	5,182	4,170
	El Segundo, City of	9,417	9,574
	Golden State Water Company	495	423
	Inglewood, City of	899	743
	Los Angeles, City of	1,416	1,246
	Manhattan Beach, City of	276	275
	Torrance, City of	5,447	338
Total Recycled Water		23,458	17,107

Table 19 - Seawater Intrusion Barrier Project Operations

Provisional data provided by the Los Angeles County Department of Public Works.

Source of Water	Quantity (acre-feet)		
	2020-2021	2021- 2022	
West Coast Basin Barrier			
Imported Water Injection	1,556	9,212	
Recycled Water Injection	10,995	1,665	
Dominguez Gap Barrier			
Imported Water Injection	5,049	3,450	
Recycled Water Injection	4,510	4,819	
Total	22,110	19,146	

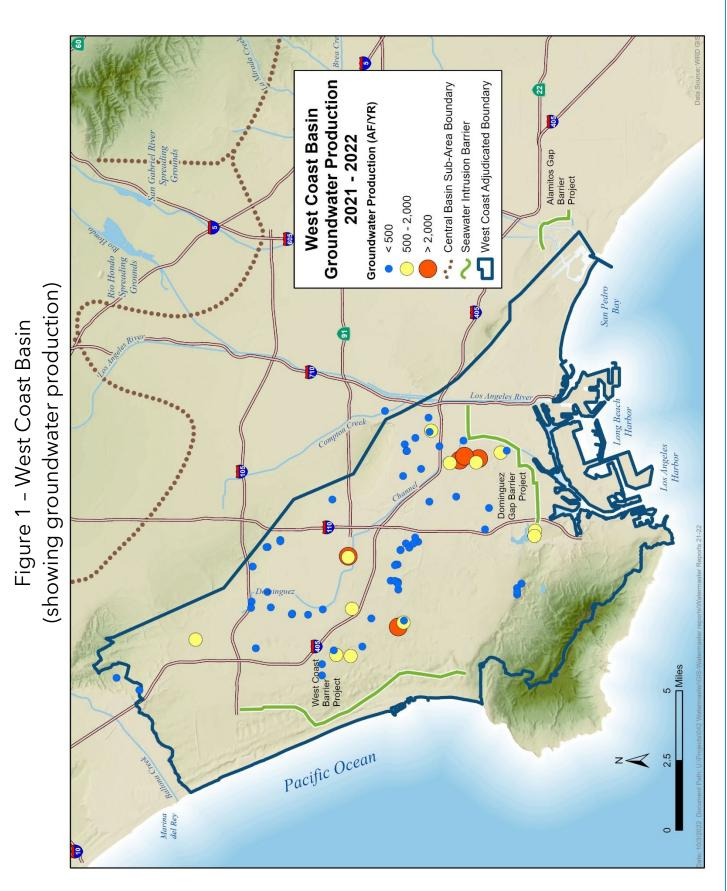
¹ Excludes recycled water used for groundwater recharge.

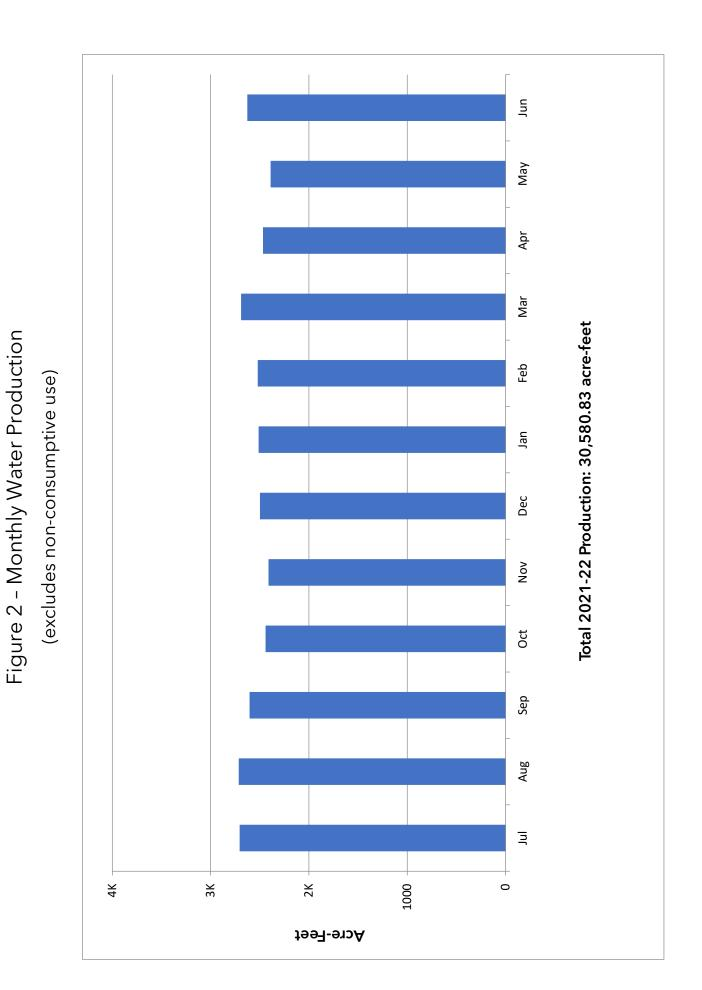
Table 20 - Apportionment of Budget Among Rights Holders

Party	AR (acre-feet)	Water Rights Panel	Administrative Body	Total Amount Billec
A B C Nursery Inc.	24.10	\$0.00	\$60.11	\$60.11
Honeywell International Inc.	22.50	\$0.00	\$57.45	\$57.45
Asahi Fancy Koi Inc.	2.00	\$0.00	\$23.33	\$23.33
Automation Industries Inc.	0.70	\$0.00	\$21.17	\$21.17
CBS Inc.	9.50	\$0.00	\$35.81	\$35.81
California Water Service Company - Hermosa / Redondo	4,070.00	\$0.00	\$6,794.55	\$6,794.55
California Water Service Company - Dominquez	10,417.45	\$0.00	\$17,359.94	\$17,359.94
Carson Harbor Village Mobile Home Park	7.00	\$0.00	\$31.65	\$31.65
Carson-Madrona Company #3 Del Amo	104.00	\$0.00	\$193.11	\$193.11
Century Builders	4.70	\$0.00	\$27.82	\$27.82
Chandler Palos Verdes Sand & Gravel Company	4.20	\$0.00	\$26.99	\$26.99
Chevron U.S.A. Inc.	4,601.30	\$0.00	\$7,678.91	\$7,678.91
Coastline Church of Christ	0.70	\$0.00	\$21.17	\$21.17
Phillips 66 Company	6,170.00	\$0.00	\$10,290.02	\$10,290.02
Curtis, Owen	0.36	\$0.00	\$20.60	\$20.60
Estate of Golda Delaney	4.10	\$0.00	\$26.82	\$26.82
El Segundo, City of	953.00	\$0.00	\$1,606.28	\$1,606.28
Susan Engelsma Trust	12.10	\$0.00	\$40.14	\$40.14
Evergreen America Corporation	5.40	\$0.00	\$28.99	\$28.99
Fujimoto, S R & S T & J K	20.00	\$0.00	\$53.29	\$53.29
Gillingham, Florence R, et al	2.40	\$0.00	\$23.99	\$23.99
Golden State Water Company	7,502.24	\$0.00	\$12,507.55	\$12,507.55
Hawthorne, City of (California Water Service Co.)	1,882.00	\$0.00	\$3,152.61	\$3,152.61
Hillside Memorial Park	104.10	\$0.00	\$193.28	\$193.28
Hollywood Park Land Company, LLC	282.00	\$0.00	\$489.39	\$489.39
Honold, Kristin Brandsma	11.80	\$0.00	\$39.64	\$39.64
Inglewood, City of	4,449.89	\$0.00	\$7,426.88	\$7,426.88
Kinder Morgan Liquids Terminals, LLC	167.00	\$0.00	\$297.97	\$297.97
Estate of Emma L. Leuzinger	1.40	\$0.00	\$22.33	\$22.33
Long Beach, City of	0.70	\$0.00	\$21.17	\$21.17
Frank Lopes	3.70	\$0.00	\$26.16	\$26.16
Los Angeles Department of Water and Power, City of	1,503.00	\$0.00	\$2,521.76	\$2,521.76
Los Angeles County Recreation Facilities	363.70	\$0.00	\$625.38	\$625.38
Los Angeles County Sanitation District No. 2	102.00	\$0.00	\$189.78	\$189.78
Lomita Water System, City of	1,352.00	\$0.00	\$2,270.42	\$2,270.42
Loyola Marymount University	48.10	\$0.00	\$100.06	\$100.06
Manhattan Beach, City of	1,131.20	\$0.00	\$1,902.89	\$1,902.89
McDonnell Douglas Corporation	1.70	\$0.00	\$22.83	\$22.83
Torrance Refining Company	2,596.40	\$0.00	\$4,341.73	\$4,341.73
Montrose Chemical Corporation of California	1.20	\$0.00	\$22.00	\$22.00
Roy H. and Kenji Mori	3.60	\$0.00	\$25.99	\$25.99
Northrop Corporation	38.15	\$0.00	\$83.50	\$83.50
Nozaki, Sumikichi	7.00	\$0.00	\$31.65	\$31.65
Pacific Crest Cemetery Company	39.40	\$0.00	\$85.58	\$85.58
Josephine P. Rehor	2.20	\$0.00	\$23.66	\$23.66
Eco Services Operations LLC	521.00	\$0.00	\$887.21	\$887.21

West Coast Basin Watermaster

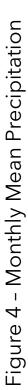
Party	AR (acre-feet)	Water Rights Panel	Administrative Body	Total Amount Billed
Rolling Hills Country Club	290.00	\$0.00	\$502.71	\$502.71
Roman Catholic Archbishop of Los Angeles	72.30	\$0.00	\$140.34	\$140.34
Shell Oil Company	1,019.50	\$0.00	\$1,716.97	\$1,716.97
Southern California Edison Company	57.10	\$0.00	\$115.05	\$115.05
Tesoro Refining & Marketing Company LLC	8,741.00	\$0.00	\$14,569.48	\$14,569.48
Torrance, City of	5,638.86	\$0.00	\$9,405.93	\$9,405.93
Vukelich, Mike, Jr.	10.00	\$0.00	\$36.65	\$36.65
Watson Land Company	80.20	\$0.00	\$153.49	\$153.49
Ocean Industries, Inc.	0.10	\$0.00	\$20.17	\$20.17
Wiseburn School District	8.20	\$0.00	\$33.65	\$33.65
Total	64,468.25	\$0.00	\$108,428.00	\$108,428.00

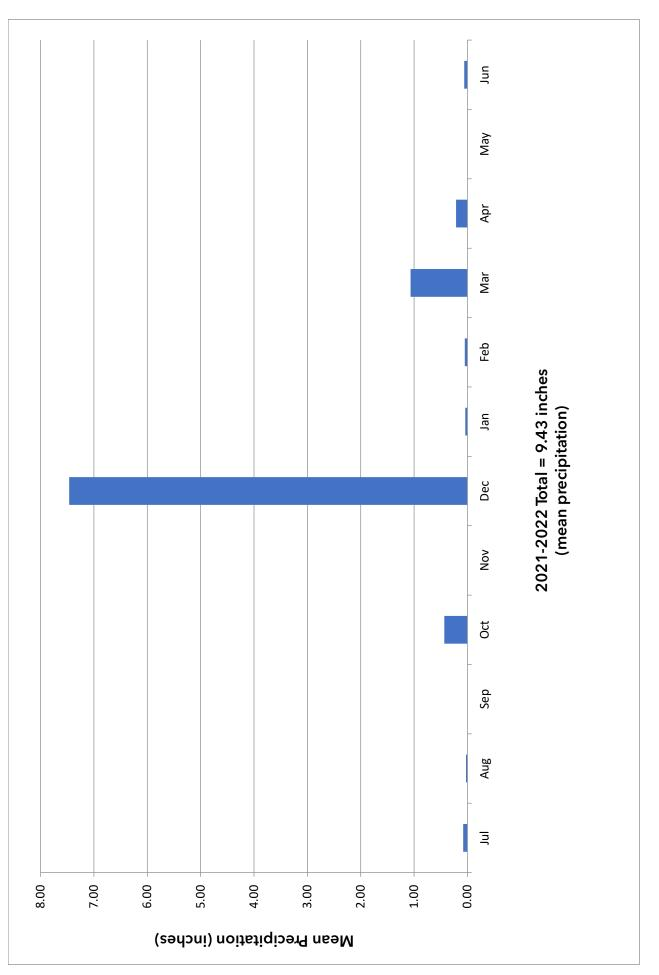




Figures -2021- 2022











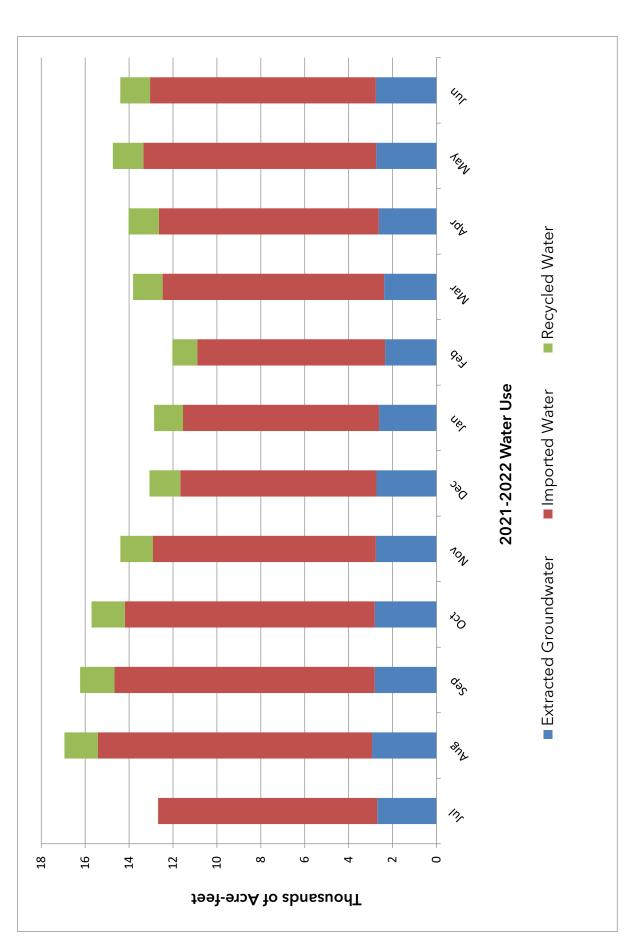
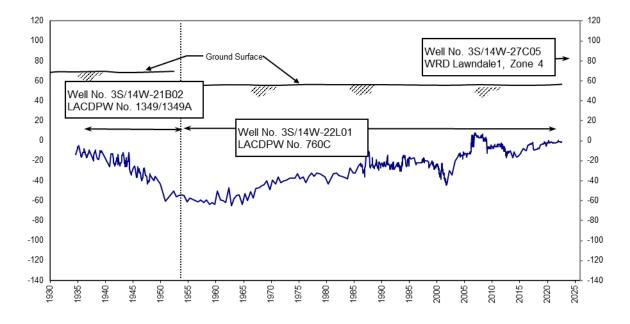
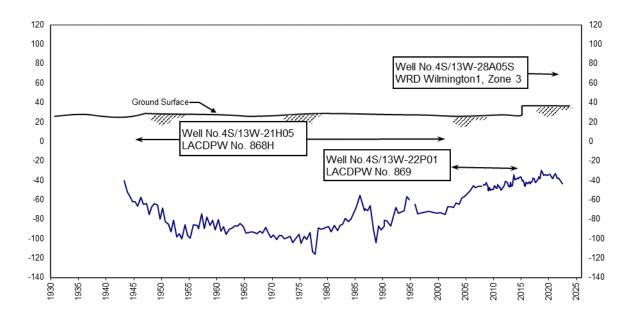


Figure 6 - Water Level Hydrographs

Lawndale1 Key Well



Wilmington1 Key Well



See Figure 3 for well locations. X-Axis: Year Y-Axis: Groundwater Elevation (feet mean sea level)

Appendix A

Groundwater Extractions

July 2021- June 2022

Appendix A - Groundwater Extractions (acre-feet)

7002 - ABC Nursery, Inc.	JUL	AUG	SEPT	OCT	NOV	DEC	JAN	FEB	MAR	APR	МАҮ	NUL	TOTAL
SWN/Owner No.	1.20	1.20	1.20	1.20	1.20	1.20	1.20	1.20	1.20	1.20	1.20	1.20	14.40
3S/13W-29F11S/1	1.20	1.20	1.20	1.20	1.20	1.20	1.20	1.20	1.20	1.20	1.20	1.20	14.40
2063 Colifornia Wotton Conding Co /Haudtherme Lance	=	5114	СЕВТ	Ľ	NON				d v M	DOA	V V V	N	TOTAL
	11 00						090			V 4 V	00 1 1	1 E OE	10 00
3S/14W-09M01S/13	14.02	0.00	0.00	0.00	0.59	0.00	0.60	0.00	0.00	4.64	44.90	15.05	79.80
7050 - California Water Service Company	JUL	AUG	SEPT	OCT	NON	DEC	NAL	FEB	MAR	APR	МАҮ	NUL	TOTAL
SWN/Owner No.	182.05	174.18	166.89	114.63	82.80	85.08	105.41	76.74	48.22	86.34	65.82	70.10	1,258.26
003S014W29H001S/30-01	0.00	0.00	0.00	0.00	0.00	0.00	0.18	0.40	0.09	0.00	0.00	0.23	0.90
003S014W29J001S/22-01	87.62	85.62	82.70	76.73	82.80	84.76	50.88	0.58	0.79	1.02	18.69	17.50	589.69
003S014W32A002S/08-02	94.43	88.56	84.19	37.90	0.00	0.32	54.35	75.76	47.34	85.32	47.13	52.37	667.67
7053 - California Water Service Company (Dominguez)	JUL	AUG	SEPT	OCT	VOV	DEC	JAN	FEB	MAR	APR	МАҮ	NUL	TOTAL
SWN/Owner No.	155.83	153.26	138.70	196.40	178.48	188.15	133.92	113.61	323.59	101.51	107.90	254.64	2,045.99
004S013W11P002S/294-01	00.0	0.00	0.00	0.00	0.00	0.00	0.00	0.00	195.07	00.0	0.00	0.00	195.07
004S013W15A011S/215-01	76.19	79.72	74.50	79.90	77.13	74.51	78.70	62.66	78.30	75.48	69.88	63.43	890.40
004S013W15A014S/298-01	00.0	0.00	0.00	0.00	0.00	0.00	0.00	0.00	2.14	0.00	26.63	180.51	209.28
004S013W15F001S/277-01	00.0	0.00	0.00	0.00	60.37	57.39	55.05	50.95	48.08	26.03	11.39	10.70	319.96
004S013W20C001S/279-01	79.64	73.51	64.20	116.50	40.98	56.25	0.17	0.00	0.00	0.00	0.00	0.00	431.25
004S013W29E006S/275-01	00.0	0.03	0.00	0.00	0.00	0.00	0.00	0.00	0.00	0.00	0.00	0.00	0.03
7623 - Eco Services Operations, LLC	JUL	AUG	SEPT	OCT	NOV	DEC	JAN	FEB	MAR	APR	МАҮ	NUL	TOTAL
SWN/Owner No.	30.83	31.10	31.02	29.76	31.73	46.60	20.43	25.44	29.57	16.28	17.20	26.37	336.33
004S013W10C004S/2	30.83	31.10	31.02	29.76	31.73	46.60	20.43	25.44	29.57	16.28	17.20	26.37	336.33

7226 - Golden State Water Company	JUL	AUG	SEPT	ост	NOV	DEC	NAL	FEB	MAR	APR	МАҮ	NUL	TOTAL
SWN/Owner No.	420.75	414.79	384.42	386.38	386.51	394.26	477.97	467.91	309.28	288.80	272.35	406.50	4,609.92
003S014W13B003S/BA004	0.00	0.00	0.00	0.00	0.00	0.00	00.0	3.77	0.00	0.05	0.00	0.03	3.85
003S014W13B004S/BA005	0.09	0.09	0.00	0.00	0.00	0.00	00.0	0.00	90.0	0.04	0.00	1.81	2.09
003S014W13J009S/S0005	0.18	0.11	0.19	0.43	0.29	0.24	00.0	0.00	00.0	0.00	0.00	0.00	1.44
003S014W13J010S/S0006	0.65	0.07	0.24	0.65	0.45	0.45	0.98	0.00	1.38	0.92	0.38	0.32	6.49
003S014W14D002S/129-02	0.35	2.43	2.25	1.48	0.70	0.15	86.80	130.19	53.88	11.20	1.96	130.17	421.56
003S014W15B003S/Goldmedal	0.00	0.21	00.0	0.07	00.0	0.23	0.05	4.93	0.61	0.10	0.07	0.26	6.53
003S014W15P001S/Doty1	0.47	6.81	0.00	0.14	00.0	0.12	0.40	4.17	0.72	0.03	0.11	0.31	13.28
003S014W15P002S/Doty2	0.00	1.70	00.0	0.31	00.0	0.14	0.62	6.22	5.45	0.21	0.14	0.39	15.18
003S014W22L001S/CD001	0.21	0.16	0.12	0.08	0.14	0.10	0.27	0.08	0.12	0.09	0.04	0.10	1.51
003S014W25P004S/DA001	96.72	96.13	92.43	95.30	90.62	90.86	86.58	28.67	0.00	0.00	0.00	0.04	677.35
003S014W25P006S/DA002	322.08	307.08	289.19	287.92	294.31	301.97	302.27	289.88	247.06	276.16	269.65	273.07	3,460.64
7270 - Hillside Memorial Park	JUL	AUG	SEPT	ост	NOV	DEC	JAN	FEB	MAR	APR	МАҮ	NUL	TOTAL
SWN/Owner No.	15.01	16.60	12.44	7.08	3.21	1.02	3.45	7.92	9.49	13.43	17.01	18.71	125.37
002S014W19K004S/3	15.01	16.60	12.44	7.08	3.21	1.02	3.45	7.92	9.49	13.43	17.01	18.71	125.37
7310 - Inglewood, City of	JUL	AUG	SEPT	OCT	NOV	DEC	JAN	FEB	MAR	APR	MAY	NUL	TOTAL
SWN/Owner No.	176.10	219.59	192.49	172.34	171.97	163.43	159.35	144.40	158.95	151.41	155.32	147.25	2,012.60
002S014W33F001S/Well	167.72	165.18	162.33	166.41	158.54	163.43	159.35	144.40	158.95	151.41	155.32	147.25	1,900.29
003S014W10G004S/2	8.38	54.41	30.16	5.93	13.43	0.00	00.0	0.00	0.00	0.00	0.00	0.00	112.31
7364 - Kinder Morgan Liquids Terminals LLC	JUL	AUG	SEPT	OCT	NON	DEC	JAN	FEB	MAR	APR	МАҮ	NUL	TOTAL
SWN/Owner No.	3.77	1.29	3.17	1.78	3.48	2.75	4.15	2.91	3.26	3.47	4.68	2.51	37.22
No state well number	3.77	1.29	3.17	1.78	3.48	2.75	4.15	2.91	3.26	3.47	4.68	2.51	37.22

7450 - Lomita, City of	JUL	AUG	SEPT	ост	NON	DEC	JAN	FEB	MAR	APR	МАҮ	NNr	TOTAL
SWN/Owner No.	0.00	0.03	0.00	0.00	00.0	0.00	0.00	0.00	0.00	0.00	0.00	0.00	0.03
004S014W35E007S/5	0.00	0.03	0.00	0.00	00.0	0.00	00.0	0.00	00.0	0.00	0.00	0.00	0.03
7435 - Los Angeles County Department of Parks & Recreation	JUL	AUG	SEPT	OCT	NOV	DEC	JAN	FEB	MAR	APR	МАҮ	NNr	TOTAL
SWN/Owner No.	40.88	43.45	39.93	26.18	24.03	4.32	5.24	17.74	34.60	34.22	58.29	39.75	368.63
003S014W27C001S/00761	40.88	43.45	39.93	26.18	24.03	4.32	5.24	17.74	34.60	34.22	58.29	39.75	368.63
7490 - Manhattan Beach, City of	JUL	AUG	SEPT	OCT	NOV	DEC	NAL	FEB	MAR	APR	МАҮ	NNr	TOTAL
SWN/Owner No.	12.22	19.08	17.12	14.94	13.13	2.99	11.70	20.74	51.09	36.99	35.26	35.33	270.59
003S014W29C003S/15	12.22	19.08	17.12	14.94	12.38	2.58	11.21	15.91	00.0	00.0	0.00	0.00	105.44
003S014W29D005S/11A	0.00	0.00	0.00	0.00	0.75	0.41	0.49	4.83	51.09	36.99	35.26	35.33	165.15
7514 - Montrose Chemical Corporation of California	JUL	AUG	SEPT	OCT	NOV	DEC	NAL	FEB	MAR	APR	МАҮ	NUL	TOTAL
SWN/Owner No.	0.02	0.00	0.11	0.08	0.22	-0.08	-0.24	0.30	0.20	0.00	0.32	0.03	0.96
004S014W12B006S/G-EW-1	2.33	11.06	9.05	7.32	7.00	11.26	0.19	6.71	17.8	4.94	19.71	10.29	107.66
004S014W12A003S/G-IW-5	-1.69	-8.2	-4.36	-5.32	-4.81	0.00	0.00	0.00	00.00	00.0	0.00	0.00	-24.38
004S014W01P003S/BF-EW-5	0.00	0.00	0.00	0.00	0.00	0.00	0.00	0.00	00.00	0.10	0.00	0.00	0.10
004S014W12B005S/BF-EW-1	0.16	1.52	1.24	1.00	0.96	1.54	0.03	0.92	2.44	0.68	2.69	1.41	14.59
004S014W12J003S/G-EW-2	0.45	2.15	1.73	1.42	1.36	2.19	0.04	1.30	3.46	0.96	4.17	2.49	21.72
004S014W01P002S/UBAEW1	0.07	0.32	0.26	0.21	0.20	0.32	0.01	0.19	0.51	0.14	0.56	0.29	3.08
004S014W01N004S/G-IW-7	0.00	-3.94	-5.54	-0.85	-0.01	-7.82	-0.28	-5.08	-15.82	-4.49	-16.10	-8.83	-68.76
004S014W01N002S/G-IW-1	-2.11	-8.25	-6.32	-7.73	-4.56	-11.06	-0.06	-6.12	-15.86	-3.69	-19.31	-10.74	-95.81
004S014W12G001S/BF-EW-3	0.36	1.71	1.38	1.13	1.08	1.74	0.03	1.04	2.75	1.04	7.15	4.51	23.92
004S014W12L001S/G-EW-3	0.27	1.26	1.02	0.84	0.80	1.29	0.02	0.77	2.03	0.56	3.01	2.30	14.17
004S014W12B002S/UBAEW3	0.12	0.57	0.47	0.38	0.36	0.58	0.01	0.35	0.91	0.14	1.01	0.53	5.43
004S014W01N003S/G-IW-3	-2.27	-9.26	-7.74	-5.46	-9.16	-11.37	-0.42	-6.47	-15.84	-4.62	-19.43	-10.82	-102.86

7514 - Montrose Chemical Corp of California (NCWUP)	JUL	AUG	SEPT	OCT	NOV	DEC	JAN	FEB	MAR	APR	MAY	NUL	TOTAL
SWN/Owner No.	0.02	0.00	0.11	0.08	0.22	-0.08	-0.24	0.30	0.20	0.00	0.32	0.03	0.96
004S014W12J002S/BF-EW-4	1.00	4.74	3.82	2.96	3.00	4.82	0.08	2.88	7.63	2.97	16.86	8.60	59.36
No state well number/G-EW-4	1.33	6.32	5.10	4.18	4.00	6.43	0.11	3.81	10.19	1.27	0.00	0.00	42.74
7580 - Pacific Crest Cemetery Company	JUL	AUG	SEPT	OCT	NOV	DEC	JAN	FEB	MAR	APR	МАҮ	NUL	TOTAL
SWN/Owner No.	6.38	11.94	4.36	5.57	3.93	1.83	2.76	5.08	4.62	4.89	7.23	7.14	65.73
003S014W33E001S/7Z	6.38	11.94	4.36	5.57	3.93	1.83	2.76	5.08	4.62	4.89	7.23	7.14	65.73
7093 - Phillips 66 Company	JUL	AUG	SEPT	OCT	NOV	DEC	JAN	FEB	MAR	APR	МАҮ	NUL	TOTAL
SWN/Owner No.	554.05	549.53	513.67	494.80	513.76	524.48	534.57	506.67	572.69	593.36	529.20	492.33	6,379.11
004S013W/21J003S/5	0.00	0.00	7.01	25.96	0.00	107.88	154.18	127.52	130.89	100.10	87.04	63.92	804.50
0045013W21R011S/CBP Well	312.74	325.53	296.69	266.62	336.34	249.64	217.67	216.67	255.16	293.99	242.80	242.50	3,256.35
004S013W31N004S/LA006	58.36	58.00	55.67	56.69	53.67	54.02	44.71	60.24	66.07	62.92	64.03	60.90	695.28
0045013W31P003S/7	182.95	166.00	154.30	145.53	123.75	112.94	118.01	102.24	120.57	136.35	135.33	125.01	1,622.98
7655 - Rolling Hills Country Club	JUL	AUG	SEPT	ост	NOV	DEC	JAN	FEB	MAR	APR	МАҮ	NUL	TOTAL
SWN/Owner No.	45.00	33.00	25.00	16.00	8.00	3.00	2.00	20.00	24.00	32.00	48.00	77.00	333.00
004S014W34H002S/Lake Well 2	2.00	00.00	00.0	0.00	00.0	0.00	00.0	0.00	0.00	0.00	36.00	77.00	115.00
004S014W35F002S/PLANT	43.00	33.00	25.00	16.00	8.00	3.00	2.00	20.00	24.00	32.00	12.00	0.00	218.00
7659 - Roman Catholic Archbishop of Los Angeles	JUL	AUG	SEPT	ост	NOV	DEC	JAN	FEB	MAR	APR	МАҮ	NNr	TOTAL
SWN/Owner No.	0.00	18.91	39.64	27.58	32.37	12.06	15.25	20.95	33.00	32.50	39.95	14.78	286.99
002S014W18J001S/AA	0.00	18.91	39.64	27.58	32.37	12.06	15.25	20.95	33.00	32.50	39.95	14.78	286.99

7701 - Shell Oil Co (NCWUP)	JUL	AUG	SEPT	OCT	NOV	DEC	NAL	FEB	MAR	APR	MAY	NUL	TOTAL
SWN/Owner No.	17.77	16.15	17.24	18.45	16.59	11.47	5.23	9.31	11.06	11.49	12.36	11.29	158.41
004S013W09D001S/DR-7	0.01	0.04	0.03	0.01	0.00	0.00	0.00	0.00	0.00	0.00	0.00	0.00	0.09
004S013W10E007S/DD-3	8.14	8.95	8.44	8.99	7.69	3.17	1.86	3.67	4.12	4.25	5.79	6.17	71.24
004S013W10K002S/DOM-GSP-R2M	9.62	7.16	8.77	9.45	8.90	8.30	3.37	5.64	6.94	7.24	6.57	5.12	87.08
7720 - Southern California Edison Co.	JUL	AUG	SEPT	ост	NOV	DEC	JAN	FEB	MAR	APR	МАҮ	NUL	TOTAL
SWN/Owner No.	2.00	3.00	2.00	2.00	1.00	0.93	0.75	2.45	1.98	2.25	1.54	3.37	23.27
003S014W34N004S/SCECO	2.00	3.00	2.00	2.00	1.00	0.93	0.75	2.45	1.98	2.25	1.54	3.37	23.27
7807 - Tesoro Refining & Marketing Co., LLC	JUL	AUG	SEPT	ост	NOV	DEC	NAL	FEB	MAR	APR	МАҮ	NUL	TOTAL
SWN/Owner No.	807.38	828.29	794.19	694.21	696.33	889.74	790.56	847.58	804.09	811.74	772.71	785.14	9,521.96
004S013W16J006S/WW-14	99.84	99.47	94.28	79.75	66.69	56.52	66.75	71.17	67.09	57.84	60.41	55.41	875.22
004S013W16R003S/Well 17	312.50	329.34	308.67	283.40	298.73	306.04	319.65	324.29	334.65	332.01	262.40	337.45	3,749.13
004S013W21H008S/Well 16	271.74	320.57	308.67	257.67	251.52	228.41	246.33	254.18	255.74	247.41	255.62	258.95	3,156.81
004S013W22F007S/SRP12	16.24	15.44	16.55	18.00	17.67	17.16	16.40	14.64	13.11	14.11	14.28	13.35	186.95
004S013W27M006S/15	37.49	0.00	0.00	0.00	0.00	202.71	110.27	178.89	126.01	157.36	171.51	113.81	1,098.05
004S013W27N006S/SHE12	59.60	53.86	54.40	45.99	54.36	68.26	24.11	0.00	0.00	0.00	0.00	0.00	360.58
009S099W99P099S/REMED	9.97	9.61	11.62	9.40	7.36	10.64	7.05	4.41	7.49	3.01	8.49	6.17	95.22
7510 - Torrance Refining & Marketing Company	JUL	AUG	SEPT	ост	NOV	DEC	NAL	FEB	MAR	APR	МАҮ	NUL	TOTAL
SWN/Owner No.	81.55	67.17	84.44	81.85	85.63	84.42	70.53	92.90	105.91	95.84	61.89	74.20	986.33
004S014W02F001S/EW-5	26.16	25.68	26.82	28.86	26.97	27.22	24.77	23.15	28.27	31.65	35.21	34.13	338.89
004S014W02L002S/EW-3	12.15	0.85	12.32	4.89	12.90	12.83	0.36	12.21	13.99	16.50	6.02	16.37	121.39
004S014W02L003S/EW-4	0.00	0.00	0.00	0.00	0.00	0.00	6.23	13.48	14.44	16.75	6.47	0.01	57.38
004S014W02M004S/EW-1	21.90	29.05	29.71	31.09	29.52	28.68	28.12	26.86	28.67	6.02	0.00	2.45	262.07
004S014W02P001S/EW-02R	21.34	11.59	15.59	17.01	16.24	15.69	11.05	17.20	20.54	24.92	14.19	21.24	206.60

7850 - Torrance, City of	JUL	AUG	SEPT	ост	NOV	DEC	JAN	FEB	MAR	APR	МАҮ	NUL	TOTAL
SWN/Owner No.	156.17 127.15	127.15	153.49	168.41	172.84	92.28	172.55	146.97	174.41	156.18	156.18 149.81 155.04	155.04	1,825.30
003S014W34C003S/9	156.17	156.17 127.15 153.49	153.49	168.41	172.84	92.28	172.55	146.97	174.41	156.18	156.18 149.81 155.04	155.04	1,825.30
7917- Water Replenishment District	JUL	AUG	SEPT	ост	NOV	DEC	JAN	FEB	MAR	APR	МАҮ	NNr	TOTAL
SWN/Owner No.	312.68	412.66	428.71	416.93	377.12	377.12 331.87	275.84	237.00	549.15	440.60	440.60 438.53	426.52	4,647.61
004S014W04R001S/Delthorne Park	223.72	279.97	272.31	286.73	238.70	231.17	220.80	139.98	248.46	270.10	274.07	277.77	2,963.78
004S014W04R002S/City Yard	88.96	132.69 156.40	156.40	130.20	138.42	100.70	55.04	97.02	300.69	170.50	164.46	148.75	1,683.83

Appendix B

Successions of Adjudicated Rights

as of

June 2022

Appendix B - Succession of Adjudicated Rights June 2022 (acre-feet)

		00.10 20
ABC NURSERY, INC	1.00	
SUCCESSOR TO JENKINS, HARRY C SUCCESSOR TO TITLE, SIDNEY R AND	1.80 13.60	
CHARLOTTE W		
SUCCESSOR TO VERBURG, WILLIAM AND CLARA B	6.70	
SUCCESSOR IN PART TO UNITED CALIFORNIA	2.00	
BANK		
TOTAL	1.00	24.10
ABELL, FRANK SOLD TO CITY OF INGLEWOOD	1.80 -1.80	
TOTAL	1100	0.00
ALCAST FOUNDRY, ET AL	7.20	
SOLD TO CITY OF TORRANCE TOTAL	-7.20	0.00
ALLIED CHEMICAL CORP		0.00
(SEE INDUSTRIAL CHEMICAL DIVISION, ALLIED CHEMICAL		
CORP)		
ALLIED CORP (FORMERLY: ALLIED CHEMICAL CORP)		
(NOW KNOWN AS ALLIED-SIGNAL, INC		
[EL SEGUNDO OFFICE])		
ALLIED-SIGNAL, INC (TORRANCE OFFICE) SUCCESSOR TO GARRETT CORP, THE	22.50	
(MERGED WITH HONEYWELL INTERNATIONAL,	22.50	
INC AND NAME CHANGED TO		
HONEYWELL INTERNATIONAL, INC)	-22.50	
TOTAL ALLIED-SIGNAL, INC (EL SEGUNDO OFFICE)		0.00
(FORMERLY: ALLIED CORP)	255.00	
(MERGED WITH HONEYWELL INTERNATIONAL, INC	-255.00	
AND NAME CHANGED TO HONEYWELL		
INTERNATIONAL, INC) TOTAL		0.00
ALWAG, HILARIO S AND EMMA		0.00
SUCCESSOR TO T C NAVARRO	53.90	
SUCCESSOR TO PEGGY SWICK SOLD TO TORRANCE UNIFIED SCHOOL	5.50	
DISTRICT	-59.40	
TOTAL		0.00
AMERICAN PLANT GROWERS, INC	0 (0	
SECOND WEST COAST BASIN JUDGMENT SUCCESSOR TO BEN CLUFF DAIRY	2.60 7.40	
SOLD TO SUNRISE GROWERS, INC	-10.00	
SUCCESSOR TO SUNRISE GROWERS, INC	10.00	
SOLD TO VUKELICH MIKE, JR.	-10.00	0.00
TOTAL ANDERSON, REMBERT C	80.50	0.00
SOLD TO SPARKLETTS DRINKING WATER CORP	-80.50	
TOTAL		0.00
AQUA CAPITAL MANAGEMENT LP	44.00	
SUCCESSOR TO ECOGAS SOLD TO HILLSIDE MEMORIAL PARK AND	11.80	
MORTUARY	-11.80	
TOTAL		0.00
ASAHI FANCY KOI, INC		
SUCCESSOR IN PART TO JAKE ENGELSMA	2.00	2.00
TOTAL ASSOCIATED SOUTHERN INVESTMENT CO		2.00
(FORMERLY EDISON SECURITIES CO)	46.70	
SOLD TO SOUTHERN CALIFORNIA EDISON CO	-46.70	
TOTAL ATLANTIC RICHFIELD CO		0.00
(FORMERLY RICHFIELD OIL CO)	4,428.00	
SUCCESSOR TO MANVILLE SALES CORP	881.00	
SOLD TO TESORO REFINING AND MARKETING	-5,309.00	
COMPANY LLC (6-13-2013) TOTAL		0.00
AUTOMATION INDUSTRIES		0.00
SUCCESSOR TO HARRIS TUBE, INC	0.70	
TOTAL	7.00	0.70
BALLMAN, ROSEMARY N SOLD TO UNITED CALIFORNIA BANK	7.00 -7.00	
TOTAL	,	0.00
BANK OF AMERICA NATIONAL TRUST AND SAVINGS	0.10	
ASSOCIATION (TRUST BI-51) RELEASED TO MICHAEL L ROCKWELL	0.10	
TOTAL	-0.10	0.00
BARCLAY HOLLANDER CORP		2.00
(FORMERLY BARCLAY HOLLANDER CURCI INC)		
SUCCESSOR IN PART TO JOUGHIN TORRANCE RANCH	3.33	
SOLD TO TORRANCE, CITY OF	-3.33	
		0.00
BARCLAY HOLLANDER CURCI INC (NOW KNOWN AS BARCLAY HOLLANDER CORP)		

BARCLAY, RICHARD AND R A WATT SUCCESSORS TO EMMA J OSBORN	32.66	
SUCCESSORS IN PART TO ISABELA J GRANZ	13.55	
ESTATE SUCCESSORS IN PART TO GEORGE R MURDOCK SOLD TO CITY OF TORRANCE	13.75 -59.96	
TOTAL BAUMAN, GUS A	0.00	0.00
TRANSFERRED TO PALOS VERDES BEGONIA FARM TOTAL		0.00
BEGO CORPORATION SOLD TO ESTATE OF GOLDA DELANEY TOTAL	4.10 -4.10	0.00
BELVIDERE MUTUAL WATER CO SOLD TO CITY OF TORRANCE	33.40 -33.40	0.00
TOTAL BLACK, DANA		0.00
SUCCESSOR IN PART TO ESTATE OF JOHN GRANT SOLD TO ECOGAS, INC. TOTAL	11.80 -11.80	0.00
BOISE CASCADE BUILDING CO SUCCESSOR IN PART TO JOUGHIN TORRANCE RANCH	16.92	
SOLD TO INGLEWOOD, CITY OF TOTAL BOARD OF RETIREMENT-LOS ANGELES CO EMPL RET SYS	-16.92	0.00
SECOND WEST COAST BASIN JUDGMENT (NOW KNOWN AS LOS ANGELES COUNTY WESTERN AVE GOLF)		
BRANDSMA, MAYNARD SUCCESSOR IN PART TO ESTATE OF JOHN GRANT SOLD TO HILLSIDE MEMORIAL PARK	11.80 -11.80	
TOTAL BURKE, W F AND LOIS PRICE	9.50	0.00
SOLD TO H S SCOTT TOTAL	-9.50	0.00
CBS INC FORMERLY COLUMBIA BROADCASTING SYS INC	18.50	
SOLD TO MORAN, RONALD E TOTAL	-9.00	9.50
CALIFORNIA, STATE OF SUCCESSOR TO ROBERT L FULLILOVE	1.00	
SUCCESSOR TO JOE MONIZ JR	2.20	
SUCCESSOR IN PART TO KELLY PIPE CO SUCCESSOR IN PART TO FLAVIO RODRIGUEZ SUCCESSOR IN PART TO A H SMITH (SAM SURBER	16.30 4.00 2.60	
AND FREDA SMITH) SOLD TO SPARKLETTS DRINKING WATER CORP TOTAL	-26.10	0.00
CALIFORNIA WATER SERVICE CO	3,071.00	0.00
SUCCESSOR TO PALOS VERDES WATER CO TOTAL	999.00	4,070.00
CALIFORNIA WATER SERVICE CO (DOMINGUEZ) DOMINGUEZ WATER CO MERGED WITH AND INTO CALIFORNIA WATER SERVICE CO, WATERMASTER ACCOUNT KNOWN AS CALIFORNIA WATER SERVICE CO	10,162.45	
(DOMINGUEZ) SUCCESSOR IN PART TO HONEYWELL	255.00	
INTERNATIONAL INC TOTAL		10,417.45
CARSON ESTATE CO SOLD TO DOMINGUEZ WATER CORP TOTAL	130.00 -130.00	0.00
CARSON-HARBOR VILLAGE MOBILE HOME PARK SUCCESSOR TO ETCHEMENDY, CAROLINE,	8.20	0.00
ESTATE OF SOLD TO MONTROSE CHEMICAL	-1.20	
CORPORATION OF CALIFORNIA (9-28-2011) TOTAL		7.00
CARSON-MADRONA CO SUCCESSOR TO CHANSLOR-WESTERN OIL AND DEVELOP CO	104.00	
TOTAL CENTURY BUILDERS		104.00
SUCCESSOR TO UNION NURSERY, INC TOTAL	4.70	4.70
CHANDLERS PALOS VERDES SAND AND GRAVEL CORP SECOND WEST COAST BASIN JUDGMENT	95.20	
SUCCESSOR TO SOUTHWESTERN PORTLAND CEMENT CO SUCCESSOR TO TORRANCE SAND AND	15.00	
SUCCESSOR TO TORKANCE SAND AND GRAVEL CORP SOLD TO ROLLING HILLS COUNTRY CLUB	184.00	
TOTAL	-290.00	4.20
CHANSLOR-WESTERN OIL AND DEVELOPMENT CO (FORMERLY CHANSLOR-CANFIELD MIDWAY OIL C0)	104.00	

SOLD TO CARSON-MADRONA CO TOTAL	-104.00	0.00
CHEMICALS CO OF ALLIED CORP		0.00
(FORMERLY INDUSTRIAL CHEMICAL DIVISION, ALLIED CHEMICAL CORP)		
(NOW KNOWN AS ALLIED CORP) CHEVRON USA INC	4,541.70	
(FORMERLY STANDARD OIL CO OF CALIFORNIA)		
SUBJECT TO LONG TERM LEASE FROM ISABELLA GRANZ PER JUDGEMENT	59.60	
TOTAL	0.00	4,601.30
CHRISTIE, CLEM, DON C FOHL AND LEON LARSON (TRUSTEES OF WILMINGTON CEMETERY ASSOC)	0.02	
ABANDONED WATER RIGHT TOTAL	-0.02	0.00
CHURCHILL DOWNS CALIFORNIA CO		0.00
SUCCESSOR TO HOLLYWOOD PARK OPERATING CO	282.00	
SOLD TO HOLLYWOOD PARK LAND COMPANY, LLC	-282.00	
TOTAL CLUFF, BEN DAIRY		0.00
SUCCESSOR TO EDWARD AND EMILY COST SOLD TO AMERICAN PLANT GROWERS, INC	7.40	
TOTAL	-7.40	0.00
COAST FOREST PRODUCTS SUCCESSOR TO SOUTHWEST STEEL ROLLING	3.40	
MILLS		
SOLD TO GEORGIA-PACIFIC CORP TOTAL	-3.40	0.00
	0.70	
SUCCESSOR TO LERMENS, EVELYN TOTAL	0.70	0.70
COLLISTER, CAMERON SUCCESSOR TO JOUGHIN TORRANCE RANCH	136.82	
QUITCLAIMED TO NORMANDIE PARK	-136.82	
TOTAL COLUMBIA BROADCASTING SYSTEM, INC		0.00
(NOW KNOWN AS CBS INC)		
CONOCOPHILLIPS COMPANY SUCCESSOR TO TOSCO CORPORATION		
(NOW KNOWN AS PHILLIPS 66 COMPANY)	7.40	
COST, EDWARD AND EMILY SOLD TO BEN CLUFF DAIRY	7.40 -7.40	
TOTAL CURTIS, OWEN W	3.80	0.00
SOLD TO SOUTHERN CALIFORNIA WATER CO	-3.44	
TOTAL DEL AMO ESTATE CO	121.00	0.36
SOLD TO DOMINGUEZ WATER CORP	-121.00	
TOTAL DELANEY, GOLDA, ESTATE OF		0.00
(FORMERLY ARTHUR J DELANEY) SUCCESSOR TO BEGO CORP	4.10	
TOTAL	4.10	4.10
DENNIS, ESTHER M SHEETS (FORMERLY ESTHER M SHEETS)	5.50	
SOLD TO TORRANCE, CITY OF	-5.50	
TOTAL DESSER ENTERPRISES, INC.		0.00
SECOND WEST COAST BASIN JUDGMENT	0.00	0.00
SOLD TO MYRON Z. CHLAVIN AND NETTIE DESSER TRUST AND JHD PROPERTIES, LLC	-0.00	
TOTAL DOMINGUEZ ESTATE CO	254.00	0.00
SOLD TO DOMINGUEZ WATER CORP	-254.00	
TOTAL DOMINGUEZ WATER CORP		0.00
(NOW KNOWN AS DOMINGUEZ WATER CO)	0 477 00	
DOMINGUEZ WATER CO (FORMERLY KNOWN AS DOMINGUEZ WATER CORP)	9,477.80	
SUCCESSOR TO CARSON ESTATE CO SUCCESSOR TO DEL AMO ESTATE CO	130.00 121.00	
SUCCESSOR TO DOMINGUEZ ESTATE CO	254.00	
SUCCESSOR TO DON WILSON BUILDERS SUCCESSOR TO HEYDENBECK, JEANETTE R	32.60 0.70	
SUCCESSOR TO NAKANO, KIKUNO, ET AL	19.30	
SUCCESSOR IN PART TO H J EARLY SUCCESSOR IN PART TO R A WATT, INC	91.00 61.85	
SOLD IN PART TO WATSON LAND CO SUCCESSOR TO THORPE, GREGORY	-37.60	
DOMINGUEZ WATER CO MERGED WITH AND INTO	11.80 -10,162.45	
CALIFORNIA WATER SERVICE CO, WATERMASTER ACCOUNT KNOWN AS CALIFORNIA WATER		
SERVICE CO (DOMINGUEZ)		0.00
TOTAL DON WILSON BUILDERS		0.00
SUCCESSORS TO KASUO, ISAMU, AND YOSHIKI R KITA	32.60	
SOLD TO DOMINGUEZ WATER CORP	-32.60	~ ~ ~
TOTAL		0.00

DOUGLAS AIRCRAFT CO, INC (SEE MCDONNELL DOUGLAS CORP)		
EARLY, H J AND DAISY	111.00	
SOLD TO DOMINGUEZ WATER CORP SOLD TO SAMUEL R AND RAYMOND S	-91.00 -20.00	
FUJIMOTO TOTAL		0.00
ECOGAS, INC.		0.00
SUCCESSOR TO BLACK, DANA SOLD TO AQUA CAPITAL MANAGEMENT LP	11.80 -11.80	
TOTAL	-11.60	0.00
ECO SERVICES OPERATIONS LLC (FORMERLY SOLVAY USA INC.)	521.00	
TOTAL		521.00
EDISON SECURITIES CO (NOW KNOWN AS ASSOCIATED SOUTHERN		
INVESTMENT CO)		
EL SEGUNDO, CITY OF TOTAL	953.00	953.00
ENGELSMA, JAKE		755.00
SUCCESSOR TO WILBUR HORNSTRA SOLD TO ASAHI FANCY KOI, INC	14.10 -2.00	
TRANSFERRED TO SUSAN ENGELSMA,	-12.10	
TRUSTEE ET AL TOTAL		0.00
ENGELSMA, SUSAN; TRUSTEE OF THE SUSAN		0.00
ENGELSMA TRUST TRANSFERRED FROM JAKE ENGLESMA	12.10	
TOTAL	12.10	12.10
EQUILON ENTERPRISES, LLC SUCCESSOR TO TEXACO REFINING AND	3,432.00	
MARKETING, INC	3,432.00	
SOLD TO SHELL OIL PRODUCTS US TOTAL	-3,432.00	0.00
ETCHEMENDY, CAROLINE, ESTATE OF	8.20	0.00
SOLD TO CARSON-HARBOR VILLAGE MOBILE HOME PARK	-8.20	
TOTAL		0.00
EVERGREEN AMERICA CORP SUCCESSOR TO POTHOS CORP	5.40	
TOTAL		5.40
EWING, CARMELITA ROSECRANS SOLD TO SOUTHERN CALIFORNIA WATER CO	91.30 -91.30	
TOTAL	71.00	0.00
EWING, NED ET AL SUCCESSOR IN PART TO ISABEL J GRANZ	6.50	
ESTATE		
SOLD TO R A WATT, INC TOTAL	-6.50	0.00
FLESH, LESLIE R AND ANDOR PASTERNAK, ET AL	0.50	
SUCCESSORS TO ALFRED D AND RUTH SEABACK	3.50	
SOLD TO STANLEY C LAGERLOF TOTAL	-3.50	0.00
FLETCHER OIL AND REFINING CO		0.00
(FORMERLY FLETCHER OIL CO) SUCCESSOR TO FLETCHER, ROBERT G ET AL	86.30 3.70	
SOLD TO WESTERN WATER CO	-90.00	
TOTAL FLETCHER, ROBERT G, DANIEL S, AND WILFRED O		0.00
SUCCESSOR TO FRED A JUNGQUIST	3.70	
SOLD TO FLETCHER OIL AND REFINING CO TOTAL	-3.70	0.00
FUJIMOTO, SAMUEL R (FORMERLY KNOWN AS FUJIMOTO, SAMUEL R		
AND RAYMOND S)		
SUCCESSOR IN PART TO H J AND DAISY EARLY	20.00	
SOLD TO FUJIMOTO, SAMUEL R, STEVEN T	-20.00	
AND JON T JOINT TENANTS TOTAL		0.00
FUJIMOTO, SAMUEL R AND RAYMOND S		
(SEE FUJIMOTO, SAMUEL R) FUJIMOTO, SAMUEL R, STEVEN T AND JON K,		
JOINT TENANTS	~~~~	
SUCESSOR TO FUJIMOTO, SAMUEL R TOTAL	20.00	20.00
FULLILOVE, ROBERT L	1.00	
SOLD TO STATE OF CALIFORNIA TOTAL	-1.00	0.00
FUTURA INDUSTRIES, INC		
SUCCESSOR TO SPANISH AMERICAN INSTITUTE	44.40	
SOLD TO KAUFMAN, LEO AND SHELDON BAER	-44.40	0.00
TOTAL GARRETT CORP, THE		0.00
SUCCESSOR TO SHINODA BROTHERS INC	22.50 -22.50	
TRANSFERRED TO ALLIED-SIGNAL INC	- 77.50	
(TORRANCE OFFICE)	-22.30	
(TORKANCE OFFICE) TOTAL GATX TANK STORAGE TERMINALS CORP	-22.30	0.00

SUCCESSOR TO PHILLIPS PETROLEUM CO	167.00	
	-167.00	
TERMINALS, LLC. TOTAL		0.00
GEORGIA-PACIFIC CORP		
SUCCESSOR TO COAST FOREST PRODUCTS SOLD TO INGLEWOOD, CITY OF	3.40 -3.40	
TOTAL	0.10	0.00
GERAHUE LAND CO SUCCESSOR AND ASSIGNEE FOR A S	11.00	
JOHNSTON DRILL CO	11.90	
ABANDONED WATER RIGHT	-11.90	
TOTAL GILLINGHAM, FLORENCE R, ET AL	2.40	0.00
TOTAL		2.40
GOLDEN STATE WATER COMPANY SUCCESSOR TO SOUTHERN CALIFORNIA		
WATER COMPANY (NAME CHANGE)	7,502.24	
		7,502.24
GONZALES, FELIPE AND GABRIELA (NOW KNOWN AS GONZALES, GABRIELA AND		
MARIA R)		
GONZALES, GABRIELA AND MARIA R (FORMERLY GONZALES, FELIPE AND GABRIELA)	34.30	
SOLD TO TORRANCE, CITY OF	-34.30	
		0.00
GRAND LAND CO SUCCESSOR IN PART TO SMITH, A H, ET AL	5.70	
ABANDONED WATER RIGHTS 1961-62	-5.70	
TOTAL GRANT, JOHN, ESTATE OF	59.00	0.00
APPORTIONED IN PART TO BLACK, DANA	-11.80	
APPORTIONED IN PART TO BRANDSMA,	-11.80	
MAYNARD APPORTIONED IN PART TO HONOLD, KRISTIN	-11.80	
BRANDSMA		
APPORTIONED IN PART TO THORPE, GREGORY	-11.80	
APPORTIONED IN PART TO THORPE,	-11.80	
TERRENCE TOTAL		0.00
GRANZ, ISABELA J	380.00	
PARTITIONED TO HEIRS: ISABELA J GRANZ ESTATE	-33.80	
JOUGHIN TORRANCE RANCH	-212.42	
	-15.12	
EMMA J OSBORN SUBJECT TO LONG TERM LEASE TO:	-32.66 -59.60	
STANDARD OIL CO OF CALIF		
SUPERIOR OIL CO TOTAL	-26.40	0.00
GRANZ, ISABELA J, ESTATE OF		
SUCCESSOR IN PART TO ISABELA J GRANZ SOLD IN PART TO RICHARD BARCLAY AND R A	33.80 -13.55	
WATT	-15.55	
SOLD IN PART TO NED EWING, ET AL SOLD IN PART TO R A WATT, INC	-6.50 -13.75	
TOTAL	-13.75	0.00
HARRIS, R AND L		
SUCCESSOR TO LAWRENCE I LISTON DISCLAIMED WATER RIGHT	0.70 -0.70	
TOTAL		0.00
HARRIS TUBE, INC SUCCESSOR IN PART TO B ROBINSON AND	0.70	
ASSOCIATES		
TRANSFERRED TO AUTOMATION IND INC- HARRIS TUBE	-0.70	
TOTAL		0.00
HAWTHORNE, CITY OF TOTAL	1,882.00	1,882.00
HENDERSON, BEATRICE M	1.30	1,002.00
ABANDONED WATER RIGHT	-1.30	0.00
TOTAL HEYDENBECK, JEANETTE R		0.00
(FORMERLY JEANETTE R REIFSNYDER)	0.70	
SOLD TO DOMINGUEZ WATER CORP TOTAL	-0.70	0.00
HILLSIDE MEMORIAL PARK	16.70	0.00
SUCCESSOR TO SANTA FE LAND	39.50	
IMPROVEMENT CO SUCCESSOR TO SIGMUND S AND LIONEL S	12.50	
HOCKWALD		
SUCCESSOR TO THORPE, TERRENCE SUCCESSOR TO BRANDSMA, MAYNARD	11.80 11.80	
SUCCESSOR TO AQUA CAPITAL	11.80	
MANAGEMENT L.P. TOTAL		104.10
HOCKWALD, SIGMUND S AND LIONEL S	12.50	
SOLD TO HILLSIDE MEMORIAL PARK TOTAL	-12.50	0.00
HOLLYWOOD PARK INC		0.00

(FORMERLY HOLLYWOOD TURF CLUB) (NOW KNOWN AS HOLLYWOOD PARK OPERATING CO)		
HOLLYWOOD PARK LAND COMPANY, LLC SUCCESSOR TO CHURCHILL DOWNS	282.00	
CALIFORNIA COMPANY	202.00	
TOTAL HOLLYWOOD PARK OPERATING CO		282.00
(FORMERLY HOLLYWOOD PARK INC)	282.00	
SOLD TO CHURCHILL DOWNS CALIFORNIA CO TOTAL	-282.00	0.00
HOLLYWOOD TURF CLUB (NOW KNOWN AS HOLLYWOOD PARK INC)		
HONEYWELL INTERNATIONAL INC		
MERGED WITH ALLIED-SIGNAL INC (EL SEGUNDO AND TORRANCE OFFICES) AND	277.50	
THE CORP NAME CHANGED TO HONEYWELL INTERNATIONAL INC		
SOLD IN PART TO CALIFORNIA WATER	-255.00	
SERVICE CO (DOMINGUEZ) TOTAL		22.50
HONOLD, KRISTIN BRANDSMA SUCCESSOR IN PART TO ESTATE OF JOHN	11.80	11.80
GRANT	14.10	
HORNSTRA, WILBUR SOLD TO JAKE ENGELSMA	-14.10	
TOTAL HUGHES AIRCRAFT	0.00	0.00 0.00
(SEE 1981 JUDGMENT ORDER)	0.00	0.00
HUNT, DONALD G SUCCESSOR TO JAMES SCANDA	1.90	
SOLD TO KENICHI INOSE TOTAL	-1.90	0.00
INDUSTRIAL CHEMICAL DIVISION, ALLIED CHEMICAL		0.00
CORP (FORMERLY ALLIED CHEMICAL CORP, GEN		
CHEMICAL CO) (NOW KNOWN AS ALLIED CORP)		
INGLEWOOD, CITY OF	4,382.00	
SUCCESSOR TO ABELL, FRANK SUCCESSOR TO BOISE CASCADE BUILDING	1.80 16.92	
CO SUCCESSOR TO GEORGIA-PACIFIC CORP	3.40	
SUCCESSOR TO KAUFMAN, LEO AND	44.40	
SHELDON BAER SUCCESSOR IN PART TO GEORGE R	1.37	
MURDOCK		
IOIAL		4 449 89
TOTAL INOSE ET AL		4,449.89
INOSE ET AL (KEN K INOSE, KAY K INOSE, KIYOKO YOSHIYAMA, KENICHI INOSE, KAYOKO K INOSE AND		4,449.89
INOSE ET AL (KEN K INOSE, KAY K INOSE, KIYOKO YOSHIYAMA,		4,449.89
INOSE ET AL (KEN K INOSE, KAY K INOSE, KIYOKO YOSHIYAMA, KENICHI INOSE, KAYOKO K INOSE AND DAVID T NAKATANI, TRUSTEE OF THE INOSE CHILDREN TRUST U/D/T DATE 11/1/78) (FORMERLY INOSE, KENICHI)	1.00	4,449.89
INOSE ET AL (KEN K INOSE, KAY K INOSE, KIYOKO YOSHIYAMA, KENICHI INOSE, KAYOKO K INOSE AND DAVID T NAKATANI, TRUSTEE OF THE INOSE CHILDREN TRUST U/D/T DATE 11/1/78) (FORMERLY INOSE, KENICHI) SUCCESSOR TO HUNT, DONALD G SUCCESSOR TO THAXTER, RALPH AND LOIS A	1.90 3.50	4,449.89
INOSE ET AL (KEN K INOSE, KAY K INOSE, KIYOKO YOSHIYAMA, KENICHI INOSE, KAYOKO K INOSE AND DAVID T NAKATANI, TRUSTEE OF THE INOSE CHILDREN TRUST U/D/T DATE 11/1/78) (FORMERLY INOSE, KENICHI) SUCCESSOR TO HUNT, DONALD G		4,449.89
INOSE ET AL (KEN K INOSE, KAY K INOSE, KIYOKO YOSHIYAMA, KENICHI INOSE, KAYOKO K INOSE AND DAVID T NAKATANI, TRUSTEE OF THE INOSE CHILDREN TRUST U/D/T DATE 11/1/78) (FORMERLY INOSE, KENICHI) SUCCESSOR TO HUNT, DONALD G SUCCESSOR TO HUNT, DONALD G SUCCESSOR TO THAXTER, RALPH AND LOIS A LENOIR SOLD TO POTHOS CORP TOTAL	3.50	4,449.89
INOSE ET AL (KEN K INOSE, KAY K INOSE, KIYOKO YOSHIYAMA, KENICHI INOSE, KAYOKO K INOSE AND DAVID T NAKATANI, TRUSTEE OF THE INOSE CHILDREN TRUST U/D/T DATE 11/1/78) (FORMERLY INOSE, KENICHI) SUCCESSOR TO HUNT, DONALD G SUCCESSOR TO THAXTER, RALPH AND LOIS A LENOIR SOLD TO POTHOS CORP	3.50	
INOSE ET AL (KEN K INOSE, KAY K INOSE, KIYOKO YOSHIYAMA, KENICHI INOSE, KAYOKO K INOSE AND DAVID T NAKATANI, TRUSTEE OF THE INOSE CHILDREN TRUST U/D/T DATE 11/1/78) (FORMERLY INOSE, KENICHI) SUCCESSOR TO HUNT, DONALD G SUCCESSOR TO HUNT, DONALD G SUCCESSOR TO THAXTER, RALPH AND LOIS A LENOIR SOLD TO POTHOS CORP TOTAL INOSE, KENICHI (NOW KNOWN AS INOSE ET AL) JENKINS, HARRY C	3.50 -5.40	
INOSE ET AL (KEN K INOSE, KAY K INOSE, KIYOKO YOSHIYAMA, KENICHI INOSE, KAYOKO K INOSE AND DAVID T NAKATANI, TRUSTEE OF THE INOSE CHILDREN TRUST U/D/T DATE 11/1/78) (FORMERLY INOSE, KENICHI) SUCCESSOR TO HUNT, DONALD G SUCCESSOR TO THAXTER, RALPH AND LOIS A LENOIR SOLD TO POTHOS CORP TOTAL INOSE, KENICHI (NOW KNOWN AS INOSE ET AL) JENKINS, HARRY C SULCESSOR TO H L PERRY SOLD TO ABC NURSERY, INC	3.50	0.00
INOSE ET AL (KEN K INOSE, KAY K INOSE, KIYOKO YOSHIYAMA, KENICHI INOSE, KAYOKO K INOSE AND DAVID T NAKATANI, TRUSTEE OF THE INOSE CHILDREN TRUST U/D/T DATE 11/1/78) (FORMERLY INOSE, KENICHI) SUCCESSOR TO HUNT, DONALD G SUCCESSOR TO HUNT, DONALD G SUCCESSOR TO THAXTER, RALPH AND LOIS A LENOIR SOLD TO POTHOS CORP TOTAL INOSE, KENICHI (NOW KNOWN AS INOSE ET AL) JENKINS, HARRY C SUCCESSOR TO H L PERRY	3.50 -5.40 1.80	
INOSE ET AL (KEN K INOSE, KAY K INOSE, KIYOKO YOSHIYAMA, KENICHI INOSE, KAYOKO K INOSE AND DAVID T INAKATANI, TRUSTEE OF THE INOSE CHILDREN TRUST U/D/T DATE 11/1/78) (FORMERLY INOSE, KENICHI) SUCCESSOR TO HUNT, DONALD G SUCCESSOR TO HUNT, DONALD G SUCCESSOR TO THAXTER, RALPH AND LOIS A LENOIR SOLD TO POTHOS CORP TOTAL INOSE, KENICHI (NOW KNOWN AS INOSE ET AL) JENKINS, HARRY C SUCCESSOR TO H L PERRY SOLD TO ABC NURSERY, INC TOTAL JOHNS-MANVILLE PRODUCTS CORP (SEE JOHNS-MANVILLE SALES CORP)	3.50 -5.40 1.80	0.00
INOSE ET AL (KEN K INOSE, KAY K INOSE, KIYOKO YOSHIYAMA, KENICHI INOSE, KAYOKO K INOSE AND DAVID T NAKATANI, TRUSTEE OF THE INOSE CHILDREN TRUST U/D/T DATE 11/1/78) (FORMERLY INOSE, KENICHI) SUCCESSOR TO HUNT, DONALD G SUCCESSOR TO THAXTER, RALPH AND LOIS A LENOIR SOLD TO POTHOS CORP TOTAL INOSE, KENICHI (NOW KNOWN AS INOSE ET AL) JENKINS, HARRY C SUCCESSOR TO H L PERRY SOLD TO ABC NURSERY, INC TOTAL JOHNS-MANVILLE PRODUCTS CORP (SEE JOHNS-MANVILLE SALES CORP) JOHNS-MANVILLE SALES CORP (FORMERLY: JOHNS-MANVILLE PRODUCTS CORP	3.50 -5.40 1.80	0.00
INOSE ET AL (KEN K INOSE, KAY K INOSE, KIYOKO YOSHIYAMA, KENICHI INOSE, KAYOKO K INOSE AND DAVID T NAKATANI, TRUSTEE OF THE INOSE CHILDREN TRUST U/D/T DATE 11/1/78) (FORMERLY INOSE, KENICHI) SUCCESSOR TO HUNT, DONALD G SUCCESSOR TO THAXTER, RALPH AND LOIS A LENOIR SOLD TO POTHOS CORP TOTAL INOSE, KENICHI (NOW KNOWN AS INOSE ET AL) JENKINS, HARRY C SULCESSOR TO H L PERRY SOLD TO ABC NURSERY, INC TOTAL JOHNS-MANVILLE PRODUCTS CORP (SEE JOHNS-MANVILLE SALES CORP) JOHNS-MANVILE SALES CORP	3.50 -5.40 1.80	0.00
INOSE ET AL (KEN K INOSE, KAY K INOSE, KIYOKO YOSHIYAMA, KENICHI INOSE, KAYOKO K INOSE AND DAVID T NAKATANI, TRUSTEE OF THE INOSE CHILDREN TRUST U/D/T DATE 11/1/78) (FORMERLY INOSE, KENICHI) SUCCESSOR TO HUNT, DONALD G SUCCESSOR TO THAXTER, RALPH AND LOIS A LENOIR SOLD TO POTHOS CORP TOTAL INOSE, KENICHI (NOW KNOWN AS INOSE ET AL) JENKINS, HARRY C SULC SSOR TO H L PERRY SOLD TO ABC NURSERY, INC TOTAL JOHNS-MANVILLE PRODUCTS CORP (SEE JOHNS-MANVILLE SALES CORP) (FORMERLY: JOHNS-MANVILLE PRODUCTS CORP MANVILLE SERVICE CORP) (NOW KNOWN AS MANVILLE SALES CORP) (NOW KNOWN AS MANVILLE SALES CORP) TOTAL	3.50 -5.40 1.80 -1.80	0.00
INOSE ET AL (KEN K INOSE, KAY K INOSE, KIYOKO YOSHIYAMA, KENICHI INOSE, KAYOKO K INOSE AND DAVID T NAKATANI, TRUSTEE OF THE INOSE CHILDREN TRUST U/D/T DATE 11/1/78) (FORMERLY INOSE, KENICHI) SUCCESSOR TO HUNT, DONALD G SUCCESSOR TO THAXTER, RALPH AND LOIS A LENOIR SOLD TO POTHOS CORP TOTAL INOSE, KENICHI (NOW KNOWN AS INOSE ET AL) JENKINS, HARRY C SUCCESSOR TO H L PERRY SOLD TO ABC NURSERY, INC TOTAL JOHNS-MANVILLE PRODUCTS CORP (SEE JOHNS-MANVILLE SALES CORP) JOHNS-MANVILLE SALES CORP (FORMERLY: JOHNS-MANVILLE SALES CORP) (NOW KNOWN AS MANVILLE SALES CORP) (NOW KNOWN AS MANVILLE SALES CORP) TOTAL JOHNSTON, A S, DRILLING CO ASSIGNED TO GERAHUE LAND CO	3.50 -5.40 1.80	0.00 0.00 0.00
INOSE ET AL (KEN K INOSE, KAY K INOSE, KIYOKO YOSHIYAMA, KENICHI INOSE, KAYOKO K INOSE AND DAVID T NAKATANI, TRUSTEE OF THE INOSE CHILDREN TRUST U/D/T DATE 11/1/78) (FORMERLY INOSE, KENICHI) SUCCESSOR TO HUNT, DONALD G SUCCESSOR TO THAXTER, RALPH AND LOIS A LENOIR SOLD TO POTHOS CORP TOTAL INOSE, KENICHI (NOW KNOWN AS INOSE ET AL) JENKINS, HARRY C SUCCESSOR TO H LPERRY SOLD TO ABC NURSERY, INC TOTAL JOHNS-MANVILLE PRODUCTS CORP (SEE JOHNS-MANVILLE SALES CORP) JOHNS-MANVILLE SALES CORP (FORMERLY: JOHNS-MANVILLE PRODUCTS CORP MANVILLE SERVICE CORP) (NOW KNOWN AS MANVILLE SALES CORP) TOTAL JOHNSTON, A S, DRILLING CO	3.50 -5.40 -1.80 -1.80 11.90 -11.90	0.00
INOSE ET AL (KEN K INOSE, KAY K INOSE, KIYOKO YOSHIYAMA, KENICHI INOSE, KAYOKO K INOSE AND DAVID T NAKATANI, TRUSTEE OF THE INOSE CHILDREN TRUST U/D/T DATE 11/1/78) (FORMERLY INOSE, KENICHI) SUCCESSOR TO HUNT, DONALD G SUCCESSOR TO THAXTER, RALPH AND LOIS A LENOIR SOLD TO POTHOS CORP TOTAL INOSE, KENICHI (NOW KNOWN AS INOSE ET AL) JENKINS, HARRY C SUCCESSOR TO H L PERRY SOLD TO ABC NURSERY, INC TOTAL JOHNS-MANVILLE PRODUCTS CORP (SEE JOHNS-MANVILLE SALES CORP) (FORMERLY: JOHNS-MANVILLE PRODUCTS CORP MANVILLE SERVICE CORP) (NOW KNOWN AS MANVILLE SALES CORP) (NOW KNOWN AS MANVILLE SALES CORP) TOTAL JOHNSTON, A S, DRILLING CO ASSIGNED TO GERAHUE LAND CO TOTAL JOHNSTON, A S, DRILLING CO ASSIGNED TO GERAHUE LAND CO TOTAL JONES, ANNA MAE SOLD TO CITY OF TORRANCE	3.50 -5.40 1.80 -1.80 11.90	0.00 0.00 0.00 0.00
INOSE ET AL (KEN K INOSE, KAY K INOSE, KIYOKO YOSHIYAMA, KENICHI INOSE, KAYOKO K INOSE AND DAVID T NAKATANI, TRUSTEE OF THE INOSE CHILDREN TRUST U/D/T DATE 11/1/78) (FORMERLY INOSE, KENICHI) SUCCESSOR TO HUNT, DONALD G SUCCESSOR TO THAXTER, RALPH AND LOIS A LENOIR SOLD TO POTHOS CORP TOTAL INOSE, KENICHI (NOW KNOWN AS INOSE ET AL) JENKINS, HARRY C SULCESSOR TO H L PERRY SOLD TO ABC NURSERY, INC TOTAL JOHNS-MANVILLE PRODUCTS CORP (SEE JOHNS-MANVILLE SALES CORP) JOHNS-MANVILLE SALES CORP (FORMERLY: JOHNS-MANVILLE PRODUCTS CORP MANVILLE SERVICE CORP) (NOW KNOWN AS MANVILLE SALES CORP) TOTAL JOHNSTON, A S, DRILLING CO ASSIGNED TO GERAHUE LAND CO TOTAL JONES, ANNA MAE	3.50 -5.40 1.80 -1.80 11.90 -11.90 50.20	0.00 0.00 0.00
INOSE ET AL (KEN K INOSE, KAY K INOSE, KIYOKO YOSHIYAMA, KENICHI INOSE, KAYOKO K INOSE AND DAVID T NAKATANI, TRUSTEE OF THE INOSE CHILDREN TRUST U/D/T DATE 11/1/78) (FORMERLY INOSE, KENICHI) SUCCESSOR TO HUNT, DONALD G SUCCESSOR TO THAXTER, RALPH AND LOIS A LENOIR SOLD TO POTHOS CORP TOTAL INOSE, KENICHI (NOW KNOWN AS INOSE ET AL) JENKINS, HARRY C SULC ESSOR TO H L PERRY SOLD TO ABC NURSERY, INC TOTAL JOHNS-MANVILLE PRODUCTS CORP (SEE JOHNS-MANVILLE SALES CORP) (FORMERLY: JOHNS-MANVILLE SALES CORP) (NOW KNOWN AS MANVILLE SALES CORP) (NOW KNOWN AS MANVILLE SALES CORP) (NOW KNOWN AS MANVILLE SALES CORP) TOTAL JOHNSTON, A S, DRILLING CO ASSIGNED TO GERAHUE LAND CO TOTAL JONES, ANNA MAE SOLD TO CITY OF TORRANCE TOTAL JOUGHIN TORRANCE RANCH SUCCESSOR IN PART TO ISABELA J GRANZ	3.50 -5.40 1.80 -1.80 11.90 -11.90 50.20 -50.20 212.42	0.00 0.00 0.00 0.00
INOSE ET AL (KEN K INOSE, KAY K INOSE, KIYOKO YOSHIYAMA, KENICHI INOSE, KAYOKO K INOSE AND DAVID T NAKATANI, TRUSTEE OF THE INOSE CHILDREN TRUST U/D/T DATE 11/1/78) (FORMERLY INOSE, KENICHI) SUCCESSOR TO HUNT, DONALD G SUCCESSOR TO HUNT, DONALD G SUCCESSOR TO THAXTER, RALPH AND LOIS A LENOIR SOLD TO POTHOS CORP TOTAL INOSE, KENICHI (NOW KNOWN AS INOSE ET AL) JENKINS, HARRY C SUCCESSOR TO H L PERRY SOLD TO ABC NURSERY, INC TOTAL JOHNS-MANVILLE PRODUCTS CORP (SEE JOHNS-MANVILLE PRODUCTS CORP (SEE JOHNS-MANVILLE SALES CORP) JOHNS-MANVILLE SALES CORP (FORMERLY: JOHNS-MANVILLE PRODUCTS CORP (NOW KNOWN AS MANVILLE SALES CORP) JOHNSTON, A S, DRILLING CO ASSIGNED TO GERAHUE LAND CO TOTAL JOHNS, ANNA MAE SOLD TO CITY OF TORRANCE TOTAL JOUGHIN TORRANCE RANCH SUCCESSOR IN PART TO ISABELA J GRANZ SOLD IN PART TO BARCLAY HOLLANDER CURCI INC	3.50 -5.40 -1.80 -1.80 -1.80 -11.90 -50.20 -50.20 212.42 -3.33	0.00 0.00 0.00 0.00
INOSE ET AL (KEN K INOSE, KAY K INOSE, KIYOKO YOSHIYAMA, KENICHI INOSE, KAYOKO K INOSE AND DAVID T NAKATANI, TRUSTEE OF THE INOSE CHILDREN TRUST U/D/T DATE 11/1/78) (FORMERLY INOSE, KENICHI) SUCCESSOR TO HUNT, DONALD G SUCCESSOR TO THAXTER, RALPH AND LOIS A LENOIR SOLD TO POTHOS CORP TOTAL INOSE, KENICHI (NOW KNOWN AS INOSE ET AL) JENKINS, HARRY C SUCCESSOR TO H L PERRY SOLD TO ABC NURSERY, INC TOTAL JOHNS-MANVILLE PRODUCTS CORP (SEE JOHNS-MANVILLE SALES CORP) (SOLD TO ABC NURSERY, INC TOTAL JOHNS-MANVILLE SALES CORP (FORMERLY: JOHNS-MANVILLE SALES CORP) (NOW KNOWN AS MANVILLE SALES CORP) (NOW KNOWN AS MANVILLE SALES CORP) TOTAL JOHNSTON, A S, DRILLING CO ASSIGNED TO GERAHUE LAND CO TOTAL JOHNSTON, A S, DRILLING CO ASSIGNED TO GERAHUE LAND CO TOTAL JONES, ANNA MAE SOLD TO CITY OF TORRANCE TOTAL JOUGHIN TORRANCE RANCH SUCCESSOR IN PART TO ISABELA J GRANZ SOLD IN PART TO BOISE CASCADE BUILDING CO	3.50 -5.40 1.80 -1.80 -1.80 50.20 -50.20 212.42 -3.33 -16.92	0.00 0.00 0.00 0.00
INOSE ET AL (KEN K INOSE, KAY K INOSE, KIYOKO YOSHIYAMA, KENICHI INOSE, KAYOKO K INOSE AND DAVID T NAKATANI, TRUSTEE OF THE INOSE CHILDREN TRUST U/D/T DATE 11/1/78) (FORMERLY INOSE, KENICHI) SUCCESSOR TO HUNT, DONALD G SUCCESSOR TO HUNT, DONALD G SUCCESSOR TO THAXTER, RALPH AND LOIS A LENOIR SOLD TO POTHOS CORP TOTAL INOSE, KENICHI (NOW KNOWN AS INOSE ET AL) JENKINS, HARRY C SULC ESSOR TO H L PERRY SOLD TO ABC NURSERY, INC TOTAL JOHNS-MANVILLE PRODUCTS CORP (SEE JOHNS-MANVILLE SALES CORP) JOHNS-MANVILLE SALES CORP) (FORMERLY: JOHNS-MANVILLE SALES CORP) (NOW KNOWN AS MANVILLE SALES CORP) (NOW KNOWN AS MANVILLE SALES CORP) (NOW KNOWN AS MANVILLE SALES CORP) TOTAL JOHNSTON, A S, DRILLING CO ASSIGNED TO GERAHUE LAND CO TOTAL JONES, ANNA MAE SOLD TO CITY OF TORRANCE TOTAL JOUGHIN TORRANCE RANCH SUCCESSOR IN PART TO ISABELA J GRANZ SOLD IN PART TO BOISE CASCADE BUILDING	3.50 -5.40 -1.80 -1.80 -1.80 -11.90 -50.20 -50.20 212.42 -3.33	0.00 0.00 0.00 0.00
INOSE ET AL (KEN K INOSE, KAY K INOSE, KIYOKO YOSHIYAMA, KENICHI INOSE, KAYOKO K INOSE AND DAVID T NAKATANI, TRUSTEE OF THE INOSE CHILDREN TRUST U/D/T DATE 11/1/78) (FORMERLY INOSE, KENICHI) SUCCESSOR TO HUNT, DONALD G SUCCESSOR TO HUNT, DONALD G SUCCESSOR TO HUNT, DONALD G SOLD TO POTHOS CORP TOTAL INOSE, KENICHI (NOW KNOWN AS INOSE ET AL) JENKINS, HARRY C SOLD TO ABC NURSERY, INC TOTAL JOHNS-MANVILLE PRODUCTS CORP (SEE JOHNS-MANVILLE SALES CORP) JOHNS-MANVILLE SALES CORP) (NOW KNOWN AS MANVILLE SALES CORP) IOHNS-MANVILLE SALES CORP (FORMERLY: JOHNS-MANVILLE SALES CORP) (NOW KNOWN AS MANVILLE SALES CORP) TOTAL JOHNSTON, A S, DRILLING CO ASSIGNED TO GERAHUE LAND CO TOTAL JONES, ANNA MAE SOLD TO CITY OF TORRANCE TOTAL JOUGHIN TORRANCE RANCH SUCCESSOR IN PART TO ISABELA J GRANZ SOLD IN PART TO BOISE CASCADE BUILDING CO SOLD IN PART TO COLLISTER, CAMERON SOLD IN PART TO RA WATT, INC TOTAL	3.50 -5.40 1.80 -1.80 -1.80 -11.90 -11.90 50.20 -50.20 212.42 -3.33 -16.92 -136.82	0.00 0.00 0.00 0.00
INOSE ET AL (KEN K INOSE, KAY K INOSE, KIYOKO YOSHIYAMA, KENICHI INOSE, KAYOKO K INOSE AND DAVID T NAKATANI, TRUSTEE OF THE INOSE CHILDREN TRUST U/D/T DATE 11/1/78) (FORMERLY INOSE, KENICHI) SUCCESSOR TO HUNT, DONALD G SUCCESSOR TO THAXTER, RALPH AND LOIS A LENOIR SOLD TO POTHOS CORP TOTAL INOSE, KENICHI (NOW KNOWN AS INOSE ET AL) JENKINS, HARRY C SUCCESSOR TO H LPERRY SOLD TO ABC NURSERY, INC TOTAL JOHNS-MANVILLE PRODUCTS CORP (SEE JOHNS-MANVILLE SALES CORP) (FORMERLY: JOHNS-MANVILLE PRODUCTS CORP (FORMERLY: JOHNS-MANVILLE PRODUCTS CORP (FORMERLY: JOHNS-MANVILLE SALES CORP) (NOW KNOWN AS MANVILLE SALES CORP) TOTAL JOHNSTON, A S, DRILLING CO ASSIGNED TO GERAHUE LAND CO TOTAL JONES, ANNA MAE SOLD TO CITY OF TORRANCE TOTAL JOUGHIN TORRANCE RANCH SUCCESSOR IN PART TO ISABELA J GRANZ SOLD IN PART TO BARCLAY HOLLANDER CURCI INC SOLD IN PART TO BARCLAY HOLLANDER CURCI INC SOLD IN PART TO COLLISTER, CAMERON SOLD IN PART TO RA WATT, INC TOTAL JUNGSUIST, FRED A (FORMERLY KATHERINE P WOODMAN)	3.50 -5.40 1.80 -1.80 -1.80 -11.90 -11.90 -50.20 -50.20 212.42 -3.33 -16.92 -136.82 -55.35 3.70	0.00 0.00 0.00 0.00
INOSE ET AL (KEN K INOSE, KAY K INOSE, KIYOKO YOSHIYAMA, KENICHI INOSE, KAYOKO K INOSE AND DAVID T NAKATANI, TRUSTEE OF THE INOSE CHILDREN TRUST U/D/T DATE 11/1/78) (FORMERLY INOSE, KENICHI) SUCCESSOR TO HUNT, DONALD G SUCCESSOR TO THAXTER, RALPH AND LOIS A LENOIR SOLD TO POTHOS CORP TOTAL INOSE, KENICHI (NOW KNOWN AS INOSE ET AL) JENKINS, HARRY C SULCESSOR TO H L PERRY SOLD TO ABC NURSERY, INC TOTAL JOHNS-MANVILLE PRODUCTS CORP (SEE JOHNS-MANVILLE SALES CORP) (SOED TO ABC NURSERY, INC TOTAL JOHNS-MANVILLE SALES CORP (FORMERLY: JOHNS-MANVILLE SALES CORP) (NOW KNOWN AS MANVILLE PRODUCTS CORP MANVILE SERVICE CORP) (NOW KNOWN AS MANVILLE SALES CORP) TOTAL JOHNSTON, A S, DRILLING CO ASSIGNED TO GERAHUE LAND CO TOTAL JOHNSTON, A S, DRILLING CO ASSIGNED TO GERAHUE LAND CO TOTAL JONES, ANNA MAE SOLD TO CITY OF TORRANCE TOTAL JOUGHIN TORRANCE RANCH SUCCESSOR IN PART TO ISABELA J GRANZ SOLD IN PART TO BARCLAY HOLLANDER CURCI INC SOLD IN PART TO COLLISTER, CAMERON SOLD IN PART TO COLLISTER, CAMERON SOLD IN PART TO R A WATT, INC TOTAL JUNGQUIST, FRED A	3.50 -5.40 1.80 -1.80 -1.80 -11.90 -11.90 -50.20 -50.20 212.42 -3.33 -16.92 -136.82 -55.35	0.00 0.00 0.00 0.00
INOSE ET AL (KEN K INOSE, KAY K INOSE, KIYOKO YOSHIYAMA, KENICHI INOSE, KAYOKO K INOSE AND DAVID T NAKATANI, TRUSTEE OF THE INOSE CHILDREN TRUST U/D/T DATE 11/1/78) (FORMERLY INOSE, KENICHI) SUCCESSOR TO HUNT, DONALD G SUCCESSOR TO HUNT, DONALD G SUCCESSOR TO THAXTER, RALPH AND LOIS A LENOIR SOLD TO POTHOS CORP TOTAL INOSE, KENICHI (NOW KNOWN AS INOSE ET AL) JENKINS, HARRY C SUCCESSOR TO H L PERRY SOLD TO ABC NURSERY, INC TOTAL JOHNS-MANVILLE PRODUCTS CORP (SEE JOHNS-MANVILLE SALES CORP) JOHNS-MANVILLE SALES CORP) (FORMERLY: JOHNS-MANVILLE SALES CORP) (NOW KNOWN AS MANVILLE SALES CORP) (NOW KNOWN AS MANVILLE SALES CORP) NOW KNOWN AS MANVILLE SALES CORP) (NOW KNOWN AS MANVILLE SALES CORP) TOTAL JOHNSTON, A S, DRILLING CO ASSIGNED TO GERAHUE LAND CO TOTAL JONES, ANNA MAE SOLD TO OTY OF TORRANCE TOTAL JOUGHIN TORRANCE RANCH SUCCESSOR IN PART TO ISABELA J GRANZ SOLD IN PART TO BARCLAY HOLLANDER CURCI INC SOLD IN PART TO COLLISTER, CAMERON SOLD IN PART TO RAWATT, INC TOTAL JUNGQUIST, FRED A (FORMERLY KATHERINE P WOODMAN) SOLD TO ROBERT G FLETCHER ET AL	3.50 -5.40 1.80 -1.80 -1.80 -11.90 -11.90 -50.20 -50.20 212.42 -3.33 -16.92 -136.82 -55.35 3.70	0.00 0.00 0.00 0.00 0.00

SOLD TO SPARKLETTS DRINKING WATER	-18.90	
CORP TOTAL		0.00
KAUFMAN, LEO AND SHELDON BAER SUCCESSOR TO FUTURA INDUSTRIES INC SOLD TO CITY OF INGLEWOOD	44.40 -44.40	
TOTAL KELLY PIPE CO SOLD IN PART TO STATE OF CALIFORNIA SOLD IN PART TO KAHLERT, ET AL	49.00 -16.30	0.00
SOLD IN PART TO SPARKLETTS DRINKING WATER CORP TOTAL	-18.90 -13.80	0.00
KINDER MORGAN LIQUIDS TERMINALS, LLC. SUCCESSOR TO GATX TANK STORAGE TERMINALS CORP.	167.00	0.00
TOTAL KITA, ISAMU, KASUO, AND YOSHIKI R SOLD TO DON WILSON BUILDERS	32.60 -32.60	167.00
TOTAL KURTZ, GLADYS SOLD TO SPARKLETTS DRINKING WATER	3.50 -3.50	0.00
CORP TOTAL LAGERLOF, STANLEY C		0.00
SUCCESSOR TO LESLIE R FLESCH AND ANDOR PASTERNAK, ET AL	3.50	
SOLD TO SHELL OIL CO TOTAL LAWLER, JAMES K	-3.50 3.10	0.00
SOLD TO B ROBINSON AND ASSOC TOTAL LERMENS, EVELYN	-3.10	0.00
(FORMERLY LERMENS, ALFRED) SOLD TO COASTLINE CHURCH OF CHRIST TOTAL	0.70 -0.70	0.00
LEUZINGER, EMMA L TOTAL	1.40	1.40
LISTON, LAWRENCE SOLD TO R AND L HARRIS TOTAL	0.70 -0.70	0.00
LITTLE, WILLIAM SUCCESSOR TO ROCKWELL, MICHAEL SOLD TO WATT INDUSTRIAL PROPERTIES	0.10 -0.10	0.00
TOTAL LOCKHEED MARTIN CORPORATION SUCCESSOR TO OCEAN INDUSTRIES	0.10	0.00
TOTAL LOMITA, CITY OF WATER SYSTEM (WWD 13) (FORMERLY LOS ANGELES COUNTY WATERWORKS DISTRICT NO 13)	1,352.00	0.10
TOTAL LONG BEACH, CITY OF	0.70	1,352.00
TOTAL LOPES, FRANK	3.70	0.70
TOTAL LOS ANGELES, CITY OF	1,503.00	3.70
TOTAL LOS ANGELES COUNTY-ALONDRA PARK SUCCESSOR TO LOS ANGELES COUNTY	28.70 39.00	1,503.00
FLOOD CONTROL DIST MERGED WITH LOS ANGELES COUNTY CHESTER L. WASHINGTON GOLF COURSE UNDER NEW NAME "LOS ANGELES COUNTY RECREATION FACILITIES"	-67.70	
TOTAL LOS ANGELES COUNTY CHESTER L WASHINGTON		0.00
GOLF COURSE (FORMERLY LOS ANGELES COUNTY WESTERN AVENUE GOLF COURSE)	296.00	
MERGED WITH LOS ANGELES COUNTY ALONDRA PARK UNDER NEW NAME "LOS ANGELES COUNTY RECREATION FACILITIES"	-296.00	
TOTAL LOS ANGELES COUNTY FLOOD CONTROL DISTRICT SUCCESSOR IN PART TO A H SMITH, ET AL	37.60 1.40	0.00
SOLD TO LOS ANGELES COUNTY - ALONDRA PARK TOTAL	-39.00	0.00
LOS ANGELES COUNTY RECREATION FACILITIES MERGER OF LOS ANGELES COUNTY ALONDRA PARK, AND LOS ANGELES COUNTY	67.70	
CHESTER L. WASHINGTON GOLF COURSE TOTAL	296.00	363.70
LOS ANGELES COUNTY SANITATION DIST NO 2 TOTAL	102.00	102.00
LOS ANGELES COUNTY WATERWORKS DISTRICT NO 13 (NOW KNOWN AS LOMITA, CITY OF WATER SYSTEM WWD 13)		

LOS ANGELES COUNTY WATERWORKS DISTRICT NO 22 SOLD TO SOUTHERN CALIF WATER CO TOTAL	551.00 -551.00	0.00
LOS ANGELES COUNTY WESTERN AVE GOLF COURSE (FORMERLY BOARD OF RETIREMENT OF THE LOS ANGELES COUNTY EMPLOYEES RETIREMENT		
SYSTEM) (NOW KNOWN AS LOS ANGELES CHESTER L WASH GOLF)		
LOYOLA MARYMOUNT UNIVERSITY (FORMERLY LOYOLA UNIVERSITY OF LOS ANGELES)	48.10	
TOTAL MANHATTAN BEACH, CITY OF TOTAL	1,131.20	48.10 1,131.20
MANVILLE SALES CORP (FORMERLY: JOHNS-MANVILLE SALES CORP JOHNS-MANVILLE PRODUCTS CORP MANVILLE SERVICE)	881.00	1,101.20
SOLD TO ATLANTIC RICHFIELD CO TOTAL	-881.00	0.00
MANVILLE SERVICE CORP (SEE JOHNS-MANVILLE SALES CORP)		
MARTIN BROTHERS BOX CO, INC SOLD TO SOUTHWEST STEEL ROLLING MILLS TOTAL	3.40 -3.40	0.00
MAYFLOWER NURSERIES (HERBERT SAKAYE FUKUWAI, DBA)	0.00	0.00
TOTAL MCCANDLESS, JAMES	6.70	0.00
SOLD TO SPARKLETTS DRINKING WATER CORP TOTAL	-6.70	0.00
MCDONNELL DOUGLAS CORP (FORMERLY DOUGLAS AIRCRAFT, CO INC)		
LONG TERM LEASE FROM UNITED STATES NAVY DEPARTMENT TOTAL	1.70	1.70
MOBIL OIL CORP (FORMERLY SOCONY MOBIL OIL CO)	2,570.00	1.70
SUCCESSOR TO SUPERIOR OIL CO TOTAL	26.40	2,596.40
MONETA MUTUAL WATER CO SOLD TO CITY OF TORRANCE TOTAL	916.00 -916.00	0.00
MONIZ, JOE JR SOLD TO STATE OF CALIFORNIA	2.20 -2.20	0.00
TOTAL MONTROSE CHEMICAL CORPORATION OF CALIFORNIA		0.00
SUCCESSOR TO CARSON-HARBOR VILLAGE MOBILE HOME PARK (9-28-2011) TOTAL	1.20	1.20
MORAN, RONALD E SUCCESSOR IN PART TO COLUMBIA	9.00	1.20
BROADCASTING SYSTEM, INC SOLD TO CITY OF TORRANCE	-9.00	
TOTAL MORI, ROY H AND KENJI SECOND WEST COAST BASIN JUDGMENT	5.60	0.00
SOLD TO NOZAKI, SUMIKICHI TOTAL	-2.00	3.60
MURDOCK, GEORGE R SUCCESSOR IN PART TO ISABELA J GRANZ	15.12	
SOLD IN PART TO R BARCLAY AND R A WATT SOLD IN PART TO CITY OF INGLEWOOD TOTAL	-13.75 -1.37	0.00
MYRON Z. CHLAVIN AND NETTIE DESSER TRUST AND JHD PROPERTIES, LLC		0.00
SUCCESSOR TO DESSER ENTERPRISES, INC. TOTAL	0.00	0.00
NAKANO, KIKUNO, ET AL SOLD TO DOMINGUEZ WATER CORP TOTAI	19.30 -19.30	0.00
NAVARRO, T C SOLD TO HILARIO S AND EMMA ALWAG	53.90 -53.90	0.00
TOTAL NORAIR, A DIVISION OF NORTHROP CORP (FORMERLY KNOWN AS NORTHROP AIRCRAFT, INC) (NOW KNOWN AS NORTHROP CORP)		0.00
NORMANDIE PARK SUCCESSOR TO COLLISTER, CAMERON	136.82	
SOLD TO CITY OF TORRANCE TOTAL	-136.82	0.00
NORTHROP CORP (FORMERLY KNOWN AS NORAIR, A DIV OF NORTHROP CORP)	38.15	
TOTAL NOZAKI, SUMIKICHI		38.15
SUCCESSOR IN PART TO MORI, ROY H AND KENJI SUCCESSOR IN PART TO UNITED CALIFORNIA	2.00 5.00	
	3.00	

Decem	hor	20	22
Decem	Dei	20	22

BANK		
TOTAL		7.00
OCEAN INDUSTRIES SUCCESSOR TO WATT INDUSTRIAL PROPERTIES	0.10	
(NAME CHANGE) SOLD TO LOCKHEED MARTIN CORPORATION	-0.10	
TOTAL OSBORN, EMMA J		0.00
SUCCESSOR IN PART TO ISABELA J GRANZ SOLD TO R BARCLAY AND R A WATT	32.66 -32.66	
TOTAL		0.00
OTANI, CHISATO TOTAL	0.00	0.00
PACIFIC CREST CEMETERY CO SUCCESSOR TO H S SCOTT	17.70 9.50	
SUCCESSOR TO WADA, KAORU AND SATORU TOTAL	12.20	39.40
PALOS VERDES BEGONIA FARM	0.00	57.40
SUCCESSOR TO GUS A BAUMAN TOTAL	0.00	0.00
PALOS VERDES WATER CO SOLD TO CALIFORNIA WATER SERVICE CO	999.00 -999.00	
TOTAL PARK WATER CO	160.00	0.00
SOLD TO SOUTHERN CALIFORNIA WATER	-160.00	0.00
TOTAL PARKE, ZORAIDA	1.80	0.00
SOLD TO H L PERRY TOTAL	-1.80	0.00
PASCHKE, WILLIAM JOSEPH ABANDONED WATER RIGHT	0.02 -0.02	
TOTAL	-0.02	0.00
PERRY, H L SUCCESSOR TO ZORAIDA PARKE	1.80	
SOLD TO HARRY C JENKINS TOTAL	-1.80	0.00
PHILLIPS 66 COMPANY (FORMERLY CONOCOPHIILLIPS COMPANY)	6,170.00	
TOTAL	0,170.00	6,170.00
PHILLIPS PETROLEUM CO (FORMERLY TIDEWATER OIL CO)	167.00	
SOLD TO GATX TANK STORAGE TERM CORP TOTAL	-167.00	0.00
POTHOS CORP SUCCESSOR TO INOSE ET AL	5.40	
SOLD TO EVERGREEN AMERICA CORP	-5.40	
TOTAL REHOR, JOSEPHINE P	2.20	0.00
TOTAL REIFSNYDER, JEANETTE R		2.20
(NOW KNOWN AS JEANNETTE R HEYDENBECK) RHODIA, INC		
(NOW KNOWN AS SOLVAY USA INC.)		
SUCCESSOR TO RHONE-POULENC INC RHONE-POULENE BASIC CHEMICALS CO		
SUCCESSOR TO STAUFFER CHEMICAL CO SOLD TO RHONE-POULENE INC	521.00 -521.00	
TOTAL RHONE-POULENC INC		0.00
SUCCESSOR TO RHONE-POULENC, BASIC	521.00	
CHEMICALS CO SOLD TO RHODIA, INC	-521.00	
TOTAL RICHFIELD OIL CORP		0.00
(NOW KNOWN AS ATLANTIC RICHFIELD CO) ROBINSON, B, AND ASSOCIATES		
SUCCESSOR TO JAMES K LAWLER SOLD IN PART TO HARRIS TUBE, INC	3.10 -0.70	
SOLD IN PART TO SOUTHERN CALIFORNIA	-2.40	
WATER CO TOTAL		0.00
ROCKWELL, MICHAEL L SUCCESSOR TO BANK OF AMERICA NATIONAL	0.10	
TRUST AND SAVINGS ASSOCIATION (TRUST B 1-51)		
SOLD TO LITTLE, WILLIAM TOTAL	-0.10	0.00
RODRIGUEZ, FLAVIO	6.10	0.00
SOLD TO STATE OF CALIFORNIA DISCLAIMED WATER RIGHT	-4.00 -2.10	
TOTAL ROMAN CATHOLIC ARCHBISHOP OF LOS ANGELES (HOLY	72.30	0.00
CROSS CEMETERY) TOTAL		72.30
ROLLING HILLS COUNTRY CLUB	000.00	, 2.50
SUCCESSOR TO CHANDLERS PALOS VERDES SAND AND GRAVEL CORP.	290.00	
TOTAL RUFFNER CORP		290.00
SUCCESSOR TO LOUIS M SEPULVEDA	0.70	

ABANDONED WATER RIGHT TOTAL	-0.70	0.00
RYAN AERONAUTICAL CO SOLD TO SOUTHERN CALIFORNIA WATER CO	20.20 -20.20	0.00
TOTAL SANTA FE LAND IMPROVEMENT CO SOLD TO HILLSIDE MEMORIAL PARK	39.50 -39.50	0.00
TOTAL SCANDA, JAMES AND GEORGE NASSIN	1.90	0.00
SOLD TO DONALD G HUNT TOTAL	-1.90	0.00
SCHLAEGEL, KEITH W AND OPAL B SOLD TO SIDNEY R AND CHARLOTTE W TITLE TOTAL	13.60 -13.60	0.00
SCOTT, H S SUCCESSOR TO W F BURKE AND LOIS PRICE QUITCLAIMED TO PACIFIC CREST CEMETERY CO	9.50	
TOTAL SEABACK, ALFRED D AND RUTH	-9.50 3.50	0.00
SOLD TO LESLIE R FLESH AND OR PASTERNAK, ET AL TOTAL	-3.50	0.00
SEPULVEDA, LOUIS M ACQUIRED BY RUFFNER CORP	0.70 -0.70	0.00
TOTAL SHEETS, ESTHER M		0.00
(FORMERLY CLYDE L SHEETS) (SEE DENNIS, ESTHER M SHEETS) SHELL OIL CO	4,516.00	
SUCCESSOR TO LAGERLOF, STANLEY C SOLD IN PART TO UNION OIL CO OF CAL	3.50 -1,974.00	
SOLD IN PART TO UNION OIL CO OF CAL TOTAL SHELL OIL PRODUCTS US	-1,526.00	1,019.50
SUCCESSOR TO EQUILON ENTERPRISES, LLC SOLD TO TESORO REFINING AND MARKETING	3,432.00 -3,432.00	
COMPANY TOTAL SHINODA BROTHERS, INC		0.00
SECOND WEST COAST BASIN JUDGMENT SOLD TO GARRETT CORP, THE	22.50 -22.50	
TOTAL SMITH, A H,(SAM SURBER AND FREDA SMITH) SOLD IN PART TO STATE OF CALIFORNIA	9.70 -2.60	0.00
SOLD IN PART TO GRAND LAND CO SOLD IN PART TO LA CO FLOOD CONTROL DISTRICT	-2.80 -5.70 -1.40	
TOTAL SOCONY MOBIL OIL CO		0.00
(SEE MOBIL OIL CO) SOLVAY USA INC. (NOW KNOWN AS ECO SERVICES OPERATIONS LLC)	0.00	
SOUTHERN CALIFORNIA EDISON CO SUCCESSOR TO ASSOCIATED SOUTHERN	10.40 46.70	
INVESTMENT CO TOTAL SOUTHERN CALIFORNIA WATER CO	6,265.30	57.10
SUCCESSOR TO EWING, CARMELITA ROSECRANS	91.30	
SUCCESSOR TO LOS ANGELES COUNTY WATERWORKS DIST NO 22 SUCCESSOR TO PARK WATER CO	551.00 160.00	
SUCCESSOR TO RYAN AERONAUTICAL CO SUCCESSOR TO SOUTHERN PACIFIC CO	20.20 166.00	
SUCCESSOR IN PART TO OWEN W CURTIS SUCCESSOR IN PART TO B ROBINSON AND ASSOCIATES	3.44 2.40	
SUCCESSOR TO WESTERN WATER SERVICE COMPANY	242.60	
NAME CHANGE TO GOLDEN STATE WATER COMPANY TOTAL	-7,502.24	0.00
SOUTHERN PACIFIC CO SOLD TO SO CALIFORNIA WATER CO	166.00 -166.00	
TOTAL SOUTHERN WESTERN PORTLAND CEMENT COMPANY SOLD TO CHANDLERS PALOS VERDES AND	15.00 -15.00	0.00
GRAVEL CORP TOTAL		0.00
SOUTHWEST STEEL ROLLING MILLS SUCCESSOR TO MARTIN BROTHERS BOX CO, INC	3.40	
SOLD TO COAST FOREST PRODUCTS TOTAL SPANISH AMERICAN INSTITUTE	-3.40 44.40	0.00
SPANISH AMERICAN INSTITUTE SOLD TO FUTURA INDUSTRIES, INC TOTAL	-44.40	0.00
SPARKLETTS DRINKING WATER CORP SUCCESSOR TO ANDERSON, REMBERT C, ET AL	80.50	
SUCCESSOR TO CALIFORNIA, STATE OF SUCCESSOR TO KAHLERT, ET AL SUCCESSOR TO KURTZ, GLADYS	26.10 18.90 3.50	
·	0.00	

SUCCESSOR TO MCCANDLESS, JAMES SUCCESSOR TO WECHSLER, B A	6.70 3.10	
SUCCESSOR IN PART TO KELLY PIPE CO	13.80	
SOLD TO WESTERN WATER CO TOTAL	-152.60	0.00
(NOW KNOWN AS CHEVRON U S A, INC) STAUFFER CHEMICAL CO	521.00	
SOLD TO RHONE-POULENC BASIC CHEMICALS	-521.00	
TOTAL		0.00
SUNRISE GROWERS, INC SUCCESSOR TO AMERICAN PLANT GROWERS	10.00	
INC		
SOLD TO AMERICAN PLANT GROWERS, INC TOTAL	-10.00	0.00
SUPERIOR OIL CO SUBJECT TO LONG TERM LEASE FROM	24.40	
ISABELA J GRANZ	26.40	
SOLD TO MOBIL OIL CORP TOTAL	-26.40	0.00
SWICK, PEGGY	5.50	0.00
SOLD TO HILARIO AND EMMA ALWAG TOTAL	-5.50	0.00
TESORO REFINING AND MARKETING COMPANY		
SUCCESSOR TO SHELL OIL PRODUCTS US (NOW KNOWN AS TESORO REFINING &		
MARKETING COMPANY LLC)		
TESORO REFINING & MARKETING COMPANY LLC (FORMERLY TESORO REFINING AND	3,432.00	
MARKETING COMPANY) SUCCESSOR TO ATLANTIC RICHFIELD	F 200 00	
COMPANY (6-13-2013)	5,309.00	
TOTAL TEXACO, INC		8,741.00
(NOW KNOWN AS TEXACO REFINING AND MARKETING,		
INC) TEXACO REFINING AND MARKETING, INC	3,432.00	
(FORMERLY: TEXACO, INC)		
SOLD TO EQUILON ENTERPRISES, LLC TOTAL	-3,432.00	0.00
	3.50	
SOLD TO KENICHI INOSE TOTAL	-3.50	0.00
THORPE, GREGORY SUCCESSOR IN PART TO ESTATE OF JOHN	11.80	
GRANT		
SOLD TO DOMINGUEZ WATER CORP TOTAL	-11.80	0.00
	44.00	
SUCCESSOR IN PART TO ESTATE OF JOHN GRANT	11.80	
SOLD TO HILLSIDE MEMORIAL PARK TOTAL	-11.80	0.00
TIDEWATER OIL CO		0.00
(SEE PHILLIPS PETROLEUM CO) TITLE, SIDNEY R AND CHARLOTTE W		
SUCCESSOR TO KEITH W AND OPAL B	13.60	
SCHLAEGE L SOLD TO ABC NURSERY, INC	-13.60	
TOTAL TORRANCE, CITY OF	2,519.00	0.00
SUCCESSOR TO BARCLAY HOLLANDER CORP	2,519.00	
SUCCESSOR TO BARCLAY, RICHARD AND WATT, R A	59.96	
SUCCESSOR TO BELVIDERE MUTUAL WATER	33.40	
CO SUCCESSOR TO DENNIS, ESTHER M SHEETS	5.50	
SUCCESSOR TO ALCAST FOUNDRY ET AL SUCCESSOR TO GONZALES, GABRIELA AND	7.20 34.30	
MARIA R		
SUCCESSOR TO JONES, ANNA MAE SUCCESSOR TO MONETA WATER CO	50.20 916.00	
SUCCESSOR TO MORAN, RONALD E	9.00	
SUCCESSOR TO NORMANDIE PARK SUCCESSOR TO TORRANCE UNIFIED SCHOOL	136.82 59.40	
DISTRICT SUCCESSOR TO UNITED STATES STEEL CORP	1,791.00	
SUCCESSOR TO WATT, R A, INC	13.75	
TOTAL TORRANCE SAND AND GRAVEL CORP		5,638.86
SUCCESSOR TO WESTON INVESTMENT CO	184.00	
SOLD TO CHANDLERS PALOS VERDES SAND AND GRAVEL CORP	-184.00	
TOTAL		0.00
TORRANCE UNIFIED SCHOOL DISTRICT SUCCESSOR TO HILARIO S AND EMMA ALWAG	59.40	
SOLD TO CITY OF TORRANCE TOTAL	-59.40	0.00
TOSCO CORP		0.00

SUCCESSOR TO UNION OIL CO OF CALIF MERGED INTO CONOCOPHILLIS COMPANY	6,170.00 6,170.00	
TOTAL	-,	0.00
TUNE, MATES, ET AL SUCCESSOR TO JOSEPHINE WATKINSON	3.10	
SOLD TO B A WECHSLER	-3.10	
TOTAL UNION NURSERY, INC		0.00
SECOND WEST COAST BASIN JUDGMENT	4.70	
SOLD TO CENTURY BUILDERS TOTAL	-4.70	0.00
UNION OIL CO OF CALIFORNIA	2,670.00	0.00
SUCCESSOR IN PART TO SHELL OIL CO SUCCESSOR IN PART TO SHELL OIL CO	1,974.00	
SOLD TO TOSCO CORP	1,526.00 -6,170.00	
TOTAL		0.00
UNITED CALIFORNIA BANK SUCCESSOR TO BALLMAN, ROSEMARY N	7.00	
SOLD TO A B C NURSERY, INC	-2.00	
SOLD TO NOZAKI, SUMIKICHI TOTAL	-5.00	0.00
UNITED STATES NAVY DEPARTMENT	1.70	0.00
LONG TERM LEASE TO MCDONNELL DOUGLAS CORP PER JUDGEMENT	-1.70	
TOTAL		0.00
UNITED STATES STEEL CORP SOLD TO TORRANCE, CITY OF	1,791.00 -1,791.00	
TOTAL	-1,791.00	0.00
VERBURG, WILLIAM AND CLARA B SOLD TO ABC NURSERY, INC	6.70	
TOTAL	-6.70	0.00
VUKELICH MIKE, JR.	40.00	
SUCCESSOR TO AMERICAN PLANT GROWERS, INC.	10.00	
TOTAL	40.00	10.00
WADA, KAORU AND SATORU SOLD TO PACIFIC CREST CEMETERY CO	12.20 -12.20	
TOTAL	12.20	0.00
WATKINSON, JOSEPHINE	3.10	
SOLD TO MATES TUNE, ET AL TOTAL	-3.10	0.00
WATSON LAND CO	42.60	0.00
SUCCESSOR IN PART TO DOMINGUEZ WATER CORP	37.60	
TOTAL WATT INDUSTRIAL PROPERTIES		80.20
SUCCESSOR TO WILLIAM LITTLE	0.10	
NAME CHANGE TO OCEAN INDUSTRIES TOTAL	-0.10	0.00
WATT, R A, INC		0.00
SUCCESSOR TO NED EWING, ET AL SUCCESSOR IN PART TO ISABELA J GRANZ	6.50	
ESTATE	13.75	
SUCCESSOR IN PART TO JOUGHIN TORRANCE RANCH	55.35	
SOLD TO DOMINGUEZ WATER CORP	-61.85	
SOLD TO CITY OF TORRANCE TOTAL	-13.75	0.00
WECHSLER, B A		0.00
SUCCESSOR TO MATES TUNE, ET AL SOLD TO SPARKLETTS DRINKING WATER	3.10 -3.10	
CORP	-3.10	
TOTAL WESTERN WATER CO		0.00
SUCCESSOR TO FLETCHER OIL AND REFINING CO	90.00	
SUCCESSOR TO SPARKLETTS DRINKING	152.60	
	-242.60	
WATER CORP SOLD TO WESTERN WATER SERVICES CO		0.00
SOLD TO WESTERN WATER SERVICES CO TOTAL		
SOLD TO WESTERN WATER SERVICES CO	242.60	
SOLD TO WESTERN WATER SERVICES CO TOTAL WESTERN WATER SERVICES CO * SUCCESSOR TO WESTERN WATER CO. SOLD TO SOUTHERN CALIFORNIA WATER	242.60 -242.60	0.00
SOLD TO WESTERN WATER SERVICES CO TOTAL WESTERN WATER SERVICES CO * SUCCESSOR TO WESTERN WATER CO.		0.00
SOLD TO WESTERN WATER SERVICES CO TOTAL WESTERN WATER SERVICES CO * SUCCESSOR TO WESTERN WATER CO. SOLD TO SOUTHERN CALIFORNIA WATER COMPANY WESTON INVESTMENT CO SOLD TO TORRANCE SAND AND GRAVEL	-242.60	0.00
SOLD TO WESTERN WATER SERVICES CO TOTAL WESTERN WATER SERVICES CO * SUCCESSOR TO WESTERN WATER CO. SOLD TO SOUTHERN CALIFORNIA WATER COMPANY WESTON INVESTMENT CO	-242.60 184.00	0.00
SOLD TO WESTERN WATER SERVICES CO TOTAL WESTERN WATER SERVICES CO * SUCCESSOR TO WESTERN WATER CO. SOLD TO SOUTHERN CALIFORNIA WATER COMPANY WESTON INVESTMENT CO SOLD TO TORRANCE SAND AND GRAVEL CORP TOTAL WISEBURN SCHOOL DISTRICT	-242.60 184.00	0.00
SOLD TO WESTERN WATER SERVICES CO TOTAL WESTERN WATER SERVICES CO * SUCCESSOR TO WESTERN WATER CO. SOLD TO SOUTHERN CALIFORNIA WATER COMPANY WESTON INVESTMENT CO SOLD TO TORRANCE SAND AND GRAVEL CORP TOTAL	-242.60 184.00 -184.00	
SOLD TO WESTERN WATER SERVICES CO TOTAL WESTERN WATER SERVICES CO * SUCCESSOR TO WESTERN WATER CO. SOLD TO SOUTHERN CALIFORNIA WATER COMPANY WESTON INVESTMENT CO SOLD TO TORRANCE SAND AND GRAVEL CORP TOTAL WISEBURN SCHOOL DISTRICT TOTAL WOODMAN, KATHERINE P (SEE FRED A JUNGQUIST)	-242.60 184.00 -184.00 8.20	0.00
SOLD TO WESTERN WATER SERVICES CO TOTAL WESTERN WATER SERVICES CO * SUCCESSOR TO WESTERN WATER CO. SOLD TO SOUTHERN CALIFORNIA WATER COMPANY WESTON INVESTMENT CO SOLD TO TORRANCE SAND AND GRAVEL CORP TOTAL WISEBURN SCHOOL DISTRICT TOTAL WOODMAN, KATHERINE P	-242.60 184.00 -184.00	0.00
SOLD TO WESTERN WATER SERVICES CO TOTAL WESTERN WATER SERVICES CO * SUCCESSOR TO WESTERN WATER CO. SOLD TO SOUTHERN CALIFORNIA WATER COMPANY WESTON INVESTMENT CO SOLD TO TORRANCE SAND AND GRAVEL CORP TOTAL WISEBURN SCHOOL DISTRICT TOTAL WOODMAN, KATHERINE P (SEE FRED A JUNGQUIST) ZEIGLER, MAXWELL T	-242.60 184.00 -184.00 8.20	0.00 8.20

* WESTERN WTR. SERV.CO. - PARTY WITH ZERO AR FOR THE DURATION OF LONG-TERM LEASE AGREEMENT WITH CHEVRON (ENDED JUNE 30, 2013)

Appendix C

Parties to the Amended Judgment and Water Rights Holders

as of

June 2022

ABC Nursery, Inc Aqua Capital Management LP Asahi Fancy Koi, Inc. Atlantic Richfield Company Automation Industries, Inc. CBS, Inc. **California Water Service Company (Hermosa Redondo) California Water Service Company (Dominguez)** California Water Service Company (Hawthorne Lease) **Carson-Harbor Village Mobile Home Park Carson-Madrona Company Century Builders Chandler's Palos Verdes Sand & Gravel Company Chevron USA, Inc Coastline Church of Christ** Curtis, Owen W. Delaney, Golda, Estate of El Segundo, City of Engelsma, Susan Trust **Evergreen America Corp.** Fujimoto, S.R., S.T. & J.K. Gillingham, Florence R., et al. **Golden State Water Company** Hawthorne, City of **Hillside Memorial Park** Hollywood Park Land Company, LLC Honeywell International, Inc. Honold, Kristin Brandsma Hughes Aircraft Company International Plant Growers Inc. Inglewood, City of Inglewood Park Cemetery **Kinder Morgan Liquids Terminals, LLC** Leuzinger, Emma L. Estate of **Lockheed Martin Corporation** Lomita, City of Water System Long Beach, City of Lopes, Frank Los Angeles, City of Los Angeles County Parks & Recreation Los Angeles County Sanitation District 2

Loyola Marymount University Manhattan Beach, City of **Mayflower Nurseries McDonnell Douglas Corporation Torrance Refining Co. Montrose Chemical Corporation** Mori, Roy H. and Kenji Myron Z. Chlavin & Nettie Desser Trust & JHD Pr. Northrop Corporation Nozaki, Sumikichi Ocean Industries Pacific Crest Cemetery Company Palos Verdes Begonia Farm Phillips 66 Company Rehor, Josephine P. **Eco Services Operation, LLC Rolling Hills Country Club Rolling Hills Vista Roman Catholic Archbishop of Los Angeles** Shell Oil Company Southern California Edison Company **Tesoro Refining and Marketing Company** Torrance, City of Vukelich, Mike Jr. Water Replenishment District Watson Land Company West Basin Municipal Water District Western Water Service Company Wiseburn School District Zeigler, Maxwell T.

Water Rights Holders are in **bold.**

Appendix D

Erratum of West Coast Basin Watermaster Annual Report

for July 1, 2020- June 30, 2021

Report Page No.	Original Text [Error Type]	Correction
15	Table 1- Pacific Crest Cemetery Total Pumping 2020-2021: 46.26 [Pumper Correction]	Table 1- Pacific Crest Cemetery Total Pumping 2020-2021: 39.02
22	Replenishment Operations- Administrative Year 2020-2021: 68,979 [Total did not include water from the ARC facility]	Replenishment Operations- Administrative Year 2020-2021: 79,831
37	Appendix A- Pacific Crest Cemetery Groundwater Extraction for June 2021: 13.09 AF Total Extraction: 46.26 [Pumper Correction]	Appendix A- Pacific Crest Cemetery Groundwater Extraction for June 2021: 5.85 AF Total Extraction: 39.02
23	Table 17- Imported Water Use Administrative Year2020-2021Torrance, City of: 4,369Total Imported Water: 127,098[Data Error]	Table 17- Imported Water Use Administrative Year 2020-2021 Torrance, City of: 14,341 Total Imported Water: 137,070