

# REGIONAL GROUNDWATER MONITORING REPORT WATER YEAR 2010-2011

Central and West Coast Basins Los Angeles County, California



## Cover

WRD was presented with the 2011 Groundwater Protection Award by the National Groundwater Association for its Regional Groundwater Monitoring Program.

# REGIONAL GROUNDWATER MONITORING REPORT CENTRAL BASIN AND WEST COAST BASIN LOS ANGELES COUNTY, CALIFORNIA WATER YEAR 2010-2011

## Water Replenishment District of Southern California 4040 Paramount Boulevard Lakewood, California 90712

(562) 921-5521

Division 2 Robert Katherman, Director Division 3 Lillian Kawasaki, Vice Presiden Division 4 Sergio Calderon, Treasurer	
,	
Division 4 Spraio Caldaran Transpurar	t
Division 4 Sergio Calucion, Treasurer	
Division 5 Albert Robles, President	

Robb Whitaker General Manager

Anthony La Assistant General Manager Ted Johnson Chief Hydrogeologist

#### Prepared by:

Tony Kirk Hydrogeologist Mat Kelliher Hydrogeologist

Benny Chong Associate Hydrogeologist Peter Piestrzeniewicz Assistant Hydrogeologist

Jason Weeks Senior Engineer

Phuong Ly Water Quality Specialist Everett Ferguson, Jr. Senior Hydrogeologist

#### **MARCH 2012**

#### **Executive Summary**

The Water Replenishment District of Southern California (WRD or the District) was formed in 1959 to manage the groundwater replenishment and groundwater quality activities for 4 million people in 43 cities that overlie the Central Basin and West Coast Basin (CBWCB) in southern Los Angeles County. These basins currently supply about 40 percent of the water used by the population in the region. Our mission is to protect and preserve high-quality groundwater in the basins through innovative, cost-effective, and environmentally sensitive management practices for the benefit of residents and businesses of the CBWCB.

WRD has been monitoring the CBWCB for over 50 years, and this year's annual report presents the most comprehensive information to date due to our growing network of aquifer-specific monitoring wells and in-depth water quality analysis. The Regional Groundwater Monitoring Program currently consists of a network of nearly 300 monitoring wells at over 50 locations throughout the District. To that end, WRD has a dedicated Board and staff that engage in year-round activities to closely monitor groundwater conditions. The District performs extensive collection, analysis, and reporting of groundwater data to ensure proper resource management. The publication of this Regional Groundwater Monitoring Report (RGWMR) is one result of these efforts, which presents information on groundwater levels and groundwater quality for the previous water year which runs from October 1 through September 30 of each year. This current report is for water year 2010-11. Detailed information is presented in the body of the report with a summary below:

#### **Groundwater Levels**

Groundwater levels increased over most of the Central Basin during water year 2010-11. Water levels increased in the Montebello Forebay area up to 31 feet and up to 100 feet in the Long Beach area. Water levels increased 5 to 10 feet across the Los Angeles Forebay area and most of the Central Basin Pressure Area. Water levels were generally stable across the West Coast Basin during water year 2010-11. Water levels decreased up to 3

feet in the Carson, and Dominguez Gap areas and along the West Coast Basin barrier. Water levels increased up to 6 feet in the Gardena, Inglewood, and Lomita areas.

#### **Groundwater Quality**

Annually, WRD collects nearly 500 groundwater samples from its monitoring well network and analyzes them for over 100 water quality constituents to produce nearly 60,000 individual data points to help track the water quality in the basins. By analyzing and reviewing the results on a regular basis, any new or growing water quality concerns can be identified and managed effectively.

The results of this monitoring and analysis include data tables, water quality maps, and graphs of trends which are presented in Chapter 3 of this report. Overall, the groundwater in the CBWCB continues to be of high quality, suitable for potable and non-potable uses, and continues to meet our high standards. There are localized areas of marginal to poor water quality that go untapped or may require treatment prior to use. The causes of these lesser quality areas can be from natural or human sources. WRD will continue to focus on these areas to monitor trends and look for ways to mitigate any contamination that makes the groundwater unsuitable for use.

Analysis for this report uses maps and trend graphs to focus on ten key water quality constituents to represent overall groundwater quality in the basins, including total dissolved solids (TDS), iron, manganese, nitrate, chloride, trichloroethylene (TCE), tetrachloroethylene (PCE), arsenic, perchlorate, and hexavalent chromium. TDS, where elevated, is typically present along with chloride as an indicator of historic seawater intrusion. The most prevalent water quality issue in the CBWCB is manganese, a naturally occurring contaminant that requires treatment prior to delivery as drinking water. TCE and PCE, volatile organic contaminants that can leak into groundwater from industrial and commercial facilities, have also impacted wells in the District and are closely monitored. WRD is also currently investigating perchlorate and hexavalent chromium, emerging contaminants of concern.

#### **Upcoming Activities and Challenges Ahead**

WRD remains committed to its statutory charge to protect and preserve the groundwater resources in the CBWCB. To that end, WRD will be installing additional monitoring wells in the upcoming year to enhance its monitoring well network and will perform other projects and programs to meet this charge. One of the biggest challenges currently facing the District is the rising cost of imported water and its unavailability for groundwater replenishment. The District seeks to eliminate this reliance on imported water for replenishment and looks to expand its use of local sources including storm water and recycled water. We call this initiative our Water Independence Now (WIN) program – a program designed to ensure a reliable source of replenishment water to keep the groundwater basins useable and of high quality for all the groundwater users in the WRD service area.

WRD will continue to use the data generated by the RGWMP along with WRD's geographic information system (GIS) capabilities to address current and upcoming issues related to water quality and groundwater replenishment in the CBWCB. WRD staff will be working on refining the hydrogeologic conceptual model of the CBWCB using data from the RGWMP and other data to improve the framework for understanding the dynamics of the groundwater system and use as a planning tool. WRD will continue to be proactively involved in the oversight of the most significant contaminated sites that threaten CBWCB groundwater resources and will continue to fund the Safe Drinking Water Program to address impacted groundwater. WRD will meet with other stakeholders and the Regional Water Quality Control Board to prepare a Salt / Nutrient Management Plan for the CBWCB.

WRD will continue efforts under its Groundwater Contamination Prevention Program in order to minimize or eliminate threats to groundwater supplies. This includes continued organization of the Central and West Coast Basin Groundwater Contamination Forum with key stakeholders including the Environmental Protection Agency, Department of Toxic Substances Control, Los Angeles Regional Water Quality Control Board,

California Department of Public Health, United States Geological Survey, and various cities resulting in a list of high-priority contaminated groundwater sites within the District. Currently, the list includes approximately 46 sites across the CBWCB.

On November 4, 2009 the State Legislature amended the Water Code with SBx7-6, which mandates a statewide groundwater elevation monitoring program to track seasonal and long-term trends in groundwater elevations in California's groundwater basins. In accordance with this amendment to the Water Code, California Department of Water Resources (DWR) developed the California Statewide Groundwater Elevation Monitoring (CASGEM) program. In October 2011 WRD was assigned to be the Designated Monitoring Entity (DME) responsible for collecting and reporting CBWCB groundwater level data to CASGEM. Through the RGWMP, WRD will continue to collect CBWCB groundwater level data, track seasonal and long-term trends and provide data to the CASGEM program.

Further information may be obtained at the WRD web site at <a href="http://www.wrd.org">http://www.wrd.org</a>, or by calling WRD at (562) 921-5521. WRD welcomes any comments or suggestions to this Regional Groundwater Monitoring Report.

# TABLE OF CONTENTS

# Glossary

Glossary of Acronyms Used in Report (following Table of Contents)	.G-1
Section 1	
Introduction	
1.1 Background of the Regional Groundwater Monitoring Program  1.2 Conceptual Hydrogeologic Model  1.3 GIS Development and Implementation  1.4 Scope of Report	1-3 1-4
Section 2	
Groundwater Levels	
2.1 Groundwater Elevation Contours 2.2 Change in Groundwater Levels 2.3 Groundwater Level Hydrographs 2.4 Groundwater Levels in the Montebello Forebay 2.5 Groundwater Levels in the Los Angeles Forebay 2.6 Groundwater Levels in the Central Basin Pressure Area 2.7 Groundwater Levels in the West Coast Basin	2-2 2-2 2-3 2-4
Section 3 Groundwater Quality	
Groundwater Quanty	
3.1 Quality of Groundwater	3-2
3.1.1 Total Dissolved Solids	. 3-3
3.1.2 Iron	
3.1.3 Manganese	
3.1.4 Nitrate	
3.1.5 Chloride	
3.1.7 Tetrachloroethylene (PCE)	
3.1.8 Arsenic	
3.1.9 Perchlorate	
3.1.10 Hexavalent Chromium	.3-11
3.2 Quality of Replenishment Water	
3.2.1 Quality of Imported Water	
3.2.2 Quality of Recycled Water	3-13

3.2.3 3.3	Quality of Stormwater			
	Section 4 Summary of Findings			
Summary	of Findings4-1			
	Section 5			
	Future Activities			
Future Ac	etivities5-1			
	Section 6			
	References			
Reference	es			
List of Tables				
Table 1.1	Construction Information for WRD Nested Monitoring Wells			
Table 2.1	Groundwater Elevations, Water Year 2010 – 2011			
Table 3.1	Central Basin Water Quality Results, Regional Groundwater			
Table 3.2	Monitoring –Water Year 2010 – 2011 West Coast Basin Water Quality Results, Regional Groundwater			
1 autc 3.2	Monitoring – Water Year 2010 – 2011			
Table 3.3	Quality of Replenishment Water			
Table 3.4	Major Mineral Water Quality Groups			
List of Figures				
	List of Figures			
Figure 1.1	Water Replenishment District of Southern California			
Figure 1.2	<u> </u>			
Figure 1.3	•			
-				
-				
-				
-	· · · · · · · · · · · · · · · · · · ·			
Figure 1.5 Figure 1.5 Figure 2.1 Figure 2.2 Figure 2.3	Idealized Geologic Cross Section AA' Idealized Geologic Cross Section BB' Groundwater Elevation Contours, Fall 2011 Changes in Groundwater Levels, Fall 2010 – Fall 2011			

Figure 2.4	Water Levels in WRD Key Nested Monitoring Well – Huntington Park #1
Figure 2.5	Water Levels in WRD Key Nested Monitoring Well – Willowbrook #1
Figure 2.6	Water Levels in WRD Key Nested Monitoring Well – Long Beach #6
Figure 2.7	Water Levels in WRD Key Nested Monitoring Well – PM-4 Mariner
Figure 2.8	Water Levels in WRD Key Nested Monitoring Well – Carson #1
Figure 3.1	TDS Concentrations in Groundwater: WRD Nested Monitoring Wells, Water Year 2010 – 2011
Figure 3.2	TDS Concentrations in Groundwater From Production Wells
Figure 3.3	TDS in WRD Key Nested Monitoring Well – Rio Hondo #1
Figure 3.4	TDS in WRD Key Nested Monitoring Well – Huntington Park #1
Figure 3.5	TDS in WRD Key Nested Monitoring Well – Willowbrook #1
Figure 3.6	TDS in WRD Key Nested Monitoring Well – Long Beach #6
Figure 3.7	TDS in WRD Key Nested Monitoring Well – PM-4 Mariner
Figure 3.8	TDS in WRD Key Nested Monitoring Well – Carson #1
Figure 3.9	Iron Concentrations in Groundwater: WRD Nested Monitoring Wells, Water Year 2010 – 2011
Figure 3.10	Iron Concentrations in Groundwater From Production Wells
Figure 3.11	Manganese Concentrations in Groundwater: WRD Nested Monitoring Wells, Water Year 2010 – 2011
Figure 3.12	Manganese Concentrations in Groundwater From Production Wells
Figure 3.13	Nitrate Concentrations in Groundwater: WRD Nested Monitoring Wells, Water Year 2010 – 2011
Figure 3.14	Nitrate Concentrations in Groundwater From Production Wells
Figure 3.15	Chloride Concentrations in Groundwater: WRD Nested Monitoring Wells, Water Year 2010 – 2011
Figure 3.16	Chloride Concentrations in Groundwater From Production Wells
Figure 3.17	TCE Concentrations in Groundwater: WRD Nested Monitoring Wells, Water Year 2010 – 2011
Figure 3.18	TCE Concentrations in Groundwater From Production Wells
Figure 3.19	PCE Concentrations in Groundwater: WRD Nested Monitoring Wells, Water Year 2010 – 2011
Figure 3.20	PCE Concentrations in Groundwater From Production Wells
Figure 3.21	Arsenic Concentrations in Groundwater: WRD Nested Monitoring Wells, Water Year 2010 – 2011
Figure 3.22	Arsenic Concentrations in Groundwater From Production Wells
Figure 3.23	Perchlorate Concentrations in Groundwater: WRD Nested Monitoring Wells, Water Year 2010 – 2011
Figure 3.24	Perchlorate Concentrations in Groundwater From Production Wells
Figure 3.25	Hexavalent Chromium Concentrations in Groundwater: WRD Nested Monitoring Wells, Water Year 2010 – 2011
Figure 3.26	Hexavalent Chromium Concentrations in Groundwater From Production Wells

#### GLOSSARY OF ACRONYMS

ASR Aquifer Storage and Recovery
AWTF Advanced Water Treatment Facility
AWWA American Water Works Association

BGS Below Ground Surface

CASGEM California Statewide Groundwater Elevation Monitoring
CDPH California Department of Public Health (formerly California

Department of Health Services)

CSDLAC County Sanitation Districts of Los Angeles County

CBWCB Central Basin and West Coast Basin

DBMS Database Management System
DME Designated Monitoring Entity

DTSC California Department of Toxic Substances Control

DWR State Department of Water Resources

EPA U.S. Environmental Protection Agency

ESR Engineering Survey and Report

GIS Geographic Information System
GPS Global Positioning System

LACDHS Los Angeles County Department of Health Services
LACDPW Los Angeles County Department of Public Works
LARWQCB Los Angeles Regional Water Quality Control Board

LAX Los Angeles International Airport

MCL Maximum Contaminant Level

mg/L Milligrams per Liter μg/L Micrograms per Liter

MWD Metropolitan Water District of Southern California

NDMA N-Nitrosodimethylamine

NL Notification Level

OEHHA Office of Environmental Health Hazard Assessment

PCE Perchloroethylene or Tetrachloroethylene

PHG Public Health Goal

RGWMP Regional Groundwater Monitoring Program RGWMR Regional Groundwater Monitoring Report

#### RL Response Level

## **GLOSSARY OF ACRONYMS (continued)**

SAT Soil Aquifer Treatment

SWRCB State Water Resources Control Board

TCE Trichloroethylene

TDS Total Dissolved Solids

TITP Terminal Island Treatment Plant

TOC Total Organic Carbon

UCRM Unregulated Chemicals Requiring Monitoring

USGS United States Geological Survey

VOC Volatile Organic Compounds

WBMWD West Basin Municipal Water District

WIN Water Independence Now

WRD Water Replenishment District of Southern California

WRP Water Reclamation Plant

WY Water Year (October 1 – September 30)

#### **SECTION 1**

#### INTRODUCTION

The Water Replenishment District of Southern California (WRD or the District) manages groundwater replenishment and water quality activities for the Central Basin and West Coast Basin (CBWCB) in southern Los Angeles County (**Figure 1.1**). Our mission is to protect and preserve high-quality groundwater in the basins through innovative, cost-effective, and environmentally sensitive management practices for the benefit of residents and businesses of the CBWCB.

As part of accomplishing this mission, WRD maintains a thorough and current understanding of groundwater conditions in the CBWCB and strives to predict and prepare for future conditions. This is achieved through groundwater monitoring, modeling, and planning, which provide the necessary information to determine the "health" of the basins. This information in turn provides WRD, the pumpers in the District, other interested stakeholders, and the public with the knowledge necessary for responsible water resources planning and management.

# 1.1 BACKGROUND OF THE REGIONAL GROUNDWATER MONITORING PROGRAM

Since its formation in 1959, WRD has been actively involved in groundwater replenishment, water quality monitoring, contamination prevention, data management, and data publication. Historical over pumping of the CBWCB caused overdraft, seawater intrusion and other groundwater management problems related to supply and quality. Adjudication of the basins in the early 1960s set a limit on allowable groundwater production in order to control the over pumping. Concurrent with adjudication, WRD was formed to address issues of groundwater recharge and groundwater quality. The Regional Groundwater Monitoring Program (RGWMP) is an important District program which tracks water levels and water quality in the CBWCB to ensure the usability of this groundwater reservoir.

Prior to 1995, WRD relied heavily upon groundwater monitoring data collected, interpreted, and presented by other entities such as the Los Angeles County Department of Public Works (LACDPW), the California Department of Water Resources (DWR), and the private sector for understanding basin conditions. However, these data were collected primarily from production wells, which are typically screened across multiple aquifers to maximize water inflow. The result is a mixing of the waters from the different aquifers connected by a single well casing, causing an averaging of water levels and water quality.

In order to obtain more accurate data for specific aquifers from which to infer localized water level and water quality conditions, depth-specific (nested) monitoring wells that tap discrete aquifer zones are necessary. **Figure 1.2** illustrates the capabilities of nested monitoring wells to assess individual aquifers compared to typical production wells.

Data are generally provided for a water year, which occurs from October 1 to the following September 30. During water year 1994-95, WRD and the United States Geological Survey (USGS) began a cooperative study to improve the understanding of the geohydrology and geochemistry of the CBWCB. The initial study was documented in USGS Water Resources Investigations Report 03-4065, *Geohydrology, Geochemistry and Ground-Water Simulation-Optimization of the Central Basin and West Coast Basin, Los Angeles County, California* (Reichard et al. 2003). This study was the nucleus of the ongoing Regional Groundwater Monitoring Program. In addition to compiling existing available data, this study recognized that the sampling of production wells did not adequately characterize the layered multiple aquifer systems of the CBWCB. The study focused on new data collection through drilling and construction of nested groundwater monitoring wells and conducting depth-specific water quality monitoring.

**Figure 1.3** shows the locations of wells in the resultant WRD nested monitoring well network. Currently, WRD has nearly 300 wells at over 50 locations. A listing and construction details for the WRD wells are presented in **Table 1.1.** WRD and the USGS are currently expanding the nested monitoring well network. Three new wells are

scheduled to be completed in 2012, with an additional deep well scheduled for late 2012 or 2013. These wells will fill current data gap areas and address significant groundwater management issues.

An Annual Report on the Results of Water Quality Monitoring (Annual Report) was published by WRD each year for water years 1972-73 through 1994-95, and was based on a basinwide monitoring program outlined in the Report on Program of Water Quality Monitoring (Bookman-Edmonston Engineering, Inc., January 1973). The latter report recommended a substantial expansion of the then-existing program, particularly the development of a detailed and intensive program of monitoring the quality of groundwater in the Montebello Forebay. The Regional Groundwater Monitoring Program was designed to serve as an expanded, more representative basinwide monitoring program for the CBWCB. This Regional Groundwater Monitoring Report is published in lieu of the previous Annual Reports.

#### 1.2 CONCEPTUAL HYDROGEOLOGIC MODEL

As described above, the RGWMP changes the focus of groundwater monitoring efforts in the CBWCB from production wells with averaged groundwater level and groundwater quality information, to a layered multiple aquifer system with individual zones of groundwater quality and groundwater levels. WRD views each aquifer as a significant component of the groundwater system and recognizes the importance of the interrelationships between water-bearing zones. The most accepted hydrogeologic description of the basin and the names of water-bearing zones were provided in California Department of Water Resources, *Bulletin No. 104: Planned Utilization of the Ground Water Basins of the Coastal Plain of Los Angeles County, Appendix A – Ground Water Geology* (DWR, 1961). WRD generally follows the naming conventions of this report (Bulletin 104), redefining certain aspects when new data become available.

The locations of idealized geologic cross-sections AA' and BB' through the CBWCB are shown on **Figure 1.3**. Cross-sections AA' and BB' are presented on **Figures 1.4** and **1.5**, respectively. These cross-sections are modified versions of cross-sections presented in

Bulletin 104 as well as recent data from the RGWMP, and illustrate a simplified aquifer system in the CBWCB. The main potable production aquifers are shown, including the deeper Lynwood, Silverado, and Sunnyside aquifers of the lower Pleistocene San Pedro Formation. Other shallower aquifers, which locally produce potable water, include the Gage and Gardena aquifers of the upper Pleistocene Lakewood Formation. Also shown on the geologic sections are the aquitards separating aquifers. Throughout this report the aquifers shown on the geologic sections are referred to as discrete groundwater zones. Many references are made to the Silverado aquifer which is typically the main producing aquifer in the CBWCB. Substantial production can come from the Lynwood and Sunnyside aquifers as well.

#### 1.3 GIS DEVELOPMENT AND IMPLEMENTATION

WRD uses a sophisticated Geographic Information System (GIS) as a tool for CBWCB groundwater management. Much of the GIS was compiled during the WRD/USGS cooperative study. The GIS links spatially-related information (e.g., well locations, geologic features, cultural features, contaminated sites) to data on well production, water quality, water levels, and replenishment amounts. WRD uses industry standard ArcGIS® software for data analysis and preparation of spatially-related information (maps and graphics tied to data). WRD utilizes Global Positioning System (GPS) technology to survey the locations of basinwide production wells, nested monitoring wells and other geographic features for use in the GIS database.

WRD is constantly updating the GIS with new data and newly-acquired archives of data acquired by staff or provided by pumpers and other agencies. The GIS is a primary tool for WRD and other water-related agencies to more accurately track current and past use of groundwater, track groundwater quality, and project future water demands, thus allowing improved management of the basins.

In early 2003, WRD completed the development of its Internet-based GIS and Interactive Well Search Tool, which was made available to the public for access to CBWCB groundwater information. WRD's Internet-based GIS can be accessed through our GIS

web site at <a href="http://gis.wrd.org">http://gis.wrd.org</a>. The web site provides the public with access to much of the water level and water quality data contained in this report. The well information can be accessed through interactive map or text searches and the results can be displayed in both tabular and graphical formats.

#### 1.4 SCOPE OF REPORT

This report updates information on groundwater conditions in the CBWCB for water year 2010-11, and discusses the status of the RGWMP. Section 1 provides an overview of WRD and its RGWMP. Section 2 discusses groundwater levels for water year 2010-11. Section 3 presents water quality data for the WRD nested monitoring wells, basinwide production wells, and replenishment water. Section 4 summarizes the findings of this report. Section 5 describes future regional groundwater monitoring and related activities. Section 6 lists the references used in this report. Tables and figures are presented at the end of the report. WRD Regional Groundwater Monitoring Reports can be viewed online and can be downloaded in PDF format from the WRD web site at <a href="http://www.wrd.org">http://www.wrd.org</a>.

#### **SECTION 2**

#### **GROUNDWATER LEVELS**

Groundwater levels are an indication of the amount of groundwater in the basins. The levels indicate areas of recharge and discharge from the basins. They suggest which way the groundwater is moving so that recharge water or contaminants can be tracked. WRD uses groundwater levels to determine when additional replenishment water is required and to calculate groundwater storage changes. Groundwater levels can also be used to demonstrate possible source areas for seawater intrusion or show the effectiveness of seawater barrier injection wells.

WRD tracks groundwater levels throughout the year by measuring the depth to water in monitoring wells and production wells located throughout the CBWCB. **Table 2.1** presents groundwater level measurements collected from the District's nested monitoring wells during water year 2010-11. In order to capture the daily and seasonal variations in water levels, WRD has installed automatic data-logging equipment in numerous wells to collect water levels daily. WRD also obtains water level data from cooperating entities such as the pumpers, DWR, and LACDPW, who collect water levels from their wells. These data are entered into WRD's GIS water level database for archiving and analysis.

From the water level database, a groundwater elevation contour map, change in groundwater level map, and groundwater elevation hydrographs for key wells are prepared to illustrate the current and historical groundwater conditions in the basins. These are presented and explained in the following sections.

#### 2.1 GROUNDWATER ELEVATION CONTOURS

**Figure 2.1** is a contour map showing the groundwater elevations measured across the CBWCB in the deeper, main producing aquifers. The levels were measured at the end of the water year during Fall 2011. The Fall Contour Map shows that in the Central Basin, the highest water levels are in the Montebello Forebay; water levels decrease to the south

and west towards the Long Beach area, the Newport-Inglewood Uplift, and the Los Angeles Forebay, respectively.

In the West Coast Basin, water levels are highest along the West Coast Basin Barrier Injection Project, and decrease to the east where they are at their lowest elevation in Gardena between the Charnock Fault and Newport-Inglewood Uplift, both of which are geologic structural features restricting groundwater flow.

#### 2.2 CHANGES IN GROUNDWATER LEVELS

The results of groundwater level changes observed over the water year are illustrated in **Figure 2.2**, which is a groundwater level change map. Groundwater levels increased significantly over most of the Central Basin during water year 2010-11. Water levels increased up to 31 feet in the unconfined Montebello Forebay, and about 5 to 10 feet across the unconfined Los Angeles Forebay and most of the Central Basin Pressure Area. Groundwater levels increased up to 100 feet in the Long Beach Pressure Area. The reasons for these increases were a wet winter of 2010-11, availability of imported water, and reduced pumping, especially by the City of Long Beach as a result of WRDs in-lieu replenishment program. In the West Coast Basin water levels were generally stable over water year 2010-11. Water levels decreased up to 3 feet along the West Coast Basin Barrier and in the Carson and Dominguez Gap areas. Water levels increased in the Gardena, Inglewood, and Lomita areas up to 6 feet.

#### 2.3 GROUNDWATER LEVEL HYDROGRAPHS

WRD also uses hydrographs to track the changes in water levels in wells over time. Hydrographs reveal the seasonal fluctuations of water levels caused by variations in natural and artificial recharge, and the effects of pumping and other basin discharge. Historical hydrographs of water level data going back to the 1930s and 1940s in the Montebello Forebay, Los Angeles Forebay, Central Basin Pressure Area, and West Coast Basin are presented in the WRD Engineering Survey and Report (ESR). The ESR hydrographs illustrate the general history of groundwater conditions in the CBWCB:

1) Steep water level declines occurred in the 1930s through 1950s as a result of excessive

pumping (overdraft); 2) In the mid-1950s to early 1960s, there was a sharp reversal in this downward trend due to initiation of groundwater management policies, water levels increased through the 1970s and 1980s in response to reduced pumping, artificial replenishment by WRD, and seawater barrier construction and injection; and 3) Over the past 10 to 15, years water levels have remained relatively stable as replenishment has been in closer balance to withdrawals.

Hydrographs for WRD nested monitoring wells that track water level changes through time from individual aquifer zones provide WRD with detailed, aquifer-specific water level information. The data for these annual hydrographs are collected from WRD's network of nested monitoring wells. Figures 2.3 through 2.8 are historical hydrographs of key nested monitoring wells, one in the Montebello Forebay, one in the Los Angeles Forebay, two in the Central Basin Pressure Area, and two in the West Coast Basin, respectively. These hydrographs illustrate there can be distinct ground water elevation differences, up to 80 feet, between individual aquifers at a nested well location. The differences in elevation are influenced by variable discharge (i.e. pumping from wells) and recharge (i.e. injection, percolation, or underflow) and the degree of hydraulic communication between aquifers. These hydrographs are particularly useful in identifying which zones are in the main flow system when corresponding zones show the greatest depths and seasonal fluctuations in groundwater levels during the water year. Observations from Figures 2.3 through 2.8 are explained in the following sections.

#### 2.4 GROUNDWATER LEVELS IN THE MONTEBELLO FOREBAY

**Figure 2.3** is a hydrograph for WRD's Rio Hondo #1 key nested monitoring well located in the Montebello Forebay at the Rio Hondo Spreading Grounds. It has six individual wells (zones) that are screened in the following aquifers (from shallowest to deepest): Gardena, Lynwood, Silverado, and Sunnyside (3 deepest zones), with depths ranging from 140 feet below ground surface (BGS) to 1,130 feet BGS. Because this well is in the Montebello Forebay, where the aquifers are in general hydraulic communication with each other, water level responses in all of the aquifers are similar and seasonal highs and lows are in response to recharge and pumping. Groundwater elevations are lowest in

Zone 4, the Silverado Aquifer, suggesting that this aquifer is the most heavily pumped in the area. Water levels in Zone 4 increased over the past water year by about 26 feet.

#### 2.5 GROUNDWATER LEVELS IN THE LOS ANGELES FOREBAY

Figure 2.4 is a hydrograph for WRD's Huntington Park #1 nested monitoring well located in the Los Angeles Forebay near the intersection of Slauson Avenue and Alameda Street. It has five individual zones that are screened in the following aquifers (from shallowest to deepest): Gaspur, Exposition, Gage, Jefferson, and Silverado, with depths ranging from 114 feet BGS to 910 feet BGS. Only four of the zones are shown on the hydrograph because the shallowest well (screened from 114 feet to 134 feet in the Gaspur Aquifer) is dry and perforated above the water table, and therefore no water elevations can be shown on the graph. There is a large separation in water levels between Zone 4 and the deeper three zones suggesting the presence of a low permeability aquitard(s) above zone 3 that hydraulically isolates the Exposition aquifer from the deeper aquifers. Water levels in the deepest 2 zones, in the Silverado and Jefferson aquifers, were generally similar and increased by about 2 feet over the past water year. In general water levels in the Los Angeles Forebay have remained relatively stable over the past 14 years.

# Figure 2.5 is a hydrograph for WRD's Willowbrook #1 nested monitoring well. Willowbrook #1 is located in the Central Basin Pressure Area, away from the Montebello Forebay, about 7 miles to the southwest. It has 4 individual zones that are screened in the Gage, Lynwood, Silverado, and Sunnyside Aquifers, with depths ranging from 200 feet BGS to 905 feet BGS. Water levels in Zone 1 show the greatest response to seasonal changes. The upper three zones have generally shallower water levels than Zone 1. The upper 2 zones track very closely. These trends suggest some aquifer separation (aquitards) between Zone 1 and 2 and between zone 2 and 3. Zones 3 and 4 likely have little hydraulic separation. Willowbrook water levels in all zones increased 2 to 10 feet over water year 2010-11, but have generally declined 10 to 20 feet over the past 12 years.

In another region of the Central Basin Pressure Area, Figure 2.6 is the historical water

level hydrograph for key nested monitoring well Long Beach #6 located in the Central Basin Pressure Area, on Spring Street near the Long Beach Airport. It has 6 individual zones that are screened in the following (from shallowest to deepest): Gage, Lynwood, Silverado, Sunnyside (2 zones), and Pico Formation with depths ranging from 220 feet BGS to 1,510 feet BGS. Because this area in the Central Basin Pressure Area has multiple confined aquifers separated by substantial aquitards and experiences heavy seasonal pumping cycles, water level fluctuations can be larger than in other areas. For example, water levels in Zones 4 and 5, representing the Silverado and Lynwood Aquifers, have varied over 110 feet through a seasonal cycle, from a high of 5 feet below sea level in April 2006 to lows of greater than 120 feet below sea level in recent years. Water levels of the other zones generally show significant seasonal variation also, with typical seasonal lows in the late summer and fall and highs in spring. Seasonal pumping cycles have changed in recent years and many production wells in the area near the Long Beach #6 monitoring well pump groundwater year-round when imported surface water is unavailable or expensive. When year-round pumping takes place, the typical fall water level rebound does not occur and groundwater levels can remain at the low levels as seen during water year 2008-09. In contrast between November 2010 and the end of the water year, the City of Long Beach turned off their pumping for many of these months resulting in a nearly year-long rebound of groundwater levels. Figure 2.6 shows the groundwater level increase that occurred in all zones over the past water year with zones 4 and 5 ending the year, over 100 feet higher than the previous year.

#### 2.7 GROUNDWATER LEVELS IN THE WEST COAST BASIN

**Figure 2.7** is a nested hydrograph for WRD's PM-4 Mariner nested monitoring well. This well is located in the City of Torrance, in the coastal area inland from the West Coast Basin Seawater Barrier. It has 4 individual zones that are screened in the following aquifers (from shallowest to deepest): Lynwood (2 zones), Silverado, and Sunnyside, with depths ranging from 200 feet BGS to 710 feet BGS. All four zones respond similarly to seasonal fluctuations. Water levels in Zone 1, the Sunnyside Aquifer are deepest, separated from Zone 2 (Silverado Aquifer) which is several feet higher. Zones 3 and 4 (Lynwood and Gage Aquifers) are both about 2 feet above Zone 2. Water levels decrease

about 2 feet in all zones over water year 2010-11 and have been generally stable, increasing 2 to 6 feet over the past 12 years.

**Figure 2.8** is a hydrograph for WRD's Carson #1 nested monitoring well located in the inland region of the West Coast Basin about 1.5 miles northwest of the intersection of the 405 Freeway and Alameda Street. It has 4 individual zones that are screened in the following aquifers (from shallowest to deepest): Gage, Lynwood, Silverado, and Sunnyside, with depths ranging from 250 feet BGS to 1,110 feet BGS. Water levels in Zone 1 track very similar to Zone 2 throughout the year, and Zone 3 tracks similar to Zone 4. Groundwater elevations currently differ by about 35 feet between the upper zones and lower zones which suggest the presence of a low permeability aquitard(s) between them that hydraulically isolate the shallow aquifers from the deeper ones. Water levels in Zones 1 and 2 were generally stable over the past water year and have generally increased 20 feet over the past 12 years. Water levels in zones 3 and 4 have both been relatively stable over the past water year but have generally increased 12 feet over the past 10 years.

#### **SECTION 3**

#### GROUNDWATER AND REPLENISHMENT WATER QUALITY

This section discusses the vertical and horizontal distribution of water quality constituents in the CBWCB based on data from WRD's monitoring wells, the quality of water from purveyor's production wells, and the quality of source waters used for CBWCB groundwater replenishment. Regional groundwater quality maps summarize water quality constituents of interest in WRD nested monitoring wells and purveyors production wells. Water quality trends for TDS are closely tracked as TDS is a good indicator of overall water quality.

Comparison of water quality results to various regulatory standards are made throughout this section. A brief discussion describing the regulatory standards used in the report follows. A Primary Maximum Contaminant Level (MCL) is an enforceable drinking water standard that the California Department of Public Health (CDPH) establishes after health effect, risk assessment, detection capability, treatability, and economic feasibility are considered. A Secondary MCL is established for constituents that impact aesthetics of the water, such as taste, odor, and color, and do not impact health. Various other criteria are used in discussing water quality. A Public Health Goal (PHG) is an advisory level that is developed by the Office of Environmental Health Hazard Assessment (OEHHA) after a thorough review of health effects and risk assessment studies. A Notification Level (NL) and Response Level (RL) are non-enforceable health-based advisory levels established by the CDPH based on preliminary review of health effects studies for which enforceable levels have not been established. NLs and RLs replaced State Action Levels effective January 1, 2005 per California Health and Safety Code Section 116455. It should also be noted that constituents with NLs often are considered unregulated contaminants for which additional monitoring may be required to determine the extent of exposure before MCLs and PHGs are established.

#### 3.1 QUALITY OF GROUNDWATER

The focus of this section is groundwater quality from samples collected from WRD nested monitoring wells and purveyors production wells. Section 1 previously described the value of data from aquifer specific nested monitoring wells and these data provide the most valuable insight into CBWCB groundwater quality. Semi-annual groundwater samples from WRD nested wells were collected and submitted to a CDPH certified laboratory for analytical testing for general water quality constituents and known or suspected natural and man-made contaminants. **Table 3.1** presents water quality analytical results from WRD nested monitoring wells in the Central Basin during water year 2010-11. **Table 3.2** presents water quality analytical results from WRD nested monitoring wells in the West Coast Basin during water year 2010-11. Supplementing the data from the nested monitoring well network, data for CBWCB production wells were obtained from the CDPH based on results submitted over the past three years by purveyors for their Title 22 compliance.

Water quality maps for nested monitoring wells and production wells are presented for ten of the most significant water quality constituents including TDS, iron, manganese, nitrate, chloride, trichloroethylene (TCE), tetrachloroethylene (PCE), arsenic, perchlorate, and hexavalent chromium. The maps illustrate areal and vertical differences in water quality between the different aquifers and compare the aquifer specific water quality data from WRDs nested monitoring wells to the averaged water quality data collected from purveyor's production wells.

Trends for TDS are presented for six key nested monitoring wells in the CBWCB. Four key Central Basin wells are located in the Montebello Forebay, the Los Angeles Forebay, the western Central Basin Pressure Area, and the southern Central Basin Pressure Area. Two key wells represent the West Coast Basin, including one for the coastal area and one for the inland area. Each key well trend shows long-term (up to 13 years) variation of TDS in the different aquifers. Locations of the six key wells are shown on **Figure 1.3**.

#### 3.1.1 Total Dissolved Solids (TDS)

TDS is a measure of the total mineralization of water and is indicative of general water quality. In general, the higher the TDS, the less desirable a given water supply is for beneficial uses. The Secondary MCL for TDS ranges from 500 milligrams per liter (mg/L), which is the recommended level, to an upper level of 1,000 mg/L, and to 1,500 mg/L, which is the upper level allowed for short-term use. WRD uses the 1,000 mg/L upper level MCL for water quality comparisons and analyses.

WRD nested monitoring well data for water year 2010-11 indicate relatively low TDS concentrations for groundwater in the deeper producing aquifers of the Central Basin (**Figure 3.1**). In the Central Basin, Silverado aquifer zones in 28 out of 30 (93%) WRD nested monitoring wells had a Silverado zone with TDS concentrations below 1,000 mg/L and 25 out of 30 (83%) were below 500 mg/L. In contrast, West Coast Basin nested monitoring well data show generally higher TDS concentrations. Silverado zones of 13 out of 19 (68%) nested wells had a zone with TDS below 1,000 mg/L and 9 out of 19 (47%) had a zone below 500 mg/L. Elevated TDS concentrations in the West Coast Basin are observed along coastal margin from Redondo Beach to Los Angeles International Airport (LAX), Inglewood, and the Dominguez Gap area.

**Figure 3.2** presents CDPH water quality data for TDS in production wells across the CBWCB for the period spanning water years 2008-11. In the Central Basin, TDS did not exceed the Upper Level MCL in 239 out of 240 (99.6%) and 172 (64%) were below 500mg/L.

Data from West Coast Basin production wells indicate that most drinking water wells had TDS concentrations below 1000 mg/L. TDS did not exceed the Upper Level MCL in 25 out of 28 (89%) and 18 (64%) were below 500mg/L. Production wells with higher levels of TDS are generally located along the coastal margin of the West Coast Basin while further inland production wells had generally lower TDS. The elevated TDS concentrations may be caused by seawater intrusion, connate brines, or possibly oil field brines.

Trends in TDS concentrations at six key WRD nested monitoring wells are shown on **Figures 3.3 thru 3.8**. All of the aquifers in the 4 key Central Basin wells were below the MCL for TDS. Trends are generally stable to slightly increasing over the past 8 to 12 years. In the Montebello and Los Angeles Forebays (**Figures 3.3 and 3.4**) the deeper aquifers show little variability while the shallowest aquifers tend to fluctuate somewhat, possibly in response to variations in recharge water types. In the western sub-area of the Central Basin Pressure Area, **Figure 3.5** (Willowbrook #1) shows steady concentrations in all aquifers with little variability over the past 12 years. In the southern sub-area of the Central Basin, **Figure 3.6** shows (Long Beach #6) slightly decreasing TDS concentrations with little variability in the four shallowest aquifers, and more variable, slightly increasing TDS in the deepest two aquifers.

In the West Coast Basin, the TDS trend for the Silverado Aquifer in the coastal sub-area (PM-4 Mariner) is far above the MCL and has been generally increasing over the past 12 years as shown on **Figure 3.7**. This zone has been impacted by the saline plume from historic seawater intrusion. Other aquifers at this monitoring location have relatively stable TDS at concentrations below the MCL. TDS concentrations for the inland West Coast Basin key well (Carson #1) are shown on **Figure 3.8** with low TDS and trends generally stable in the deeper aquifers while TDS decreases substantially over the decade in the shallowest aquifer.

#### 3.1.2 Iron

Iron occurs naturally in groundwater. Additionally, it is leached from minerals or steel pipes. Sufficient concentrations of iron in water can affect the water's suitability for domestic or industrial purposes. Some industrial processes cannot tolerate more than 0.1 mg/L. The Secondary MCL for iron in drinking water is 0.3 mg/L. High concentrations of iron in water stains plumbing fixtures and clothing, encrusts well screens, clogs pipes, and may impart a salty taste. While these problems are recognized, iron is considered an essential nutrient, important for human health, and does not pose significant health effects except in special cases.

Nested monitoring well data do not indicate iron to be a widespread water quality problem in groundwater in the CBWCB. **Figure 3.9** shows iron data in WRD nested monitoring wells for water year 2010-11. In the Central Basin, iron was below the MCL in Silverado zones in 27 out of the 30 (90%) nested wells tested. In zones above or below the Silverado, iron was detected above the MCL in only 7 out of the 30 (23%) Central Basin nested wells.

At nested monitoring wells in the West Coast Basin, elevated iron occurs locally. Iron was below the MCL in 17 out of 19 well locations (89%). Nine well locations had iron concentrations above the MCL in zones above or below the Silverado.

**Figure 3.10** presents CDPH water quality data for iron in production wells across the CBWCB for the period spanning water years 2008-11. Data from CDPH indicate 209 of 242 (86%) Central Basin production wells tested have iron concentrations in groundwater below the secondary MCL. In the West Coast Basin, 18 production wells out of 29 (62%) tested have iron concentrations below the secondary MCL.

#### 3.1.3 Manganese

Manganese, like iron, is also naturally occurring and is objectionable in water in the same general way as iron. Stains caused by manganese are black and are more unsightly and harder to remove than those caused by iron. The Secondary MCL for manganese is 50 micrograms per liter ( $\mu$ g/L). Like iron, it is considered an essential nutrient for human health.

Manganese concentrations in the WRD nested monitoring wells (**Figure 3.11**) exhibit widespread vertical and horizontal variations across the CBWCB. In the southern portion of the basin, elevated manganese typically occurs in shallower aquifers above the Silverado producing zones. In the northern portion of the Central Basin, manganese is present in shallow zones, the Silverado zones, and the deeper zones. Ten out of 30 (33%) nested monitoring wells in the Central Basin had manganese concentrations exceeding

the MCL in the Silverado Aquifer. In the West Coast Basin manganese was below the MCL in the Silverado aquifer zones at 13 out of 19 nested wells (68%).

Figure 3.12 presents CDPH water quality data for manganese in production wells across the CBWCB for the period spanning water years 2008-11. In the Central Basin, data show a large number of wells having elevated manganese concentrations with 43 out of 247 production wells (17%) tested exceeding the MCL. The production wells with elevated manganese are not limited to a specific area but tend to be widespread. There does appear to be an area around and south of the Montebello Forebay Spreading Grounds and a second area at the southern end of the Central Basin where manganese is consistently below the MCL or not detected at all. In the West Coast Basin 18 out of 29 production wells (62%) tested had concentrations of manganese exceeding the MCL.

#### **3.1.4** Nitrate

CDPH Primary MCLs limit two forms of nitrogen in drinking water, nitrate and nitrite. Nitrate cannot exceed a concentration of 45 mg/L (measured as Nitrate), corresponding to 10 mg/L nitrate as nitrogen. Nitrite is limited to 1 mg/L as nitrogen. The combined total of the nitrate and nitrite, measured as total nitrogen cannot exceed 10 mg/L. These constituents are of concern because they present an acute health risk and can cause anoxia in infants. When consumed in excess of these limits, they reduce the uptake of oxygen causing shortness of breath, lethargy, and a bluish color. Nitrate itself is not harmful; however, it can be converted back to nitrite, which can be harmful.

Nitrate concentrations in groundwater are a concern because their presence indicates that a degree of contamination has occurred due to the degradation of organic matter. Native groundwater typically does not contain nitrate. It can be introduced into groundwater from agricultural practices such as fertilizing crops or lawns and leaching of animal wastes. Low concentrations of nitrogen compounds, including nitrate and nitrite, are in treated recycled water below regulatory and permitted levels and may contribute nitrate to groundwater. Typically, organic nitrogen and ammonia are the initial byproducts of the decomposition of human or animal wastes. Upon oxidation, the organic nitrogen and

ammonia are converted first to nitrite and then nitrate ions in the subsurface. A portion of the nitrate and nitrate are converted to nitrogen gas and hence, are returned to the atmosphere.

Figure 3.13 presents nitrate (as nitrogen) water quality data for nested monitoring wells in the CBWCB during water year 2010-11. In the Central Basin, nitrate did not exceed the MCL in the Silverado zone of any nested monitoring well. Nitrate above the MCL was limited to the shallowest zones at 2 of the 30 (7%) nested well locations. Nested monitoring wells in the very near vicinity of the Montebello and Los Angeles Forebay areas typically have nitrate in upper zones. Some wells downgradient from the Montebello Forebay have middle zones above detection limits but below the MCL. Nested wells more distant from the forebay areas do not generally have detectable concentrations of nitrate. The detectable but relatively low concentrations of nitrate at and near the forebay areas may be due to the local water and/or recycled water component of recharge at the spreading grounds. The generally widespread shallow occurrences of nitrate around the Central Basin may be attributed to local surface recharge impacted by agricultural activities prior to extensive land development.

In the West Coast Basin nested monitoring wells, nitrate was present above the MCL in the shallowest zones of two out of the 19 (11%) nested monitoring wells. Only one of the two was in the Silverado aquifer. Shallow occurrences of nitrate with deeper zones below detection limits may be attributable to local surface recharge impacted by agricultural activities prior to extensive land development.

**Figure 3.14** presents CDPH water quality data for nitrate in production wells across the CBWCB for the period spanning water years 2008-11. The nitrate MCL was exceeded in one Central Basin production well. The nitrate MCL was not exceeded in any production well in the West Coast Basin during the 2008-11 period.

#### 3.1.5 Chloride

Chloride at elevated levels causes water to taste salty and chloride is the characteristic

constituent used to identify seawater intrusion. The secondary recommended level MCL for chloride is 250 mg/L with an upper level MCL of 500 mg/L, and a short term MCL of 600 mg/l. Figure 3.15 presents water quality data for chloride in WRD nested monitoring wells in the CBWCB during water year 2010-11. In the Central Basin the Silverado zones of the nested monitoring wells contain generally low chloride concentrations. Only one of the 30 (3%) Central Basin nested wells exceed the recommended level MCL in the Silverado aquifer. In the West Coast Basin chloride concentrations exceeded the secondary recommended level MCL limit in the Silverado zones in 9 of the 19 (47%) nested wells, primarily in areas where seawater intrusion could be the source, or from sources yet to be identified. Numerous wells in the West Coast Basin show chloride impacts above and below the Silverado aquifer.

**Figure 3.16** presents CDPH water quality data for chloride in production wells in the CBWCB for the period spanning water years 2008-11. Chloride was not detected above the secondary recommended level MCL level in any of the Central Basin production wells. In the West Coast Basin, available CDPH data indicate that five production wells on the west side of the basin had chloride concentrations above the recommended level MCL.

#### **3.1.6** Trichloroethylene (TCE)

TCE is a solvent used in metal degreasing, textile processing, and dry cleaning. Because of its potential health effects, it has been classified as a probable human carcinogen. The Primary MCL for TCE in drinking water is  $5 \mu g/L$ . If present in water, it can be removed easily by common treatment processes, including air stripping or granular activated carbon.

TCE (**Figure 3.17**) was below the MCL in 27 out of 30 (90%) WRD nested monitoring well locations in the Central Basin. In the West Coast Basin, TCE was below the MCL in 18 out of 19 (95%) nested monitoring well. No Central Basin or West Coast Basin nested well contained a detectable TCE concentration in the Silverado aquifer.

**Figure 3.18** presents CDPH water quality data for TCE in production wells across the CBWCB the period spanning water years 2008-11. A total of 279 wells were tested for TCE. The data show that over the past three years, TCE has been detected in 56 (20%) of the production wells in the Central Basin. Seventeen out of the 56 (30%) detections were above the MCL. Wells impacted by TCE are generally located in the northern portion of the Central Basin, within or near the Montebello and Los Angeles Forebay areas. In the West Coast Basin, TCE was not detected in any production wells.

#### **3.1.7** Tetrachloroethylene (PCE)

PCE (also known as tetrachloroethylene, perc, perclene, and perchlor) is a solvent used commonly in the dry cleaning industry, as well as in metal degreasing and textile processing. Like TCE, PCE is a probable human carcinogen. The Primary MCL for PCE in drinking water is 5  $\mu$ g/L. Like TCE, PCE can be easily removed from water using common treatment processes.

During water year 2010-11, PCE (**Figure 3.19**) was not detected above the MCL at any nested well locations in the Central Basin or the West Coast Basin. **Figure 3.20** presents CDPH water quality data for PCE in production wells across the CBWCB for the period spanning water years 2008-11. In the Central Basin, PCE was below the detection limit in 221 out of the 279 (79%) production wells tested. PCE was detected in 58 production wells and 17 out of the 58 (24%) were above the MCL. Production wells with detectable PCE are primarily located within the vicinity of the Los Angeles and Montebello Forebays and extend southwestward and southward into the Central Basin Pressure Area. PCE was not detected in any of the 29 production wells tested in the West Coast Basin.

#### 3.1.8 Arsenic

Arsenic is an element that occurs naturally in the earth's crust and accordingly, there are natural sources of exposure. Natural sources of arsenic include weathering and erosion of rocks, deposition of arsenic in water bodies, and uptake of the metal by animals and plants. Consumption of food and water are the major sources of arsenic exposure for the majority of U.S. citizens. Over 90% of commercial arsenic is used as a wood preservative

in the form of chromate copper arsenate to prevent dry rot, fungi, molds, termites, and other pests. People may also be exposed from industrial applications, such as semiconductor manufacturing, petroleum refining, animal feed additives, and herbicides. Arsenic is classified as a known human carcinogen by the EPA, and also causes other health effects, such as high blood pressure and diabetes. The CDPH established a primary MCL for arsenic at  $10 \,\mu g/L$ .

**Figure 3.21** presents arsenic water quality data for WRD nested monitoring wells during water year 2010-11. Arsenic concentrations greater than the MCL in the Central Basin were found at 6 out of 30 (20%) nested wells and only one (3%) Central Basin well exceeded the MCL in the Silverado aquifer. In the West Coast Basin, arsenic was detected above the MCL at 4 out of 19 (21%) nested monitoring wells, two (6%) were in a Silverado aquifer zone.

**Figure 3.22** presents CDPH water quality data for arsenic in production wells across the CBWCB for the period spanning water years 2008-11. Twelve production wells out of 244 (5%) tested in the Central Basin contained arsenic concentrations above the MCL. Arsenic did not exceed the MCL in any of the 27 West Coast Basin production wells tested.

#### 3.1.9 Perchlorate

Perchlorate is used in a variety of defense and industrial applications, such as rockets, missiles, road flares, fireworks, air bag inflators, lubricating oils, tanning and finishing leather, and the production of paints and enamels. When ingested, it can inhibit the proper uptake of iodide by the thyroid gland, which causes a decrease in hormones for normal growth and development and normal metabolism. In October 2007, the CDPH finalized a new primary MCL of  $6 \mu g/L$  for perchlorate.

**Figure 3.23** presents perchlorate water quality data for WRD nested monitoring wells during water year 2010-11. Perchlorate was not detected in the Silverado zone of any nested monitoring well CBWCB. In the West Coast Basin, perchlorate was not detected

in the Silverado zone of any nested monitoring well. Perchlorate was detected above the MCL in the shallowest zone of one nested monitoring well in the West Coast Basin.

**Figure 3.24** presents CDPH water quality data for perchlorate in production wells across the CBWCB for the period spanning water years 2008-11. Eight production wells out of 221 (4%) sampled had detectable perchlorate in the Central Basin, 3 (1.4%) had perchlorate concentrations above the MCL. Perchlorate was not detected in any of 29 West Coast Basin production wells sampled.

#### 3.1.10 Hexavalent Chromium

Hexavalent chromium or chrome 6 is one of two forms of the metal chromium along with trivalent chromium or chrome 3. Together, these forms of chromium are designated "total chromium". The MCL for total chromium is  $50~\mu g/L$ . Both forms of chromium occur naturally in groundwater and are also introduced to soil and groundwater through disposal practices from commercial and industrial operations. Only hexavalent chromium is considered a health risk at naturally occurring levels. It has been known to increase cancer risk when inhaled and recently shown to increase cancer risk if ingested. CDPH has established a PHG of  $0.002~\mu g/L$  for hexavalent chromium and is developing an MCL. As a result of these recent regulatory activities WRD has conducted basinwide baseline sampling for hexavalent chromium to make an assessment of the general distribution and threat of both the natural and commercial/industrial occurrence and distribution of this emerging chemical of concern.

**Figure 3.25** shows hexavalent chromium in WRD nested monitoring wells in the CBWCB. Concentrations of less than 5  $\mu$ g/L of hexavalent chromium were detected in 26 out of 30 (87%) of nested wells in the Central Basin. One nested well in the Central Basin had hexavalent chromium between 5 and 10  $\mu$ g/L in the shallowest zone, a second nested well had hexavalent chromium between 10 and 50  $\mu$ g/L, and a third nested well had hexavalent chromium above 50  $\mu$ g/L in the shallowest two zones. In the West Coast Basin, hexavalent chromium was less than 5  $\mu$ g/L or below detection in 18 out of 19

(95%) nested monitoring wells. One nested well in the West Coast Basin had hexavalent chromium between 5 and 10 µg/L.

**Figure 3.26** show hexavalent chromium in CBWCB production wells from limited sampling between 2008 and 2011. Over the three year period, 52 production wells were sampled for hexavalent chromium. Hexavalent chromium was below 5  $\mu$ g/L in 48 out of 52 (92%) production wells. Four production wells, all in the Central Basin, had hexavalent chromium had concentrations between 5 and 10  $\mu$ g/L.

### 3.2 QUALITY OF REPLENISHMENT WATER

This section discusses water quality data for key parameters in WRD replenishment water and local surface water. Although numerous constituents are monitored, the constituents reported here are the ones found to be most prevalent at elevated levels or are of current regulatory interest. The data are classified according to their sources. The key water quality parameters of this discussion are the same as those discussed for the WRD nested monitoring wells: TDS, iron, manganese, nitrate, chloride, TCE, PCE, arsenic, perchlorate, and hexavalent chromium. Monitoring of these constituents is necessary for an understanding of the general chemical nature of the recharge source, and its suitability for replenishing the groundwater basins.

## 3.2.1 Quality of Imported Water

Both treated and untreated imported water are used for groundwater recharge in the CBWCB. Only treated imported water is used at the seawater barriers. This water meets all drinking water standards and is suitable for direct injection. Average water quality data for treated imported water are presented in **Table 3.3**. Untreated imported water ("raw water") is used for recharge at the Montebello Forebay spreading grounds. The untreated imported water can be State Project Water, Colorado River Water, or a blend of the two imported waters.

In 2010 the average TDS concentration of untreated Colorado River water was 592 mg/L and the average TDS concentration of untreated State Project Water was 282 mg/L.

Average concentrations of nitrate were below detection limits in untreated Colorado River Water and the average nitrate concentration of State Project Water was 0.6 mg/L. Recently and historically, both Colorado River and State Project Water nitrate concentrations have remained far below the MCL.

The average iron concentrations of untreated Colorado River Water were 120  $\mu$ g/L, below the MCL, and manganese concentrations were below the detection limit. Iron and manganese in State Project Water were also below detection limits. Both Colorado River and State Project Water iron and manganese concentrations have historically been below the MCL.

The average chloride concentrations of Colorado River Water and State Project Water have not changed significantly over the past several years. State Project Water chloride concentrations have historically been below their respective MCLs as has the chloride concentration in Colorado River Water.

According to the MWD, TCE and PCE have not been detected in Colorado River Water or State Project Water during the calendar year 2010 reporting period. Perchlorate was below the MCL in untreated Colorado River Water and not detected in State Project Water during calendar year 2010. Hexavalent chromium was detected at relatively low levels in imported waters.

## 3.2.2 Quality of Recycled Water

Recycled water is used for groundwater recharge in the CBWCB through spreading grounds percolation and barrier injection. In the Montebello Forebay, recycled water from the Whittier Narrows Water Reclamation Plant (WRP), San Jose Creek East WRP, San Jose Creek West WRP, and Pomona WRP is diverted into spreading basins where it percolates into the subsurface. The water quality from these WRPs is carefully controlled and monitored, as required by permits, and typically shows little variation over time. Average water quality data from these WRPs is shown in **Table 3.3**. All constituents

listed have remained stable over recent water years. Furthermore, TCE, PCE, and perchlorate have either not been detected or have been detected well below their respective MCL in recycled water from the four WRPs.

Recycled water from the West Basin Municipal Water District WRP undergoes advanced treatment using microfiltration, reverse osmosis, ultraviolet light, and advanced oxidation with hydrogen peroxide, and is blended with imported water, then injected at the West Coast Barrier. This water is treated to comply with all drinking water standards and is suitable for direct injection. The blend of recycled water and imported water is injected to prevent the intrusion of seawater and to replenish the groundwater basins. The West Basin Municipal Water District received approval from the Los Angeles Regional Water Quality Control Board (LARWQCB) to use up to 100 percent recycled water at the West Coast Barrier. **Table 3.3** presents average water quality data for this injected recycled water.

The Alamitos Seawater Barrier receives a blend of treated imported water and recycled water from the Leo J. Vander Lans Treatment Facility, owned by WRD. The recycled water is disinfected tertiary effluent from the Long Beach Water Reclamation Plant of the County Sanitation Districts of Los Angeles County (CSDLAC) which is further treated with microfiltration, reverse osmosis, and ultraviolet light by WRD. The water meets drinking water quality standards and other stringent requirements of regulatory agencies for injection into a seawater barrier. This project began deliveries in October 2005. **Table 3.3** presents average water quality of the recycled water prior to blending with imported water.

Tertiary effluent from the City of Los Angeles Terminal Island Treatment Plant (TITP) is treated at the Advanced Water Treatment Facility (AWTF) with microfiltration, reverse osmosis, and disinfection with chlorine to produce recycled water. The water meets drinking water quality standards and also other stringent requirements by regulatory agencies for injection into a seawater barrier. Deliveries began in February 2006. **Table 3.3** presents average water quality data of the recycled water from the TITP AWTF.

## 3.2.3 Quality of Stormwater

Stormwater infiltrates to some degree throughout the District. It is also intentionally diverted from the major storm channels and percolated along with imported and recycled water at the Montebello Forebay Spreading Grounds. Periodic stormwater quality analyses have been performed by LACDPW throughout the history of operations at the Montebello Forebay Spreading Grounds. Average stormwater quality data for water year 2010-11 are presented on **Table 3.3**. The average TDS, manganese, nitrate, chloride, arsenic, TCE, PCE, and perchlorate in stormwater spread in the Montebello Forebay are relatively low. Metals including iron, and lead exceeded drinking water standards, however, due to elevated turbidity it is likely that sediment collected with the stormwater sample was dissolved by the nitric acid required to be added to water samples for preservation between sampling and analysis, causing the high metals concentrations.

# 3.3 MINERAL CHARACTERISTICS OF GROUNDWATER IN THE CBWCB

Major minerals data obtained from laboratory analyses were used to characterize groundwater from discrete vertical zones of each WRD well (**Table 3.4**). Research by the USGS has provided three distinct groupings of groundwater compositions. Group A groundwater is typically calcium bicarbonate or calcium bicarbonate/sulfate dominant. Group B groundwater has a typically calcium-sodium bicarbonate or sodium bicarbonate character. Group C has a sodium chloride character. A few of the WRD wells yield groundwater samples which do not fall into one of the three major groups and are classified separately in Group D.

Groundwater from Group A likely represents recent recharge water containing a significant percentage of imported water. Groundwater from Group B represents older native groundwater replenished by natural local recharge. Groundwater from Group C represents groundwater impacted by seawater intrusion or connate saline brines.

Table 3.4 lists the groundwater group for each WRD nested monitoring well.

Comparison of groundwater groups with well locations indicates that, in general,

Group A groundwater is found at and immediately downgradient from the Montebello Forebay Spreading Grounds in all but the deepest zones. Group B groundwater is found farther down the flow path of the Central Basin and inland of the salt water wedge and injected water in the West Coast Basin. Group C water is generally found near the coastlines or in deeper zones. Several wells, grouped as "Other" on **Table 3.4**, exhibit a chemical character range different from Group A, B, and C ranges and represents unique waters not characteristic of the dominant flow systems in the basins. The USGS is conducting ongoing research on trace element isotopes in water from these wells to identify their hydrogeologic source(s).

The major mineral compositions of water from the WRD nested monitoring wells sampled this water year have not changed substantially from previous years. It is expected that continued analysis will show gradual changes in major mineral compositions over time, as older native water is extracted from the basins and replaced by younger naturally and artificially replenished water.

#### **SECTION 4**

#### **SUMMARY OF FINDINGS**

This Regional Groundwater Monitoring Report was prepared by WRD to provide a comprehensive review of groundwater conditions in the CBWCB during water year 2010-11. A summary of findings is presented below.

- Artificial replenishment activities combined with natural replenishment and controlled pumping have ensured a sustainable, reliable supply of groundwater in the CBWCB. Artificial replenishment water sources used by WRD include imported water from the MWD, recycled water from the CSDLAC, and recycled water with advanced treatment from WBMWD, the City of Los Angeles, and WRD's Leo J. Vander Lans water treatment facility.
- Groundwater levels (heads) are monitored continuously in the CBWCB during the year. The WRD nested monitoring wells show clear, significant differences in groundwater elevations between the various aquifers. The water level differences in the WRD nested monitoring wells reflect both hydrogeologic and pumping conditions in the CBWCB. Vertical head differences between 1 and 80 feet occur between zones above and within the producing zones. The greatest head differences between aquifers tend to occur in the Long Beach area of the Central Basin and the inland Gardena and Carson areas of the West Coast Basin, while the smallest differences occur in the Montebello Forebay recharge area, and the Torrance area which has merged aquifers.
- Basinwide hydrographs and groundwater elevations measured in nested monitoring wells and key production wells indicate overall increases in Central Basin groundwater levels during water year 2010-11. Groundwater levels increased up to 31 feet in the Montebello Forebay and 5 to 10 feet in the Los Angeles Forebay and across most of the Central Basin Pressure Area. In the Long Beach Area of the Central Basin, water levels increased up to 100 feet.
- Water levels were generally stable in the West Coast Basin during water year 2010-11. Decreases up to three feet were observed along the West Basin Barrier areas

- and the Carson, and Dominguez Gap areas of West Coast Basin. Water levels increased slightly, from 1 up to 6 feet in the Gardena, Inglewood, and Lomita areas. Otherwise the West Coast Basin water levels did not change significantly.
- Based on data obtained from WRD nested monitoring wells during water year 2010-11, the water quality associated with key constituents in groundwater differs both vertically between aquifers and horizontally across the CBWCB.
- TDS concentrations for WRD nested monitoring wells and production wells located in the Central Basin are relatively low. TDS concentrations for WRD nested monitoring wells and production wells located in the West Coast Basin are elevated in portions of the basin, primarily the coastal margin from Redondo Beach to LAX, and the Inglewood and Dominguez Gap areas. The elevated TDS concentrations may be caused by seawater intrusion, connate brines, or possibly oil field brines.
- The Secondary MCL for iron is 0.3 mg/L. Iron is generally present at low levels in most WRD nested monitoring wells. In the Central Basin concentrations were below the MCL in the Silverado Aquifer zone at 27 of 30 (90%) nested well locations. In the West Coast Basin iron concentrations were below the MCL in the Silverado Aquifer zone at 17 of 19 (89%) nested well locations. Iron was detected below the MCL in 209 of 242 (86%) production wells in the Central Basin and 18 out of 29 (62%) in the West Coast Basin tested.
- The Secondary MCL for manganese is 50 µg/L. Manganese concentrations exceed the MCL in the Silverado zones 10 out of 30 (33%) nested monitoring wells in the Central Basin and 13 out of 19 (68%) wells in the West Coast Basin. Manganese concentrations exceeded the MCL in 43 out of 247 (17%) production wells in the Central Basin and 18 out of 29 (62%) production wells sampled in the West Coast Basin
- The MCL for nitrate is 10 μg/L. Nitrate concentrations in WRD nested monitoring wells in the CBWCB are generally below MCLs. Concentrations approaching or exceeding the MCL (10 mg/L) tend to be limited to the uppermost zone at a particular nested well and are likely due to localized surface recharge. Concentrations above the MCL were not observed in the Silverado aquifer. CDPH data indicates that one Central Basin production well had nitrate over the MCL. No West Coast Basin

- production wells had nitrate greater than the MCL.
- Chloride concentrations are reasonably low in Central Basin monitoring wells and production wells, as well as in wells in the inland areas of the West Coast Basin.
   Some coastal areas of the West Coast Basin are impacted by high chloride groundwater.
- The MCL for TCE in drinking water is 5 μg/L. TCE was below the MCL in 27 out of 30 (90%) of nested monitoring wells in the Central Basin and 18 out of 19 (95%) in the West Coast Basin. CDPH data indicate that TCE was detected in 56 production wells in the Central Basin during the period spanning water years 2008-11, 17 out of the 56 (30%) of the detections exceed the MCL. In the West Coast Basin, TCE was not detected in any production wells.
- The MCL for PCE in drinking water is 5 μg/L. PCE was not detected above the MCL in the Silverado zone of any nested monitoring wells in the Central Basin or the West Coast Basin. CDPH data indicate that PCE was detected in 58 production wells in the Central Basin during the period spanning water years 2008-11. A total of 14 out of the 58 (24%) of the detections exceeded the MCL. PCE was not detected in any of the West Coast Basin production wells.
- The MCL for arsenic, a naturally occurring mineral, in drinking water is 10 µg/L. Arsenic was below the MCL in the Silverado zones of 29 out of 30 (97%) nested monitoring wells in the Central Basin and 17 out of 19 (89%) in the West Coast Basin. During the 2008 through 2011 period, 12 production wells of the 244 (5%) tested in the Central Basin had arsenic concentrations above the MCL. Arsenic was not detected above the MCL in any West Coast Basin production wells.
- The MCL for perchlorate in drinking water is 6 µg/L. Perchlorate was not detected above the MCL in any CBWCB nested monitoring well. Perchlorate was detected above the MCL in 3 out of 221 (1.4%) production wells tested in the Central basin during the 2008 through 2011 period. Perchlorate was not detected in any production wells in the West Coast Basin.
- Hexavalent chromium occurs naturally in groundwater and can be introduced through industrial and commercial activities. It is an emerging groundwater contaminant of concern and the State of California is in the process of establishing an MCL for

hexavalent chromium. In anticipation of this new regulatory standard WRD has collected basinwide groundwater samples from its nested monitoring well network. Results indicate relatively low concentrations below 5  $\mu$ g/L are generally widespread and are observed at many of the nested monitoring wells. Concentrations detected above 5  $\mu$ g/L were limited to the shallowest zones at three Central Basin and one West Coast Basin nested well location(s). Production well sampling for the 2008-11 period indicate 57 out of 61 (93%) wells had hexavalent chromium below 5  $\mu$ g/L and 4 production wells were between 5 and 10  $\mu$ g/L.

- The water quality associated with key constituents in untreated imported water used at the Montebello Forebay Spreading Grounds and treated imported water used at the Seawater Barriers remains good. Average TDS, hardness, iron, and manganese concentrations in imported water used for recharge, comply with their respective MCLs. Meanwhile, TCE and PCE were not detected in either water source. Perchlorate was detected below the MCL in untreated Colorado River water and was not detected in untreated State Project water.
- The water quality associated with key constituents in recycled water used to recharge the Montebello Forebay Spreading Grounds and barrier injection wells also remains in compliance and is monitored regularly to ensure its safe use.
- Stormwater samples are collected and analyzed for water quality parameters by the LACDPW. Recent available data from water year 2010-11 show that average stormwater TDS concentrations are lower than most other sources of replenishment water and other constituent concentrations make stormwater a good replenishment source.
- As shown by the data presented herein, groundwater in the CBWCB is of generally good quality and is suitable for use by the pumpers in the District, the stakeholders, and the public. Groundwater from localized areas with marginal to poor water quality can still be utilized but may require treatment prior to being used as a potable source.

#### **SECTION 5**

#### **FUTURE ACTIVITIES**

WRD will continue to update and augment its Regional Groundwater Monitoring Program to best serve the needs of the District, the pumpers, and the public. Some of the activities planned or which utilize data generated from this program for the current water year 2011-12 are listed below.

- WRD will continue to maximize recycled water use at the Montebello Forebay Spreading Grounds without exceeding regulatory limits; recycled water is a high quality, reliable, and relatively low-cost replenishment water source. Due to the scarcity of discounted imported replenishment water deliveries from MWD, WRD has developed the Water Independence Now (WIN) initiative, which includes increasing the safe use of recycled water for groundwater recharge and reducing the reliance on imported water supplies.
- WRD will continue to maximize recycled water use at the West Coast Barrier and
  will promote maximum permitted recycled water injection at the Dominguez Gap and
  Alamitos Gap Barriers. Extensive monitoring of these recycled water injection
  projects will be performed by WRD Staff to comply with applicable permit
  conditions and to track subsurface movement of the recycled water.
- WRD will continue to monitor the quality of replenishment water sources to ensure the CBWCB are being recharged with high-quality water.
- WRD continues refining the regional understanding of groundwater occurrence, movement, and quality. Water levels will be recorded using automatic dataloggers to monitor groundwater elevation differences throughout the year. Conductivity sensors are being utilized at selected locations which can track water quality changes to supplement the automated water level data. Telemetry technology is being tested which can send real-time water level data directly to the WRD office and post the information onto the WRD website.
- WRD is currently expanding its network of nested monitoring wells to get a better

understanding of groundwater levels and groundwater quality. Three new wells have been completed in the past year, and four additional wells are scheduled to be completed by 2013. Each year, WRD evaluates the need to fill data gaps in the water level data, water quality data, and hydrogeologic conceptual model with additional geologic data provided from drilling, construction, and monitoring of nested wells.

- WRD will continue to sample groundwater from nested monitoring wells, and analyze the samples for general water quality constituents. In addition, WRD will continue to focus on constituents of interest to WRD, the pumpers, and other stakeholders such as TCE, PCE, arsenic, perchlorate, and hexavalent chromium. Emerging chemicals of concern which have not been comprehensively monitored could include 1,2,3-trichloropropane, pesticides, n-nitrosodimethylamine (NDMA), 1,4-dioxane, pharmaceuticals and personal care products, and other emerging chemicals of concern.
- WRD staff will be working on refining the hydrogeologic conceptual model of the CBWCB using data from the RGWMP and other data to improve the framework for understanding the dynamics of the groundwater system and use as a planning tool.
- wRD will continue efforts under its Groundwater Contamination Prevention Program in order to minimize or eliminate threats to groundwater supplies. The Groundwater Contamination Prevention Program includes several ongoing efforts, including the Central Basin and West Coast Basin Groundwater Contamination Forum with key stakeholders including the Environmental Protection Agency, Department of Toxic Substances Control, Los Angeles Regional Water Quality Control Board, California Department of Public Health, United States Geological Survey, and various cities. Stakeholders meet regularly (meetings are held 3 to 4 times per year at WRD) and share data on contaminated groundwater sites within the District. WRD has acted as the meeting coordinator and data repository/distributor, helping stakeholders to characterize contamination and develop optimal methods for addressing contamination. WRD has developed a list of high-priority contaminated groundwater sites within the District. The list includes approximately 46 sites across the CBWCB.
- WRD will continue to be proactively involved in the oversight of the most significant contaminated sites that threaten CBWCB groundwater resources including the

- Regional Perchlorate Investigation in the Northern Central Basin, the Omega Chemical Superfund Site, and others.
- WRD will continue to fund the Safe Drinking Water Program to address VOC impacted groundwater, especially by PCE and TCE in the CBWCB.
- Salt / Nutrient Management Plans are a new State requirement for groundwater basins throughout California. The Plans are required as part of the Recycled Water Policy issued by the State Water Resources Control Board (SWRCB) and effective as of May 14, 2009. The purpose is to "establish uniform requirements for recycled water use and to develop sustainable water supplies throughout the state". The SWRCB therefore "supports and encourages every region...to develop a Salt / Nutrient Management Plan by 2014". With one exception (elevated TDS concentrations near the coast due to historic seawater intrusion, now controlled through freshwater barrier injection), salts and nutrients have not been shown to be a concern in the CBWCB. However, since Salt / Nutrient Management Plans are required, WRD began meeting with other stakeholders and the LARWQCB, the agency responsible for bringing stakeholders' plans to the SWRCB for approval, to initiate development of a Salt / Nutrient Management Plan for the CBWCB. WRD will continue to take the lead in working with the LARWQCB and stakeholders to develop a Plan for the CBWCB.
- On November 4, 2009 the State Legislature amended the Water Code with SBx7-6, mandating a statewide groundwater elevation monitoring program to track seasonal and long-term trends in California's groundwater basins. In accordance with this amendment DWR developed the California Statewide Groundwater Elevation Monitoring (CASGEM) program. In October 2011, WRD was designated the agency responsible for collecting and reporting CBWCB groundwater level data to CASGEM. Through the RGWMP, WRD will continue to collect CBWCB groundwater level data, track seasonal and long-term trends and provide the data to the CASGEM program.
- WRD will continue to use the data generated by the Regional Groundwater Monitoring Program along with WRD's advanced GIS capabilities to address current and upcoming issues related to water quality and groundwater replenishment in the CBWCB.

#### **SECTION 6**

#### **REFERENCES**

American Water Works Association Research Foundation (AWWA), Soil Aquifer treatment for Sustainable Water Reuse, 2001.

Bookman-Edmonston Engineering, Inc., Report on Program of Water Quality Monitoring, January 1973.

California Department of Water Resources (DWR), Bulletin No. 104: Planned Utilization of the Ground Water Basins of the Coastal Plain of Los Angeles County, Appendix A – Ground Water Geology, 1961.

County Sanitation Districts of Los Angeles County (CSDLAC), *Montebello Forebay Groundwater Recharge Engineering Report*, November 1997.

County Sanitation Districts of Los Angeles County (CSDLAC), Montebello Forebay Groundwater Recharge-WQCB order No. 91-100, Monitoring and Reporting Program No. 5728, Annual Monitoring Reports, 2006.

Driscoll, Fletcher G, Ph.D., *Groundwater and Wells*, Johnson Filtration Systems, Inc. 1989.

Fetter, C.W., Applied Hydrogeology, Third Edition, Prentice-Hall, 1994.

Hem, John D., *Study and Interpretation of the Chemical Characteristics of Natural Water*, *Third Edition*, U.S. Geological Survey Water-Supply Paper 2254, 1992.

Mathany, Timothy M., Land, Michael, and Belitz, Kenneth, *Ground-Water Quality Data in the Coastal Los Angeles Basin Study Unit, 2006: Results from the California GAMA Program*, U.S. Geological Survey Data Series 387, 2006.

Mendenhall, W.D., 1905, Development of underground waters in the central coastal plain region of southern California: U.S. Geological Survey Water Supply Paper 137, 140p.

Metropolitan Water District of Southern California (MWD), Annual Report to Member Agencies, 2006.

Montgomery Watson, Report for West Coast Basin Desalinization Feasibility/Siting Study, February 1997.

Montgomery Watson, West Coast Basin Plume Mitigation Study, September 1992.

National Research Council, Issues in Potable Reuse, National Academy Press, 1998.

Reichard, Eric G.; Land, Michael; Crawford, Steven M.; Johnson, Tyler; Everett, Rhett; Kulshan, Trayle V.; Ponti, Daniel J.; Halford, Kieth J.; Johnson, Theodore A.; Paybins, Katherine S.; and Nishikawa, Tracey: *Geohydrology, Geochemistry, and Ground-Water Simulation-Optimization of the Central and West Coast Basins, Los Angeles County, California*, United States Geological Survey Water Resources Investigations Report 03-4065; Sacramento, California, 2003.

United States Environmental Protection Agency (EPA), Whittier Narrows Operable Unit Feasibility Study Addendum, October 1998.

Water Replenishment District of Southern California (WRD), *Engineering Survey and Report*, 2009.

West Basin Municipal Water District, West Basin Water Reclamation Treatment Facility, Annual Report, 2006.




TABLE 1.1 CONSTRUCTION INFORMATION FOR WRD NESTED MONITORING WELLS  $$_{\rm Page\ 1\ of\ 6}$$ 

Well Name	Zone	WRD ID Number	Depth of Well (feet)	Top of Perforation (feet)	Bottom of Perforation (feet)	Aquifer Designation
Bell #1	1	102041	1750	1730	1750	Pico Formation
	2	102042	1215	1195	1215	Sunnyside
	3	102043	985	965	985	Silverado
	4	102044	635	615	635	Silverado
	5	102045	440	420	440	Hollydale
	6	102046	390	370	390	Gage
Bell Gardens #1	1	101954	1795	1775	1795	Sunnyside
	2	101955	1410	1390	1410	Sunnyside
	3	101956	1110	1090	1110	Sunnyside
	4	101957	875	855	875	Silverado
	5	101958	575	555	575	Lynwood
	6	101959	390	370	390	Gage
Carson #1	1	100030	1010	990	1010	Sunnyside
	2	100031	760	740	760	Silverado
	3	100032	480	460	480	Lynwood
	4	100033	270	250	270	Gage
Carson #2	1	101787	1250	1230	1250	Sunnyside
	2	101788	870	850	870	Silverado
	3	101789	620	600	620	Silverado
	4	101790	470	450	470	Lynwood
	5	101791	250	230	250	Gage
Carson #3	1	102075	1790	1600	1620	Pico Formation
	2	102076	1240	1220	1240	Sunnyside
	3	102077	1100	1080	1100	Sunnyside
	4	102078	890	870	890	Silverado
	5	102079	640	620	640	Silverado
	6	102080	380	360	380	Lynwood
Cerritos #1	1	100870	1215	1155	1175	Sunnyside
	2	100871	1020	1000	1020	Sunnyside
	3	100872	630	610	630	Lynwood
	4	100873	290	270	290	Gage
	5	100874	200	180	200	Artesia
	6	100875	135	125	135	Artesia
Cerritos #2	1	101781	1470	1350	1370	Sunnyside
	2	101782	935	915	935	Silverado
	3	101783	760	740	760	Silverado
	4	101784	510	490	510	Jefferson
	5	101785	370	350	370	Gage
	6	101786	170	150	170	Gaspur
Chandler #3B	1	100082	363	341	363	Gage/Lynwood/Silverado
Chandler #3A	2	100083	192	165	192	Gage/Lynwood/Silverado
Commerce #1	1	100881	1390	1330	1390	Pico Formation
	2	100882	960	940	960	Sunnyside
	3	100883	780	760	780	Sunnyside
	4	100884	590	570	590	Silverado
	5	100885	345	325	345	Hollydale
	6	100886	225	205	225	Exposition/Gage

TABLE 1.1 CONSTRUCTION INFORMATION FOR WRD NESTED MONITORING WELLS  $$_{\mbox{\footnotesize{Page 2 of } 6}}$$ 

Well Name	Zone	WRD ID Number	Depth of Well (feet)	Top of Perforation (feet)	Bottom of Perforation (feet)	Aquifer Designation
Compton #1	1	101809	1410	1370	1390	Sunnyside
•	2	101810	1170	1150	1170	Sunnyside
	3	101811	820	800	820	Silverado
	4	101812	480	460	480	Hollydale
	5	101813	325	305	325	Gage
Compton #2	1	101948	1495	1475	1495	Sunnyside
	2	101949	850	830	850	Sunnyside
	3	101950	605	585	605	Silverado
	4	101951	400	380	400	Hollydale
	5	101952	315	295	315	Gage
	6	101953	170	150	170	Exposition
Downey #1	1	100010	1190	1170	1190	Sunnyside
	2	100011	960	940	960	Silverado
	3	100012	600	580	600	Silverado
	4	100013	390	370	390	Hollydale/Jefferson
	5	100014	270	250	270	Gage
	6	100015	110	90	110	Gaspur
Gardena #1	1	100020	990	970	990	Sunnyside
	2	100021	465	445	465	Silverado
	3	100022	365	345	365	Lynwood
	4	100023	140	120	140	Gage
Gardena #2	1	101804	1335	1275	1335	Sunnyside
	2	101805	790	770	790	Silverado
	3	101806	630	610	630	Silverado
	4	101807	360	340	360	Lynwood
	5	101808	255	235	255	Gardena
Hawthorne #1	1	100887	990	910	950	Sunnyside
	2	100888	730	710	730	Silverado
	3	100889	540	520	540	Silverado
	4	100890	420	400	420	Silverado
	5	100891	260	240	260	Lynwood
	6	100892	130	110	130	Gage
Huntington Park #1	1	100005	910	890	910	Silverado
	2	100006	710	690	710	Jefferson
	3	100007	440	420	440	Gage
	4	100008	295	275	295	Exposition
	5	100009	134	114	134	Gaspur
Inglewood #1	1	100091	1400	1380	1400	Pico Formation
	2	100092			Abandoned Well	
	3	100093	450	430	450	Silverado
	4	100094	300	280	300	Lynwood
	5	100095	170	150	170	Gage
Inglewood #2	1	100824	860	800	840	Pico Formation
	2	100825	470	450	470	Sunnyside
	3	100826	350	330	350	Silverado
	4	100827	245	225	245	Lynwood

TABLE 1.1 CONSTRUCTION INFORMATION FOR WRD NESTED MONITORING WELLS  $$_{\mbox{\footnotesize{Page 3 of } 6}}$$ 

Well Name	Zone	WRD ID Number	Depth of Well (feet)	Top of Perforation (feet)	Bottom of Perforation (feet)	Aquifer Designation
Lakewood #1	1	100024	1009	989	1009	Sunnyside
Dane Wood #1	2	100025	660	640	660	Silverado
	3	100026	470	450	470	Lynwood
	4	100027	300	280	300	Gage
	5	100028	160	140	160	Artesia
	6	100029	90	70	90	Bellflower
La Mirada #1	1	100876	1150	1130	1150	Sunnyside
	2	100877	985	965	985	Silverado
	3	100878	710	690	710	Lynwood
	4	100879	490	470	490	Jefferson
	5	100880	245	225	245	Gage
Lomita #1	1	100818	1340	1240	1260	Sunnyside
Zomiu wi	2	100819	720	700	720	Sunnyside
	3	100820	570	550	570	Silverado
	4	100821	420	400	420	Silverado
	5	100822	240	220	240	Gage
	6	100823	120	100	120	Gage
Long Beach #1	1	100920	1470	1430	1450	Sunnyside
Long Beach #1	2	100921	1250	1230	1250	Sunnyside
	3	100922	990	970	990	Silverado
	4	100923	619	599	619	Lynwood
	5	100924	420	400	420	Jefferson
	6	100925	175	155	175	Gage
Long Beach #2	1	101740	1090	970	990	Sunnyside
Long Beach #2	2	101740	740	720	740	Sunnyside
	3	101741	470	450	470	Silverado
	4	101742	300	280	300	Lynwood
	5	101743	180	160	180	Gage
	6	101745	115	95	115	Gaspur
Long Beach #3	1	101713	1390	1350	1390	Sunnyside
Long Deach #3	2	101751	1017	997	1017	Silverado
	3	101752	690	670	690	Silverado
	4	101754	550	530	550	Silverado
	5	101755	430	410	430	Lynwood
Long Beach #4	1	101759	1380	1200	1220	Pico Formation
Long Deach #4	2	101759	820	800	820	Sunnyside
Long Beach #6	1	101792	1530	1490	1510	Pico Formation
Long Deach #0	2	101792	950	930	950	Sunnyside
	3	101793	760	740	760	Sunnyside
	4	101794	500	480	500	Silverado
	5	101793	400	380	400	Lynwood
	6	101790	240	220	240	Gage
Long Beach #8	1	101777	1495	1435	1455	Pico Formation
Long Deach no	2	101819	1040	1020	1040	Sunnyside
	3	101820	800	780	800	Silverado
	4	101821	655	635	655	Silverado
	5	101823	435	415	435	Lynwood
	6	101824	185	165	185	Gage

TABLE 1.1 CONSTRUCTION INFORMATION FOR WRD NESTED MONITORING WELLS  $$_{\mbox{\footnotesize{Page 4 of } 6}}$$ 

Well Name	Zone	WRD ID Number	Depth of Well (feet)	Top of Perforation (feet)	Bottom of Perforation (feet)	Aquifer Designation
Los Angeles #1	1	100926	1370	1350	1370	Pico Formation
	2	100927	1100	1080	1100	Sunnyside
	3	100928	940	920	940	Silverado
	4	100929	660	640	660	Lynwood
	5	100930	370	350	370	Gage
Los Angeles #2	1	102003	1370	1330	1370	Pico Formation
	2	102004	730	710	730	Sunnyside
	3	102005	525	505	525	Sunnyside
	4	102006	430	410	430	Silverado
	5	102007	265	245	265	Lynwood
	6	102008	155	135	155	Exposition
Los Angeles #3	1	102069	1230	1210	1230	Sunnyside
	2	102070	895	875	895	Silverado
	3	102071	725	705	725	Lynwood
	4	102072	570	550	570	Hollydale
	5	102073	350	330	350	Gage
	6	102074	210	190	210	Expo
Manhattan Beach #1	1	102081	1990	1950	1990	Pico Formation
	2	102082	1590	1570	1590	Pico Formation
	3	102083	1270	1250	1270	Sunnyside
	4	102084	885	865	885	Silverado
	5	102085	660	640	660	Silverado
	6	102086	340	320	340	Lynwood
	7	102087	200	180	200	Gage
Montebello #1	1	101770	980	900	960	Pico Formation
	2	101771	710	690	710	Sunnyside
	3	101772	520	500	520	Silverado
	4	101773	390	370	390	Lynwood
	5	101774	230	210	230	Gage
	6	101775	110	90	110	Exposition
Norwalk #1	1	101814	1420	1400	1420	Sunnyside
	2	101815	1010	990	1010	Silverado
	3	101816	740	720	740	Lynwood
	4	101817	450	430	450	Jefferson
	5	101818	240	220	240	Gage
Norwalk #2	1	101942	1480	1460	1480	Sunnyside
	2	101943	1280	1260	1280	Sunnyside
	3	101944	980	960	980	Silverado
	4	101945	820	800	820	Lynwood
	5	101946	500	480	500	Gardena
	6	101947	256	236	256	Exposition
Pico #1	1	100001	900	860	900	Pico Formation
	2	100002	480	460	480	Silverado
	3	100003	400	380	400	Silverado
	4	100004	190	170	190	Gardena

TABLE 1.1 CONSTRUCTION INFORMATION FOR WRD NESTED MONITORING WELLS  $$_{\mbox{\footnotesize{Page}}}\,5\,\mbox{of}\,\,6$$ 

Well Name	Zone	WRD ID Number	Depth of Well (feet)	Top of Perforation (feet)	Bottom of Perforation (feet)	Aquifer Designation
Pico #2	1	100085	1200	1180	1200	Sunnyside
	2	100086	850	830	850	Sunnyside
	3	100087	580	560	580	Sunnyside
	4	100088	340	320	340	Silverado
	5	100089	255	235	255	Lynwood
	6	100090	120	100	120	Gaspur
PM-1 Columbia	1	100042	600	555	595	Sunnyside
	2	100043	505	460	500	Silverado
	3	100044	285	240	280	Lynwood
	4	100045	205	160	200	Gage
PM-3 Madrid	1	100034	685	640	680	Sunnyside
	2	100035	525	480	520	Silverado
	3	100036	285	240	280	Lynwood
	4	100037	190	145	185	Gage
PM-4 Mariner	1	100038	715	670	710	Sunnyside
	2	100039	545	500	540	Silverado
	3	100040	385	340	380	Lynwood
	4	100041	245	200	240	Lynwood
PM-5 Columbia Park	1	102047	1380	1360	1380	Pico Formation
TWI-3 Columbia Tark	2	102048	960	940	960	Pico Formation
	3	102049	790	770	790	Sunnyside
	4	102050	600	580	600	Sunnyside
	5	102050	340	320	340	Silverado
	6	102051	160	140	160	Gage
PM-6 Madrona Marsh	1	102053	1235	1195	1235	Pico Formation
1 W-0 Wadiolia Waish	2	102053	925	905	925	Sunnyside
	3	102054	790	770	790	Sunnyside
	4	102055	550	530	550	Silverado
	5	102050	410	390	410	Lynwood
	6	102057	260	240	260	Gage
Rio Hondo #1		102038	1150	1110	1130	Sunnyside
Kio Hondo #1	1					·
	2	100065	930	910	930	Sunnyside
	3	100066	730	710	730	Sunnyside
	4	100067	450	430	450	Silverado
	5 6	100068 100069	300 160	280 140	300 160	Lynwood Gardena
C1D 1 111						
Seal Beach #1	1	102062	1390	1345	1365	Sunnyside
	2	102063	1180	1160	1180	Sunnyside
	3	102064	1040	1020	1040	Sunnyside
	4	102065	795	775	795	Silverado
	5	102066	625	605	625	Lynwood
	6	102067	235	215	235	Gage
g	7	102068	70	60	70	Gaspur
South Gate #1	1	100893	1460	1440	1460	Pico Formation
	2	100894	1340	1320	1340	Sunnyside
	3	100895	930	910	930	Silverado
	4	100896	585	565	585	Lynwood
	5	100897	250	220	240	Exposition

TABLE 1.1 CONSTRUCTION INFORMATION FOR WRD NESTED MONITORING WELLS  $$_{\mbox{\footnotesize{Page 6 of 6}}}$$ 

Well Name	Zone	WRD ID Number	Depth of Well (feet)	Top of Perforation (feet)	Bottom of Perforation (feet)	Aquifer Designation
Westchester #1	1	101776	860	740	760	Pico Formation
	2	101777	580	560	580	Sunnyside
	3	101778	475	455	475	Silverado
	4	101779	330	310	330	Lynwood
	5	101780	235	215	235	Gage
Whittier #1	1	101735	1298	1180	1200	Sunnyside
	2	101736	940	920	940	Sunnyside
	3	101737	620	600	620	Silverado
	4	101738	470	450	470	Lynwood
	5	101739	220	200	220	Gage
Whittier #2	1	101936	1390	1370	1390	Sunnyside
	2	101937	1110	1090	1110	Sunnyside
	3	101938	675	655	675	Silverado
	4	101939	445	425	445	Silverado
	5	101940	335	315	335	Lynwood
	6	101941	170	150	170	Gardena
Whittier Narrows #1	1	100046	769	749	769	Sunnyside
,,,,,,,,,,,,,,,,,,,,,,,,,,,,,,,,,,,,,,	2	100047	769	609.5	629	Sunnyside
	3	100048	769	462.5	482.5	Sunnyside
	4	100049	769	392.5	402	Silverado
	5	100050	769	334	343.5	Silverado
	6	100050	769	272.5	282.5	Lynwood
	7	100051	769	233.5	243	Jefferson
	8	100052	769	163	173	Gardena
	9	100053	769	95	104.5	Gaspur
Whittier Narrows #2	1	100051	769	659.3	678.4	Pico Formation
Wintuci Ivanows #2	2	100055	769	579.1	598.2	Pico Formation
	3	100057	769	469.0	488.2	Pico Formation
	4	100057	769	418.6	428.2	Pico Formation
	5	100058	769	328.7	338.3	Pico Formation
	6	100059	769	263.2	273.3	
	7	100061	769	213.7	223.3	Not Interpreted  Not Interpreted
						-
	<u>8</u> 9	100062 100063	769 769	135.7 90.8	145.3 100.3	Not Interpreted Gardena
Willowbrook #1						
WIHOWOFOOK #1	2	100016	905	885 500	905 520	Sunnyside
		100017 100018	520 380	360		Silverado
	3 4	100018	220	200	380 220	Lynwood Gage
XX:1						
Wilmington #1	1	100070	1040	915	935	Sunnyside
	2	100071	800 570	780	800 570	Sunnyside
	3	100072	570	550	570	Silverado
	<u>4</u> 5	100073 100074	245 140	225 120	245 140	Lynwood Gage
XV'1 ' "O					11	
Wilmington #2	1	100075	1030	950 755	970	Sunnyside
	2	100076	775	755	775	Silverado
	3	100077	560	540	560	Lynwood
	4	100078	410	390	410	Lynwood
	5	100079	140	120	140	Gage

TABLE 2.1 GROUNDWATER ELEVATIONS, WATER YEAR 2010-2011 Page 1 of 10

	ZONE 1	ZONE 2	ZONE 3	ZONE 4	ZONE 5	ZONE 6
Bell #1						oint Elevation: 147.39
Depth of Well	1730-1750	1195-1215	965-985	615-635	420-440	250-270
Aquifer Name	Pico Formation	Sunnyside	Silverado	Silverado	Hollydale	Gage
12/27/2010	-17.43	-31.82	-10.46	-9.53	-4.84	18.6
3/23/2011	-11.98	-24.48	-4.42	-3.81	0.3	20.55
6/27/2011	-7.51	-21.25	-0.46	-1.55	1.75	19.44
9/22/2011	-7.06	-23.04	-2.26	-5.71	-1.72	19.02
Bell Gardens #1					Reference Po	int Elevation: 119.24
Depth of Well	1775-1795	1390-1410	1090-1110	855-875	555-575	370-390
Aquifer Name	Sunnyside	Sunnyside	Sunnyside	Silverado	Lynwood	Gage
11/3/2010	0.12	0.98	3.33	10.19	13.61	13.61
11/4/2010	0.13	1.25	3.63	10.21	13.37	13.42
12/27/2010	8.44	11.24	13.66	17.93	20.38	18.73
3/23/2011	18.29	20.37	22.59	27.29	28.06	23.97
5/24/2011	21.47	23.23	24.73	29.46	30.05	25.01
6/23/2011	21.45	22.83	25.10	28.81	29.1	24.95
9/27/2011	22.78	21.94	21.82	25.64	27.49	24.46
Carson #1						Point Elevation: 24.16
Depth of Well	990-1010	740-760	460-480	250-270		
Aquifer Name	Sunnyside	Silverado	Lynwood	Gage		
10/25/2010	-53.13	-51.49	-16.51	-14.73		
11/23/2010	-52.78	-51.16	-16.34	-14.67		
12/14/2010	-55.1	-53.44	-16	-14.25		
12/14/2010	-53.66	-52.04	-16.38	-14.63		
1/19/2011	-52.78	-51.11	-15.9	-14.2		
1/21/2011	-52.85	-51.19	-16.02	-14.3		
2/15/2011	-54.17	-52.63	-16.24	-14.45		
3/16/2011	-54.76	-53.06	-16.2	-14.4		
4/14/2011	-55.58	-53.92	-16.19	-14.38		
5/11/2011	-56.01	-54.36	-16.16	-14.33		
6/16/2011	-55.36	-53.64	-15.92	-14.12		
7/20/2011	-55.52	-53.79	-15.89	-14.1		
8/11/2011	-51.9	-50.63	-15.84	-14.09		
9/19/2011	-53.03	-51.65	-15.73	-13.98		
Carson #2	-55.05	-51.05	-13.73	-13.76	Reference F	Point Elevation: 39.81
Depth of Well	1230-1250	850-870	600-620	450-470	230-250	Sint Elevation: 39:01
Aquifer Name	Sunnyside	Silverado	Silverado	Lynwood	Gage	
-	•			Ť		
12/14/2010	-39.34	-34.37	-34	-30.24	-27.61	
3/24/2011	-39.66	-34.47	-34.09	-30.27	-27.59	
3/29/2011	-39.48	-33.44	-34	-26.1	-27.47	
6/20/2011	-39.99	-34.74	-34.35	-30.48	-27.79	
9/19/2011	-40.69	-34.57	-34.07	-30.06	-27.36	
Carson #3			•	1	Reference F	Point Elevation: 18.36
Depth of Well	1600-1620	1220-1240	1080-1100	870-890	620-640	360-380
Aquifer Name	Pico Formation	Sunnyside	Sunnyside	Silverado	Silverado	Lynwood
11/8/2010	-37.94	-43.56	-45.4	-46.15	-45.93	-18.91
12/2/2010	-37.17	-42.43	-44.63	-46.1	-45.84	-18.95
12/14/2010	-37.12	-42.48	-44.69	-46.3	-46.07	-18.93
3/16/2011	-36.98	-42.74	-45.07	-46.85	-46.58	-18.76
6/16/2011	-36.92	-42.9	-44.92	-46.69	-46.3	-18.74
9/27/2011	-36.76	-43.02	-45.58	-46.95	-46.81	-18.73

...

TABLE 2.1 GROUNDWATER ELEVATIONS, WATER YEAR 2010-2011 Page 2 of 10

	ZONE 1	ZONE 2	ZONE 2	70NE 4	ZONE 5	ZONE (
Cerritos #1	ZONE I	ZONE 2	ZONE 3	ZONE 4	ZONE 5	ZONE 6
Depth of Well	1155-1175	1000-1020	610-630	270-290	180-200	Point Elevation: 40.72
Aguifer Name	Sunnyside	Sunnyside	Lynwood		Artesia	Artesia
•		-54.23	•	Gage		
10/14/2010	-47.44		-40.46	11.68	15.90	15.91
10/28/2010	-42.98	-51.29	-33.71	13.05	16.79	16.81
11/2/2010	-41.6	-50.22	-33.38	13.41	17.03	17.04
12/17/2010	-29.82	-35.73	-22.06	15.74	18.53	18.54
3/16/2011	-26.88	-36.88	-18.56	18.92	21.35	21.33
4/25/2011	-24.45	-28.86	-12.90	19.29	21.09	21.10
6/30/2011	-26.62	-30.19	-17.37	17.87	19.79	19.73
9/22/2011	-28.12	-30.76	-27.22	15.87	18.73	18.76
Cerritos #2	1250 1250	015.025	E 10 E 50	100.510		Point Elevation: 76.82
Depth of Well	1350-1370	915-935	740-760	490-510	350-370	150-170
Aquifer Name	Sunnyside	Silverado	Silverado	Jefferson	Gage	Gaspur
10/27/2010	-22.70	-27.74	-29.84	-7.65	20.13	28.62
12/15/2010	-15.30	-21.17	-22.56	-2.59	21.64	29.27
3/17/2011	-8.24	-16.48	-18.21	1.47	23.84	30.87
4/25/2011	-5.79	-10.73	-17.40	2.16	24.25	31.23
6/30/2011	-1.36	-16.29	-19.70	1.05	24.01	31.22
9/16/2011	-3.92	-18.29	-20.05	0.42	23.24	30.53
Chandler #3					Reference I	Point Elevation: 153.2
Depth of Well	341-363	165-192				
Aquifer Name	Gage/Lynw/Silv	Gage/Lynw/Silv				
12/26/2010	-17.16	-17.13				
01/25/2011	-16.62	-16.60				
03/24/2011	-16.55	-16.35				
06/16/2011	-17.24	-16.78				
06/24/2011	-17.52	-17.20				
09/20/2011	-17.2	-17.13				
Commerce #1	-17.2	-17.13			Deference De	oint Elevation: 159.60
Depth of Well	1330-1390	940-960	760-780	570-590	325-345	205-225
Aquifer Name	Pico Formation	Sunnyside	Sunnyside	Silverado	Hollydale	Exposition/Gage
12/23/2010	42.80	42.36	38.96	2.90	2.10	41.88
3/22/2011	43.42	48.33	45.50	11.71	11.86	42.94
6/21/2011	44.78	50.28	47.23	12.69	17.58	43.93
7/12/2011	44.79	49.79	46.63	12.36	16.82	43.57
	45.10				11.68	
9/22/2011 <b>Compton #1</b>	43.10	49.94	46.85	9.870		43.28 Point Elevation: 67.17
Depth of Well	1370-1390	1150-1170	800-820	460-480	325-345	Point Elevation: 67.17
*						
Aquifer Name	Sunnyside	Sunnyside	Silverado	Hollydale	Gage	
10/14/2010	-70.17	-69.84	-27.27	-14.94	-12.71	
12/22/2010	-46.15	-45.99	-22.68	-7.75	-4.010	
3/23/2011	-56.76	-56.39	-16.63	-3.41	-0.22	
4/26/2011	-44.06	-43.83	-16.08	-3.67	-1.12	
6/15/2011	-29.87	-29.77	-13.70	-4.24	-2.79	_
9/29/2011	-23.85	-23.84	-18.28	-5.61	-2.91	D : - E1
Compton #2						Point Elevation: 75.11
Depth of Well	1479-1495	830-850	585-605	380-400	295-315	150-170
Aquifer Name	Sunnyside	Sunnyside	Silverado	Hollydale	Gage	Exposition
10/14/2010	-29.38	-49.54	-41.14	-40.59	-36.14	-28.09
12/22/2010	-28.62	-45.13	-41.24	-40.18	-32.57	-25.69
1/5/2011	-27.58	-43.79	-38.81	-37.77	-31.49	-25.56
3/23/2011	-19.80	-41.27	-40.23	-39.15	-31.25	-24.52
6/20/2011	-13.83	-35.58	-37.58	-36.8	-31.46	-24.99
9/27/2011	-6.27	-39.35	-38.76	-37.97	-31.67	-24.78

• • •

TABLE 2.1 GROUNDWATER ELEVATIONS, WATER YEAR 2010-2011 Page 3 of 10

	ZONE 1	ZONE 2	ZONE 3	ZONE 4	ZONE 5	ZONE 6
Downey #1	ZOI\ZI	ZOT(E Z	ZOTE C	ZOT(Z I		Point Elevation: 97.21
Depth of Well	1479-1495	830-850	585-605	380-400	295-315	150-170
Aquifer Name	Sunnyside	Sunnyside	Silverado	Hollydale	Gage	Exposition
12/15/2010	-2.12	1.16	5.40	7.55	32.43	36.49
3/24/2011	9.25	11.77	14.81	14.90	33.82	36.71
4/20/2011	10.42	13.17	15.33	14.10	33.98	36.83
6/22/2011	15.45	15.64	13.13	14.18	34.19	37.25
9/27/2011	11.21	11.43	12.40	14.01	34.58	37.83
Gardena #1	11.21	11.13	12.10	11.01		Point Elevation: 82.20
Depth of Well	970-990	445-465	345-365	120-140		03.20
Aquifer Name	Sunnyside	Silverado	Lynwood	Gage		
12/15/2010	-57.33	-135.91	-99.09	2.182		
12/23/2010	-57.35	-137.14	-99.53	-12.13		
3/15/2011	-56.98	-136.54	-98.75	-11.73		
4/14/2011	-57.26	-139.03	-100.31	-12.00		
6/15/2011	-56.94	-136.38	99.25	12.00		
6/16/2011	-57.27	-137.15	-99.77	-11.70		
9/15/2011	-57.15	-135.14	-99.52	-11.92		
9/19/2011	-57.48	-138.33	-101.32	-12.04		
Gardena #2	37.10	130.33	101.32	12.01	Reference I	Point Elevation: 26.74
Depth of Well	1275-1335	770-790	610-630	340-360	235-255	Oint Elevation, 20.71
Aquifer Name	Sunnyside	Silverado	Silverado	Lynwood	Gardena	
12/31/2010	-43.97	-54.88	-55.09	-22.70	-10.14	
1/4/2011	-44.03	-54.90	-55.10	-22.71	-10.25	
3/16/2011	-43.94	-55.43	-55.61	-23.19	-10.51	
4/5/2011	-44.00	-55.44	-55.64	-23.54	-10.72	
6/16/2011	-44.06	-54.45	-54.37	-23.31	-10.72	
9/19/2011	-44.36	-58.64	-58.91	-24.69	-11.59	
Hawthorne #1	77.30	30.04	30.71	24.07	1	Point Elevation: 86.35
Depth of Well	910-950	710-730	520-540	400-420	240-260	110-130
Aguifer Name	Sunnyside	Silverado	Silverado	Silverado	Lynwood	Gage
12/23/2010	-69.26	-11.02	-10.02	-9.80	-6.14	1.52
3/16/2011	-68.48	-11.02	-10.02	-9.80	-6.00	1.93
-				ł		+
6/16/2011	-65.36	-11.50	-10.36	-10.11	-6.27	2.21
9/28/2011	-66.55	-12.32	-11.17	-10.85	-6.83	2.15
Huntington Park #1	000.010	500.710	120.440	277.207		oint Elevation: 177.08
Depth of Well	890-910	690-710	420-440	275-295	114-134	
Aquifer Name	Silverado	Jefferson	Gage	Exposition	Gaspur	
10/26/2010	-30.55	-32.17	-22.79	12.78	Dry	
11/28/2010	-29.97	-32.15	-23.44	13.21	Dry	
1/20/2011	-27.84	-29.31	-20.99	13.81	Dry	
2/15/2011	-27.46	-27.37	-20.40	14.28	Dry	
3/15/2011	-26.53	-27.05	-18.92	14.59	Dry	
4/14/2011	-25.68	-27.38	-18.23	14.74	Dry	
5/12/2011	-25.49	-27.17	-17.75	14.57	Dry	
7/21/2011	-27.75	-32.22	-20.45	14.51	Dry	
8/11/2011	-25.05	-26.94	-17.54	14.04	Dry	
9/22/2011	-25.41	-28.89	-19.41	14.24	Dry	
Inglewood #1	1000 1111					oint Elevation: 113.36
Depth of Well	1380-1400		430-450	280-300	150-170	
Aquifer Name	Pico Formation	Abandoned	Silverado	Lynwood	Gage	
12/23/2010	-29.92		-37.93	3.66	8.22	
1/25/2011	-30.29		-37.49	3.81	8.51	
3/23/2011	-31.73		-36.55	4.09	8.67	
6/17/2011	-32.92		-35.53	4.31	8.85	
9/22/2011	-33.49		-35.23	4.40	8.92	

TABLE 2.1 GROUNDWATER ELEVATIONS, WATER YEAR 2010-2011 Page 4 of 10

	ZONE 1	ZONE 2	ZONE 3	ZONE 4	ZONE 5	ZONE 6
Inglewood #2						oint Elevation: 217.33
Depth of Well	800-840	450-470	330-350	225-245		
Aquifer Name	Pico Formation	Sunnyside	Silverado	Lynwood		
12/15/2010	-26.21	-17.64	-5.38	-1.02		
3/23/2011	-26.13	-17.25	-5.26	-0.96		
6/17/2011	-25.98	-17.45	-5.33	-0.96		
9/22/2011	-26.17	-17.95	-5.48	2.84		
Lakewood #1					Reference 1	Point Elevation: 53.41
Depth of Well	989-1009	640-660	450-470	280-300	140-160	70-90
Aquifer Name	Sunnyside	Silverado	Lynwood	Gage	Artesia	Bellflower
11/1/2010	-83.99	-44.76	-39.51	-15.12	-0.93	24.75
12/15/2010	-45.27	-33.00	-28.97	-10.40	2.72	25.42
3/15/2011	-53.18	-32.98	-29.35	-8.29	6.38	27.69
3/16/2011	-58.37	-33.91	-30.53	-9.03	6.14	27.60
6/15/2011	-36.35	-24.93	-23.18	-8.91	5.79	27.95
9/15/2011	-33.62	-25.35	-24.74	-8.00	6.42	27.49
9/28/2011	-40.85	-25.19	-24.49	-9.04	5.61	27.410
La Mirada #1	10102	20.17	2,	7.0.		oint Elevation: 75.85
Depth of Well	1130-1150	965-985	690-710	470-490	225-245	
Aquifer Name	Sunnyside	Silverado	Lynwood	Jefferson	Gage	
10/27/2010	-30.48	-26.45	-33.30	-42.45	-18.18	
12/17/2010	-16.55	-16.07	-23.67	-33.20	-10.87	
1/25/2011	-6.97	-6.93	-20.02	-32.69	-5.87	
3/22/2011	-5.11	-3.80	-18.51	-20.12	-3.59	
4/20/2011	-4.89	-3.64	-13.24	-32.02	-2.49	
6/30/2011	-2.54	-0.62	-21.15	-40.09	-5.59	
9/16/2011	5.28	6.26	-18.77	-39.95	-8.23	
Jomita #1	3.20	0.20	-10.77	-39.93		Oint Elevation: 76.91
Depth of Well	1240-1260	700-720	550-570	400-420	220-240	100-120
_						
Aquifer Name	Sunnyside	Sunnyside	Silverado	Silverado	Gage -16.18	Gage -17.2
12/14/2010	-31.43	-20.28	-18.54	-18.22		
3/16/2011	-29.85	-18.82	-18.08	-17.98	-15.89	-16.61
4/7/2011	-29.37	-18.48	-17.92	-17.7	-15.74	-16.43
6/17/2011	-30.78	-19.51	-17.35	-17.88	-15.77	-16.58
9/20/2011	-31.62	-19.29	-17.79	-18.78	-15.98	-16.85
Long Beach #1	1120 1150	1220 1250	070.000	500.510		Point Elevation: 31.16
Depth of Well	1430-1450	1230-1250	970-990	599-619	400-420	155-175
Aquifer Name	Sunnyside	Sunnyside	Silverado	Lynwood	Jefferson	Gage
10/28/2010	-46.11	-49.1	-81.92	-45.93	-41.66	-11.89
12/17/2010	-30.54	-32.08	-43.84	-28.47	-24.57	-6.11
2/1/2011	-22.68	-24.63	-46.67	-28.94	-26.7	-2.84
3/17/2011	-24.20	-26.61	-60.52	-33.22	-30.23	-4.56
4/6/2011	-22.73	-24.03	-53.56	-29.96	-25.92	-3.62
6/30/2011	-9.05	-10.57	-33.34	-17.99	-16.28	-3.64
9/26/2011	3.29	2.02	-8.49	-14.72	-14.60	-3.96
Long Beach #2			1	ı		Point Elevation: 44.35
Depth of Well	970-990	720-740	450-470	280-300	160-180	95-115
Aquifer Name	Sunnyside	Sunnyside	Silverado	Lynwood	Jefferson	Gage
12/17/2010	-55.69	-43.62	-39.43	-10.23	0.91	2.91
1/12/2011	-45.78	-41.09	-39.09	-9.29	1.41	3.25
3/24/2011	-80.3	-42.47	-39.38	-9.11	1.61	3.55
6/15/2011	-35.63	-33.27	-39.16	-7.95	2.26	4.14
9/16/2011	-26.80	-38.08	-40.96	-8.6	1.98	3.92

TABLE 2.1 GROUNDWATER ELEVATIONS, WATER YEAR 2010-2011 Page 5 of 10

	ZONE 1	ZONE 2	ZONE 3	ZONE 4	ZONE 5	ZONE 6
Long Beach #3						Point Elevation: 27.68
Depth of Well	1350-1390	997-1017	670-690	530-550	410-430	
Aquifer Name	Sunnyside	Silverado	Silverado	Silverado	Lynwood	
12/17/2010	-37.00	-50.97	-50.97	-51.35	-2.61	
1/12/2011	-36.8	-51.08	-51.07	-51.45	-1.97	
3/29/2011	-37.30	-51.41	-51.42	-51.74	-1.16	
4/6/2011	-37.24	-52.74	-52.7	-53.08	-0.98	
6/15/2011	-37.53	-53.12	-53.13	-53.51	-0.59	
9/16/2011	-37.28	-51.61	-51.62	-52.02	-0.52	
Long Beach #4	37.20	31.01	31.02	32.02		Point Elevation: 9.52
Depth of Well	1200-1220	800-820			Reference	one Dievation. 3.32
Aguifer Name	Pico Formation	Sunnyside				
12/28/2010	-36.93	-18.52				
03/24/2011	-36.91	-17.68				
06/22/2011	-37.80	-17.77				
09/16/2011	-36.28	-16.05				
Long Beach #6	-30.26	-10.03			Pafaranca	Point Elevation: 32.53
Depth of Well	1490-1510	930-950	740-760	480-500	380-400	220-240
Aquifer Name	Pico Formation			Silverado	Lynwood	
		Sunnyside	Sunnyside		<del>'</del>	Gage
10/27/2010	-62.80	-79.08	-80.15	-124.63	-124.67	-42.60
11/8/2010	-62.19	-73.31	-73.61	-107.92	-108.18	-41.76
12/14/2010	-48.32	-49.21	-49.26	-65.42	-65.82	-36.01
1/5/2011	-40.18	-39.86	-39.92	-56.66	-57.09	-33.16
1/20/2011	-37.24	-39.53	-40.17	-77.79	-77.92	-33.17
1/21/2011	-37.22	-39.84	-40.52	-79.02	-79.13	-33.41
2/2/2011	-37.62	-43.80	-44.57	-89.94	-90.02	-34.79
2/15/2011	-38.11	-46.25	-47.11	-96.35	-96.40	-35.46
3/15/2011	-40.45	-49.92	-50.89	-103.33	-103.39	-35.89
4/7/2011	-38.97	-46.12	-46.59	-80.31	-80.65	-35.10
4/14/2011	-37.36	-43.90	-44.34	-70.96	-70.90	-34.70
5/11/2011	-29.76	-31.31	-31.44	-47.52	-47.51	-30.52
6/15/2011	-21.77	-24.67	-25.56	-40.30	-40.32	-28.67
7/20/2011	-17.76	-19.42	-19.61	-36.62	-36.64	-27.87
8/11/2011	-15.07	-19.87	-20.14	-29.71	-29.71	-27.23
9/16/2011	-10.75	-12.95	-13.04	-23.45	-23.46	-27.34
Long Beach #8			1		Reference	Point Elevation: 18.24
Depth of Well	1435-1455	1020-1040	780-800	635-655	415-435	165-185
Aquifer Name	Pico Formation	Sunnyside	Silverado	Silverado	Lynwood	Gage
10/27/2010	-18.31	-35.43	-46.64	-44.6	-44.13	1.39
1/4/2011	-17.80	-34.58	-46.68	-44.52	-43.85	1.6
3/23/2011	-17.98	-35.10	-47.93	-45.53	-45.13	1.96
6/20/2011	-17.52	-35.18	-46.43	-46.83	-46.45	2.37
9/19/2011	-17.21	-34.98	-48.00	-45.55	-45.1	2.47
Los Angeles #1					Reference Po	oint Elevation: 173.63
Depth of Well	1350-1370	1080-1100	920-940	640-660	350-370	
Aquifer Name	Pico Formation	Sunnyside	Silverado	Lynwood	Gage	
12/16/2010	-28.52	-23.88	-24.73	-25.96	-18.73	
3/23/2011	-24.58	-21.27	-22.63	-23.28	-16.43	
6/21/2011	-20.93	-19.26	-20.71	-21.65	-14.63	
	20.75					

TABLE 2.1 GROUNDWATER ELEVATIONS, WATER YEAR 2010-2011 Page 6 of 10

	ZONE 1	ZONE 2	ZONE 3	ZONE 4	ZONE 5	ZONE 6
Los Angeles #2	ZONET	EOILE 2	ZOITE	EOI L		int Elevation: 218.59
Depth of Well	1330-1370	710-730	505-525	410-430	245-265	135-155
Aquifer Name	Pico Formation	Sunnyside	Sunnyside	Silverado	Lynwood	Exposition
11/3/2010	47.44	-1.44	-1.94	-16.58	-25.47	Dry
11/30/2010	47.44	-1.76	-2.25	-16.98	-25.86	Dry
12/27/2010	47.55	-1.76	-1.66	-16.35	-25.56	Dry
3/22/2011	48.08	-0.98	-1.39	-15.40	-24.41	•
	48.43	-0.98		-13.40		Dry
5/12/2011			-0.41	-14.22	-23.35	Dry
6/21/2011	48.65	0.75	0.41		-22.45	Dry
9/29/2011	48.45	0.81	0.44	-12.91	D.C. D.	Dry
Los Angeles #3	1010 1020	075 005	705 715	550,570		int Elevation: 145.71
Depth of Well	1210-1230	875-895	705-715	550-570	330-350	190-210
Aquifer Name	Sunnyside	Silverado	Lynwood	Hollydale	Gage	Exposition
12/1/2010	-16.96	-6.9	-11.92	-19.23	-17.88	4.49
12/27/2010	-16.58	-6.5	-11.4	-18.23	-17.22	4.56
3/22/2011	-14.36	-5.49	-10.08	-15.32	-14.81	5.1
6/21/2011	-11.75	-4.41	-8.8	-13.98	-12.75	5.89
7/28/2011	-10.8	-4.31	-8.98	-14.29	-12.37	5.92
9/28/2011	-10.44	-4.16	-8.62	-13.7	-11.71	6.32
Manhattan Beach #1						oint Elevation: 129.12
Depth of Well	1950-1990	1570-1590	1250-1270	865-885	640-660	320-340
Aquifer Name	Pico Formation	Pico Formation	Sunnyside	Silverado	Silverado	Lynwood
4/8/2011	-0.77	-3.50	-35.90		-2.95	5.89
5/13/2011	-1.08	-3.81	-36.21		-4.39	4.72
6/3/2011	-0.96	-3.64	-36.05		-4.30	4.69
6/9/2011	-1.13	-3.85	-36.27		-4.00	5.00
6/16/2011	-0.71	-3.53	-35.84		-4.06	5.30
9/29/2011	-0.86	-3.62	-35.99		-5.09	4.37
	ZONE 7					
Depth of Well	180-200					
Aquifer Name	Gage					
4/8/2011	8.94					
5/13/2011	8.04					
6/3/2011	7.99					
6/9/2011	8.08					
6/16/2011	8.41					
9/29/2011	7.62					
Montebello #1	7.02				Reference Po	oint Elevation: 192.60
Depth of Well	960-980	690-710	500-520	370-390	210-230	90-110
· ·	Pico Formation	Sunnyside				
Aquifer Name		·	Silverado	Lynwood	Gage	Exposition
12/27/2010	93.41	93.66	93.01	88.52	79.88	Dry
3/22/2011	103.31	104.60	103.9	98.86	89.89	Dry
4/21/2011	105.51	105.87	105.16	100.28	92.86	Dry
5/3/2011	105.87	106.82	106.10	101.01	93.82	Dry
6/27/2011	105.71	104.41	103.64	98.94	95.60	Dry
9/27/2011	105.96	104.31	103.48	98.72	95.51	95.19
Norwalk #1					Reference I	Point Elevation: 95.44
Depth of Well	1400-1420	990-1010	720-740	430-450	220-240	
Aquifer Name	Sunnyside	Silverado	Lynwood	Jefferson	Gage	
10/1/2010	23.74	-19.76	3.20	-4.65	-3.15	
10/28/2010	22.79	-20.64	3.54	-2.91	-2.31	
11/2/2010	22.74	-20.70	3.68	-2.56	-2.08	
12/15/2010	27.27	-12.84	8.25	-0.74	-0.66	
3/22/2011	37.41	-0.35	18.09	2.91	3.02	
6/27/2011	38.44	5.94	21.76	3.64	3.97	
S. 27, 2011	20	J., .	219	2.0.	5.,,	

TABLE 2.1 GROUNDWATER ELEVATIONS, WATER YEAR 2010-2011 Page 7 of 10

	ZONE 1	ZONE 2	ZONE 3	ZONE 4	ZONE 5	ZONE 6
Norwalk #2					Reference Po	int Elevation: 114.73
Depth of Well	1460-1480	1260-1280	960-980	800-820	480-500	236-256
Aquifer Name	Sunnyside	Sunnyside	Silverado	Lynwood	Gardena	Exposition
10/28/2010	3.42	3.53	-1.40	2.03	14.46	21.38
12/15/2010	7.32	7.42	7.47	10.45	16.29	22.68
3/15/2011	19.09	19.18	19.59	22.16	24.97	28.46
4/20/2011	21.25	21.33	21.26	23.98	26.45	30.35
6/27/2011	24.14	24.25	25.33	27.88	24.50	29.97
9/26/2011	28.28	28.28	26.95	27.41	25.20	30.59
Pico #1	20.20	20.20	20.73	27.11		int Elevation: 181.06
Depth of Well	860-900	460-480	380-400	170-190	Reference 1 o	Int Elevation: 101.00
Aguifer Name	Pico Formation	Silverado	Silverado	Gardena		
12/15/2010	135.27	124.98	125.08	123.75		
12/30/2010	138.27	132.84	132.24	130.38		
3/15/2011	143.85	129.36	128.78	142.16		
3/17/2011	149.33	136.75	138.52	143.98		
6/15/2011	151.05	143.84	144.06	145.25		
6/22/2011	151.63	130.09	129.35	143.27		
9/15/2011	147.67	133.55	135.22	140.77		
9/27/2011	145.67	140.28	140.44	140.94		
Pico #2			T	•		oint Elevation: 149.6
Depth of Well	1180-1200	830-850	560-580	320-340	235-255	100-120
Aquifer Name	Sunnyside	Sunnyside	Sunnyside	Silverado	Lynwood	Gaspur
12/15/2010	74.04	74.72	79.41	87.35	87.82	90.95
12/30/2010	80.93	83.30	88.17	94.50	95.00	99.39
3/15/2011	90.79	90.95	97.32	103.81	104.71	108.51
3/22/2011	92.20	93.69	99.05	105.26	105.96	110.10
6/15/2011	88.24	89.05	95.44	109.26	110.40	115.98
6/23/2011	88.81	90.35	96.88	111.25	111.70	121.73
9/15/2011	86.68	85.69	91.92	103.89	104.08	110.12
9/27/2011	93.25	87.15	92.57	101.84	101.63	107.71
PM-3 Madrid					Reference P	oint Elevation: 70.68
Depth of Well	640-680	480-520	240-280	145-185		
Aquifer Name	Sunnyside	Silverado	Lynwood	Gage		
12/23/2010	-11.39	-8.79	-8.74	-8.71		
3/24/2011	-11.60	-8.66	-8.60	-8.57		
4/4/2011	-11.67	-8.69	-8.64	-8.62		
6/20/2011	-11.79	-8.77	-8.70	-8.66		
9/20/2011	-12.51	-9.58	-9.51	-9.48	D 6	El 100 ==
PM-4 Mariner	(50.510	500 540	240.200	200.240	Reference Po	int Elevation: 100.59
Depth of Well	670-710	500-540	340-380	200-240		
Aquifer Name	Sunnyside	Silverado	Lynwood	Lynwood		
10/26/2010	-3.24	-0.69	2.49	2.54		
11/28/2010	-3.29	-1.16	2.04	2.09		
12/23/2010	-2.96	-1.17	1.92	2.06		
1/20/2011	-2.68	-0.80	2.31	2.42		
2/15/2011	-2.42	-0.39	2.74	2.81		
3/15/2011	-3.42	-0.95	2.14	2.20		
4/15/2011	-3.91	-0.59	2.49	2.54		
5/11/2011	-3.48	-0.89	2.35	2.39		
6/15/2011	-4.26	-1.87	1.30	1.37		
7/21/2011	-4.81	-2.65	0.49	0.57		
8/11/2011	-5.23	-3.01	0.11	0.18		
9/20/2011	-5.46	-2.95	0.25	0.29		

• • •

# TABLE 2.1 GROUNDWATER ELEVATIONS, WATER YEAR 2010-2011 Page 8 of 10

	ZONE 1	ZONE 2	ZONE 3	ZONE 4	ZONE 5	ZONE 6
PM-5 Columbia Park	ZOIVET	201(22	ZOTIZE	ZOT(Z I		oint Elevation: 76.72
Depth of Well	1195-1235	905-925	770-790	530-550	390-410	240-260
Aquifer Name	Pico Formation	Pico Formation	Sunnyside	Sunnyside	Silverado	Gage
12/23/2010	-37.07	-44.96	-7.70	-5.97	-0.86	-0.53
2/4/2011	-36.98	-44.65	-7.41	-5.50	-0.22	0.08
3/28/2011	-36.92	-44.66	-9.39	-7.39	-1.17	-0.86
6/20/2011	-36.83	-43.88	-9.98	-8.16	-2.14	-1.88
7/6/2011	-36.90	-44.30	-10.38	-8.56	-2.63	-2.37
9/20/2011	-36.86	-46.48	-11.06	-9.01	-3.27	-2.93
PM-6 Madrona Marsh	30.00	40.40	11.00	2.01		Point Elevation: 80.88
Depth of Well	1195-1235	905-925	770-790	530-550	390-410	240-260
Aquifer Name	Pico Formation	Sunnyside	Sunnyside	Silverado	Lynwood	Gage
12/23/2010	-34.91	-10.86	-9.53	-2.15	-0.87	-0.40
3/29/2011	-35.07	-10.97	-9.37	-1.76	-0.20	0.23
6/20/2011	-34.87	-11.39	-9.88	-2.42	-1.08	-0.55
9/19/2011	-35.17	-12.02	-10.63	-3.29	-2.15	-1.69
Rio Hondo #1					Reference Po	oint Elevation: 146.89
Depth of Well	1110-1130	910-930	710-730	430-450	280-300	140-160
Aquifer Name	Sunnyside	Sunnyside	Sunnyside	Silverado	Lynwood	Gardena
10/26/2010	59.66	56.44	55.59	47.42	53.79	56.54
11/28/2010	67.35	68.65	67.81	59.81	63.45	64.15
12/30/2010	73.54	77.42	76.63	69.29	76.50	78.57
1/19/2011	77.88	81.08	80.24	72.52	80.81	83.14
1/21/2011	78.05	82.22	81.44	72.64	80.78	83.04
2/8/2011	80.44	82.75	81.94	73.15	79.33	81.21
3/15/2011	83.26	86.49	85.69	77.70	85.98	88.08
4/14/2011	85.68	87.40	86.53	79.63	90.15	92.77
4/28/2011	86.35	88.50	87.67	80.04	90.20	92.79
5/11/2011	85.35	86.10	85.18	79.60	90.18	92.78
6/15/2011	83.21	83.62	82.85	75.15	83.91	86.75
7/20/2011	81.18	80.92	80.10	72.30	81.96	85.19
8/10/2011	80.35	82.95	82.27	73.59	81.22	83.97
9/28/2011	82.36	85.02	84.24	72.78	78.35	80.91
Seal Beach #1					Reference	Point Elevation: 9.51
Depth of Well	1345-1365	1160-1180	1020-1040	775-795	605-625	215-235
Aquifer Name	Sunnyside	Sunnyside	Sunnyside	Silverado	Lynwood	Gage
10/20/2010	-44.36	-44.43	-44.41	-72.68	-49.05	-10.82
10/28/2010	-44.51	-44.71	-44.58	-71.50	-48.62	-8.75
12/23/2010	-29.58	-29.54	-29.5	-37.15	-28.25	-2.42
1/12/2011	-23.83	-23.89	-23.88	-33.22	-25.78	0.11
2/2/2011	-22.51	-22.58	-22.56	-41.66	-28.52	0.31
3/17/2011	-23.60	-23.55	-23.44	-51.71	-35.59	-2.24
6/30/2011	-9.56	-9.77	-9.61	-28.01	-19.99	0.80
9/21/2011	1.67	1.41	1.63	-8.95	-12.77	0.01
), 21, 2011	ZONE 7	1.71	1.03	1 0.75	12.//	0.01
Depth of Well	60-70	ı			Ι	
Aquifer Name	Gaspur					
10/20/2010	-2.04					
10/28/2010	-1.61					
12/23/2010	2.90					
1/12/2011	3.90					
1/12/2011						+
+	2 70				•	Ī
2/2/2011	3.78					
+	3.78 3.26 3.55					

---

TABLE 2.1 GROUNDWATER ELEVATIONS, WATER YEAR 2010-2011 Page 9 of 10

	ZONE 1	ZONE 2	ZONE 3	ZONE 4	ZONE 5	ZONE 6
South Gate #1					Reference Po	oint Elevation: 102.73
Depth of Well	1440-1460	1320-1340	910-930	565-585	220-240	
Aquifer Name	Pico Formation	Sunnyside	Silverado	Lynwood	Exposition	
10/5/2010	-8.09	-5.45	-1.46	-2.15	39.70	
12/15/2010	-3.43	-0.92	3.90	2.77	40.10	
3/23/2011	7.13	9.79	12.71	7.00	41.10	
6/22/2011	10.24	12.09	12.84	6.85	40.81	
9/29/2011	7.11	8.26	11.12	6.92	41.25	
Westchester #1					Reference Po	oint Elevation: 124.27
Depth of Well	740-760	560-580	455-475	310-330	215-235	
Aquifer Name	Pico Formation	Sunnyside	Silverado	Lynwood	Gage	
12/15/2010	2.56	8.91	9.10	9.08	9.13	
3/23/2011	2.84	9.01	9.20	9.22	9.28	
4/14/2011	2.52	8.84	8.88	8.92	9.01	
6/17/2011	2.60	8.93	9.14	9.16	9.24	
9/22/2011	2.11	8.77	8.95	8.95	9.02	
Whittier #1		<u> </u>				oint Elevation: 217.88
Depth of Well	1180-1200	920-940	600-620	450-470	200-220	
Aquifer Name	Sunnyside	Sunnyside	Silverado	Lynwood	Gage	
10/28/2010	119.00	119.05	111.05	108.98	199.48	
12/15/2010	119.05	119.06	111.33	109.43	199.52	
3/22/2011	119.05	119.03	112.67	111.17	201.58	
5/2/2011	119.43	119.35	113.33	111.99	201.84	
6/28/2011	119.89	119.93	113.77	112.46	201.61	
9/26/2011	120.30	120.35	114.41	113.09	201.08	
Whittier #2	120.50	120.33	114.41	113.07		oint Elevation: 165.17
Depth of Well	1370-1390	1090-1110	655-675	425-445	315-335	150-170
Aquifer Name	Sunnyside	Sunnyside	Silverado	Silverado	Lynwood	Gardena
11/10/2010	83.67	84.11	71.34	73.92	97.14	104.79
12/30/2010	90.92	91.37	90.98	94.58	107.12	110.28
3/17/2011	98.37	98.62	101.05	102.69	114.07	117.12
6/22/2011	100.98	101.13	102.82	102.09	119.20	124.00
9/27/2011	100.71	100.87	100.62	97.69	114.29	121.28
Willowbrook #1	100.71	100.87	100.02	91.09		Point Elevation: 96.21
Depth of Well	885-905	500-520	360-380	200-220	Reference I	Oint Elevation. 90.21
Aquifer Name	Sunnyside	Silverado	Lynwood	Gage		
10/25/2010	-53.54	-38.67	-43.3	-42.75		
11/28/2010	-52.84	-38.34	-43.4	-42.63		
12/23/2010	-49.66	-37.75	-42.76	-42.13		
1/19/2011	-46.35	-37.04	-41.74	-41.28		
2/15/2011	-46.24	-37.13	-41.74	-41.23		
3/15/2011 4/14/2011	-46.00 -46.21	-36.76 -36.91	-40.75 -40.77	-40.3 -40.29		1
	-45.28	-36.57	-40.77	-40.29		1
4/27/2011 5/11/2011						1
5/11/2011	-43.19	-36.35	-40.28	-39.96		<del> </del>
6/15/2011	-41.58	-36.16	-40.18	-39.90		<del> </del>
7/21/2011	-41.73 -41.33	-36.74 -36.79	-40.99 -41.24	-40.37 -40.61		
8/11/2011						

•••

# TABLE 2.1 GROUNDWATER ELEVATIONS, WATER YEAR 2010-2011 Page 10 of 10

	ZONE 1	ZONE 2	ZONE 3	ZONE 4	ZONE 5	ZONE 6
Vilmington #1					Reference Po	int Elevation: 40.8
Depth of Well	915-935	780-800	550-570	225-245	120-140	
Aquifer Name	Sunnyside	Sunnyside	Silverado	Lynwood	Gage	
10/14/2010	-44.51	-45.14	-45.09	-16.34	-13.10	
11/15/2010	-44.94	-45.43	-45.49	-16.90	-12.51	
12/31/2010	-45.07	-45.66	-45.65	-15.16	-11.72	
2/3/2011	-46.73	-47.38	-47.33	-15.53	-12.04	
3/29/2011	-46.73	-47.29	-47.19	-14.84	-11.35	
5/17/2011	-49.38	-49.94	-49.88	-15.16	-11.52	
6/16/2011	-48.60	-49.23	-49.09	-14.73	-11.02	
9/19/2011	-46.61	-47.22	-47.14	-14.26	-10.69	
Vilmington #2					Reference Po	int Elevation: 29.
Depth of Well	950-970	755-775	540-560	390-410	120-140	
Aquifer Name	Sunnyside	Silverado	Lynwood	Lynwood	Gage	
11/16/2010	-34.60	-30.12	-25.67	-24.80	-6.44	
12/31/2010	-34.36	-29.89	-25.29	-24.37	-6.43	
3/29/2011	-35.08	-30.11	-25.23	-24.21	-6.30	
6/20/2011	-36.05	-30.68	-25.66	-24.59	-6.37	
9/20/2011	-34.85	-29.44	-26.03	-24.06	-6.17	
Whittier Narrows #1					Reference Poir	nt Elevation: 214.9
Depth of Well	749-769	609.5-629	462.5-482.5	392.5-402	334-343.5	272.5-282.5
Aquifer Name	Sunnyside	Sunnyside	Sunnyside	Silverado	Silverado	Lynwood
3/17/2011	185.04	186.49	187.99	190.62	191.5	192.43
9/14/2011	182.24	183.88	185.33	187.54	188.34	189.80
	ZONE 7	ZONE 8	ZONE 9			
Depth of Well	233.5-243	163-173	95-104.5			
Aquifer Name	Jefferson	Gardena	Gaspur			
3/17/2011	192.41	192.25	191.59			
9/14/2011	190.26	190.42	189.95			
Whittier Narrows #2					Reference Poin	nt Elevation: 209.
Depth of Well	659-678	579-598	469-488	419-428	329-338	263-273
Aquifer Name	Pico Formation	Not Defined				
3/17/2011	-10.80	-10.61	-9.27	-0.02	118.9	173.16
9/15/2011	-10.45	-10.27	-9.13	-0.69	117.21	171.80
	ZONE 7	ZONE 8	ZONE 9			
Depth of Well	214-224	136-145	91-100			
Aquifer Name	Not Defined	Not Defined	Gardena			
3/17/2011	174.38	175.80	178.05			
9/15/2011	172.64	173.91	177.79			

• • •

# TABLE 3.1 CENTRAL BASIN WATER QUALITY RESULTS REGIONAL GROUNDWATER MONITORING - WATER YEAR 2010-11

Page 1 of 30

Constituents				Bell #1											
Constituents	Units	MCL	Type	Zor 05/31/11	ne 1 08/31/11	Zor 05/31/11	ne 2 08/31/11	Zor 05/31/11	ne 3 08/31/11	Zoi 05/31/11	ne 4 08/31/11	Zo 05/31/11	ne 5 08/31/11	Zor 05/31/11	ne 6 08/31/11
General Minerals				05/51/11	00/31/11	05/51/11	00/31/11	05/51/11	00/31/11	00/01/11	00/31/11	00/31/11	00/31/11	05/51/11	00/31/11
Total Dissolved Solid (TDS)	mg/l	1000	S	1000	1000	350	340	340	310	360	340	480	480	720	690
Cation Sum	meq/l			17	17	5.3	5.8	5	5.4	5.7	6	7.1	7.7	11	12
Anion Sum	meq/l	0.20	c	17	17	5.5	5.5	5.2	5.1	5.7	5.7	7.3	7.4	11 ND	11 ND
Iron, Total, ICAP Manganese, Total, ICAP/MS	mg/l ug/l	0.30	S	0.14	0.14	0.026 <b>81</b>	0.028 <b>78</b>	ND 51	ND 51	0.02 <b>79</b>	0.024 77	ND ND	ND ND	ND ND	ND ND
Turbidity	NTU	5	S	0.8	1.7	0.12	0.12	0.096	0.069	0.16	0.16	0.16	0.22	1.2	3.1
Alkalinity	mg/l	_		630	630	170	170	160	160	180	170	180	180	250	250
Boron	mg/l	1	N	1.7	1.7	0.13	0.15	0.12	0.13	0.15	0.16	0.14	0.15	0.16	0.17
Bicarbonate as HCO3,calculated	mg/l			760	760	200	200	190	190	210	210	220	220	300	300
Calcium, Total, ICAP	mg/l			13	13	49	53	43	46	55	59	71	76	120	120
Carbonate as CO3, Calculated	mg/l			15	22	2.3	ND	2.3	ND 160	2.6	ND	2.3	ND	3	ND 450
Hardness (Total, as CaCO3) Chloride	mg/l	500	S	58 140	57 140	160 21	180 23	150 28	160 30	190 25	200	250 49	270 53	420 110	450 110
Fluoride	mg/l mg/l	2	P	0.43	0.42	0.24	0.22	0.4	0.4	0.41	0.42	0.34	0.34	0.34	0.36
Hydroxide as OH, Calculated	mg/l			ND	ND	ND	ND	ND	ND	ND	ND	ND	ND	ND	ND
Langelier Index - 25 degree	None			1	1.2	0.8	0.72	0.75	0.35	0.9	0.62	0.96	0.71	1.3	1
Magnesium, Total, ICAP	None			6	6.1	10	11	10	11	13	14	18	19	31	33
Mercury	ug/l	2	P	ND	ND	ND	ND	ND	ND	ND	ND	ND	ND	ND	ND
Nitrate-N by IC	mg/l	10	P	ND	ND	ND	ND	ND	ND	ND	ND	1.4	1.7	2.7	2.8
Nitrite, Nitrogen by IC	mg/l	1	P	ND 5.6	ND	ND 26	ND 2.8	ND 2.2	ND	ND	ND 2.4	ND	ND 2.0	ND 2.8	ND
Potassium, Total, ICAP	mg/l			5.6 360	6.3	2.6 45	2.8 49	3.3 44	3.5 47	3.1	3.4 43	2.7	2.9 51	2.8	3 60
Sodium, Total, ICAP Sulfate	mg/l mg/l	500	S	ND	370 ND	74	73	55	52	71	69	47 110	110	55 140	130
Surfactants	mg/l	0.5	S	ND	ND ND	ND	ND	ND	ND	ND	ND	ND	ND	ND	ND
Total Nitrate, Nitrite-N, CALC	mg/l	10	P	ND	ND	ND	ND	ND	ND	ND	ND	1.4	1.7	2.7	2.8
Total Organic Carbon	mg/l			19	20	0.43	0.44	0.54	0.6	0.32	ND	ND	ND	0.47	0.45
Carbon Dioxide	mg/l			4.1	2.8	ND	2.4	ND	4.4	ND	3.7	2.1	4.1	3.3	6.6
General Physical Properties															
Apparent Color	ACU	15	S	250	200	ND 0.2	ND	3	ND 7.0	ND 0.2	ND	ND	ND 7.0	ND 0.2	ND
Lab pH Odor	Units TON	3	S	8.5 10	8.6 <b>3</b>	8.3	8.1	8.3 ND	7.8 ND	8.3 ND	8	8.2	7.9 ND	8.2 ND	7.9 ND
pH of CaCO3 saturation(25C)	Units	3	ى د	7.4	7.4	7.5	7.4	7.5	7.5	7.4	7.3	7.3	7.2	6.9	6.9
pH of CaCO3 saturation(60C)	Units			7	7	7	7	7.1	7	6.9	6.9	6.8	6.8	6.4	6.4
Specific Conductance	umho/cm	1600	S	0.14	0.14	0.026	0.028	ND	ND	0.02	0.024	ND	ND	ND	ND
Metals															
Aluminum, Total, ICAP/MS	ug/l	1000	P	ND	ND	ND	ND	ND	ND	ND	ND	ND	ND	ND	ND
Antimony, Total, ICAP/MS	ug/l	6	P	ND	ND	ND	ND	ND	ND	ND	ND	ND	ND	ND	ND
Arsenic, Total, ICAP/MS	ug/l	10	P	ND	1.1	ND	ND	ND	ND	1.2	1.1	3.8	3.5	2	1.7
Barium, Total, ICAP/MS	ug/l	1000	P	15	12	34	36	33	35	59	65	230	240	120	130
Beryllium, Total, ICAP/MS	ug/l	4	P	ND	ND	ND	ND	ND	ND	ND	ND	ND	ND	ND	ND
Cadmium, Total, ICAP/MS Copper, Total, ICAP/MS	ug/l ug/l	5 1300	P P	ND ND	ND ND	ND ND	ND ND	ND ND	ND ND	ND ND	ND ND	ND ND	ND ND	ND ND	ND ND
Chromium, Total, ICAP/MS	ug/l	50	P	1.1	1.6	ND ND	ND	ND ND	ND ND	ND ND	ND ND	1.3	1.4	5.1	4.3
Hexavalent Chromium	ug/l	50	-	ND	ND	ND	ND	ND	ND	ND	ND	0.67	1.3	4	4.1
Lead, Total, ICAP/MS	ug/l	15	P	ND	ND	ND	ND	ND	ND	ND	ND	ND	ND	ND	ND
Nickel, Total, ICAP/MS	ug/l	100	P	ND	ND	ND	ND	ND	ND	ND	ND	ND	ND	ND	ND
Selenium, Total, ICAP/MS	ug/l	50	P	ND	ND	ND	ND	ND	ND	ND	ND	11	9	5.6	5.4
Silver, Total, ICAP/MS	ug/l	100	S	ND	ND	ND	ND	ND	ND	ND	ND	ND	ND	ND	ND
Thallium, Total, ICAP/MS	ug/l	2	P	ND	ND	ND	ND	ND	ND	ND	ND	ND	ND	ND	ND
Zinc, Total, ICAP/MS	ug/l	5000	S	ND	ND	ND	ND	ND	ND	ND	ND	ND	ND	ND	ND
Volatile Organic Compounds															
Trichloroethylene (TCE)	ug/l	5	P	ND	ND	ND	ND	ND	ND	ND	ND	0.75	12	13	0.65
Tetrachloroethylene (PCE)	ug/l	5	P	ND	ND	ND	ND	ND	ND	ND	ND	ND	ND	ND	ND
1,1-Dichloroethylene cis-1,2-Dichloroethylene	ug/l	6	P	ND ND	ND ND	ND ND	ND ND	ND ND	ND ND	ND ND	ND ND	ND ND	ND ND	ND ND	ND
trans-1,2-Dichloroethylene	ug/l ug/l	6 10	P P	ND ND	ND ND	ND ND	ND ND	ND ND	ND ND	ND ND	ND ND	ND ND	ND ND	ND ND	ND ND
Chloroform (Trichloromethane)	ug/l ug/l	10	r	ND ND	ND ND	ND ND	ND ND	ND ND	ND ND	ND ND	ND ND	ND ND	ND ND	ND ND	ND ND
Carbon Tetrachloride	ug/l	0.5	P	ND ND	ND ND	ND ND	ND	ND ND	ND ND	ND ND	ND ND	ND ND	ND ND	ND ND	ND ND
1,1-Dichloroethane	ug/l	5	P	ND	ND	ND	ND	ND	ND	ND	ND	ND	ND	ND	ND
1,2-Dichloroethane	ug/l	0.5	P	ND	ND	ND	ND	ND	ND	ND	ND	ND	ND	ND	ND
Fluorotrichloromethane-Freon11	ug/l	150	P	ND	ND	ND	ND	ND	ND	ND	ND	ND	ND	ND	ND
Freon 113	ug/l	1200	P	ND	ND	ND	ND	ND	ND	ND	ND	ND	ND	ND	ND
Isopropylbenzene	ug/l	770	N	ND	ND	ND	ND	ND	ND	ND	ND	ND	ND	ND	ND
Dichlorodifluoromethane	ug/l	1000	N	ND	ND	ND	ND	ND	ND	ND	ND	ND	ND	ND	ND
m,p-Xylenes	ug/l	1750	P	ND	ND	ND	ND	ND	ND	ND	ND	ND	ND	ND	ND
Methylene Chloride	ug/l	5	P	ND	ND	ND	ND	ND	ND	ND	ND	ND	ND	ND	ND
Toluene	ug/l	150	P	ND	ND	ND	ND	ND	ND	ND	ND	ND	ND	ND	ND
Ethylbenzene	ug/l	300	N	ND	ND	ND	ND	ND	ND	ND	ND	ND	ND	ND	ND
Benzene	ug/l	1 12	P	ND	ND	ND	ND	ND	ND	ND	ND	ND	ND ND	ND	ND
MTBE Parchlorate	ug/l	13	P P	ND ND	ND ND	ND ND	ND ND	ND ND	ND ND	ND 0.63	ND ND	ND 2.3	ND 2.1	ND 5	ND 3
Perchlorate	ug/l	0	ľ	ND	ND	ND Primary MCI	(S): Secondari	ND	ND	0.03	ND	2.3	∠.1	)	3

MCL: Maximum Contaminant Level, bold value indicates concentration exceeds MCL. (P): Primary MCL (S): Secondary MCL (N): Notification Level (ND): Not Detected

# TABLE 3.1 CENTRAL BASIN WATER QUALITY RESULTS REGIONAL GROUNDWATER MONITORING - WATER YEAR 2010-11

Page 2 of 30

Constituents								В	ell Ga	ardens #1					
Constituents	Units	MCL	Type	Zor 05/05/11	ne 1 09/23/11	Zor 05/05/11	ne 2 09/23/11	Zor 05/05/11	ne 3 09/23/11	Zoi 05/05/11	ne 4 09/23/11	Zoi 05/05/11	ne 5 09/23/11	Zor 05/05/11	ne 6 09/23/11
General Minerals		K	1	03/03/11	09/23/11	03/03/11	09/23/11	03/03/11	09/23/11	03/03/11	09/23/11	03/03/11	09/23/11	03/03/11	09/23/11
Total Dissolved Solid (TDS)	mg/l	1000	S	470	460	290	300	470	450	360	350	370	370	350	370
Cation Sum	meq/l			7.5	7.3	5.1	4.8	7.2	7	5.7	5.5	5.8	5.8	5.4	5.7
Anion Sum	meq/l			7.5	7.4	5	4.9	7.3	7.3	5.9	5.6	5.9	6	5.6	5.9
Iron, Total, ICAP	mg/l	0.30	S	0.042	0.041	ND 50	ND 40	ND	ND	ND	ND	ND	ND	ND	ND
Manganese, Total, ICAP/MS	ug/l NTU	50	S	40 0.45	37 0.14	50 0.25	48 0.082	ND 0.13	ND 0.086	ND 0.13	ND 0.36	ND 0.069	ND 0.15	ND 0.24	ND 0.055
Turbidity Alkalinity	mg/l	3	3	170	160	160	160	150	0.086	160	120	150	150	120	150
Boron	mg/l	1	N	0.056	ND	0.14	0.12	0.17	0.16	0.16	0.15	0.17	0.16	0.16	0.15
Bicarbonate as HCO3,calculated	mg/l			210	200	200	190	180	180	190	140	180	180	150	180
Calcium, Total, ICAP	mg/l			99	97	42	38	75	73	57	52	56	56	50	57
Carbonate as CO3, Calculated	mg/l			ND	ND	ND	ND	ND	ND	ND	ND	ND	ND	ND	ND
Hardness (Total, as CaCO3)	mg/l			310	300	140	130	240	240	190	170	190	190	170	190
Chloride	mg/l	500	S	52	52	31	30	65	67	39	53	46	48	50	41
Fluoride	mg/l	2	P	0.18	0.2	0.28	0.3	0.3	0.31	0.34	0.4	0.21	0.22	0.4	0.35
Hydroxide as OH, Calculated  Langelier Index - 25 degree	mg/l None			ND 0.96	ND 0.95	ND 0.64	ND 0.51	ND 0.71	ND 0.59	ND 0.43	ND 0.29	ND 0.3	ND 0.31	ND 0.31	ND 0.45
Magnesium, Total, ICAP	None			14	14	8.4	7.7	14	13	11	10	12	12	9.9	11
Mercury	ug/l	2	P	ND	ND	ND	ND	ND	ND	ND	ND	ND	ND	ND	ND
Nitrate-N by IC	mg/l	10	P	ND	ND	ND	ND	2.4	2.5	1.7	1.6	2.1	2.2	1.6	1.8
Nitrite, Nitrogen by IC	mg/l	1	P	ND	ND	ND	ND	ND	ND	ND	ND	ND	ND	ND	ND
Potassium, Total, ICAP	mg/l			2.2	2.2	2.6	2.4	3.5	3.4	3.2	3.1	3.1	3	3.2	3.1
Sodium, Total, ICAP	mg/l			29	29	53	50	52	51	43	47	45	45	47	43
Sulfate	mg/l	500	S	130	130	40	39	110	110	74	80	71	74	79	75
Surfactants	mg/l	0.5	S	ND	ND	ND	ND	ND 2.4	ND	ND	ND	ND	ND	ND	ND 1.0
Total Organia Carbon	mg/l	10	P	ND 0.34	ND 0.48	ND 0.39	ND 0.6	2.4	2.5	1.7 0.38	1.6 0.51	2.1	2.2	1.6 0.35	1.8
Total Organic Carbon Carbon Dioxide	mg/l			2.8	0.48 2.6	2.2	2.6	0.56 2.9	0.62 3.4	4.5	3.2	0.34 5.6	0.48 5.2	3.2	0.46 3.9
General Physical Properties	mg/l			2.8	2.0	2.2	2.0	2.9	3.4	4.3	3.2	3.0	3.2	3.2	3.9
Apparent Color	ACU	15	S	ND	ND	ND	ND	ND	ND	ND	ND	ND	ND	ND	ND
Lab pH	Units		~	8.1	8.1	8.2	8.1	8	7.9	7.8	7.9	7.7	7.8	7.9	7.9
Odor	TON	3	S	2	2	1	ND	ND	ND	ND	ND	ND	ND	ND	ND
pH of CaCO3 saturation(25C)	Units			7.1	7.2	7.5	7.6	7.3	7.3	7.4	7.6	7.4	7.4	7.6	7.4
pH of CaCO3 saturation(60C)	Units			6.7	6.7	7.1	7.1	6.9	6.9	7	7.1	7	7	7.1	7
	ımho/cm	1600	S	0.042	0.041	ND	ND	ND	ND	ND	ND	ND	ND	ND	ND
Metals															
Aluminum, Total, ICAP/MS	ug/l	1000	P	ND	ND	ND	ND	ND	ND	ND	ND	ND	ND	ND	ND
Antimony, Total, ICAP/MS	ug/l	6	P	ND	ND	ND	ND	ND 2.0	ND	ND	ND	ND 1.2	ND	ND	ND
Antimony, Total, ICAP/MS Arsenic, Total, ICAP/MS	ug/l	10	P	1.9	2	ND	ND	2.8	2.7	2	2.2	1.2	1.2	2.4	1.8
Antimony, Total, ICAP/MS Arsenic, Total, ICAP/MS Barium, Total, ICAP/MS	ug/l ug/l	10 1000	P P	1.9 99	2 98	ND 63	ND 62	2.8 130	2.7 120	2 53	2.2 48	1.2 58	1.2 59	2.4 47	1.8 50
Antimony, Total, ICAP/MS Arsenic, Total, ICAP/MS Barium, Total, ICAP/MS Beryllium, Total, ICAP/MS	ug/l ug/l ug/l	10 1000 4	P P	1.9 99 ND	2 98 ND	ND 63 ND	ND 62 ND	2.8 130 ND	2.7 120 ND	2 53 ND	2.2 48 ND	1.2 58 ND	1.2 59 ND	2.4 47 ND	1.8 50 ND
Antimony, Total, ICAP/MS Arsenic, Total, ICAP/MS Barium, Total, ICAP/MS Beryllium, Total, ICAP/MS Cadmium, Total, ICAP/MS	ug/l ug/l ug/l ug/l	10 1000 4 5	P P P	1.9 99 ND ND	2 98 ND ND	ND 63 ND ND	ND 62 ND ND	2.8 130 ND ND	2.7 120 ND ND	2 53 ND ND	2.2 48 ND ND	1.2 58 ND ND	1.2 59 ND ND	2.4 47 ND ND	1.8 50 ND ND
Antimony, Total, ICAP/MS Arsenic, Total, ICAP/MS Barium, Total, ICAP/MS Beryllium, Total, ICAP/MS Cadmium, Total, ICAP/MS Copper, Total, ICAP/MS	ug/l ug/l ug/l ug/l ug/l	10 1000 4 5 1300	P P P P	1.9 99 ND ND ND	2 98 ND ND ND	ND 63 ND ND ND	ND 62 ND ND ND	2.8 130 ND ND ND	2.7 120 ND ND ND	2 53 ND ND ND	2.2 48 ND ND ND	1.2 58 ND ND ND	1.2 59 ND ND ND	2.4 47 ND ND ND	1.8 50 ND ND ND
Antimony, Total, ICAP/MS Arsenic, Total, ICAP/MS Barium, Total, ICAP/MS Beryllium, Total, ICAP/MS Cadmium, Total, ICAP/MS Copper, Total, ICAP/MS Chromium, Total, ICAP/MS	ug/l ug/l ug/l ug/l ug/l ug/l	10 1000 4 5	P P P	1.9 99 ND ND ND ND	2 98 ND ND ND ND	ND 63 ND ND ND ND ND	ND 62 ND ND ND ND ND	2.8 130 ND ND ND ND	2.7 120 ND ND ND ND	2 53 ND ND ND ND	2.2 48 ND ND ND ND ND	1.2 58 ND ND ND ND	1.2 59 ND ND ND ND	2.4 47 ND ND ND 1	1.8 50 ND ND ND ND
Antimony, Total, ICAP/MS Arsenic, Total, ICAP/MS Barium, Total, ICAP/MS Beryllium, Total, ICAP/MS Cadmium, Total, ICAP/MS Copper, Total, ICAP/MS Chromium, Total, ICAP/MS Chromium, Total, ICAP/MS	ug/l ug/l ug/l ug/l ug/l ug/l ug/l ug/l	10 1000 4 5 1300 50	P P P P	1.9 99 ND ND ND	2 98 ND ND ND	ND 63 ND ND ND	ND 62 ND ND ND	2.8 130 ND ND ND	2.7 120 ND ND ND	2 53 ND ND ND	2.2 48 ND ND ND	1.2 58 ND ND ND	1.2 59 ND ND ND	2.4 47 ND ND ND	1.8 50 ND ND ND
Antimony, Total, ICAP/MS Arsenic, Total, ICAP/MS Barium, Total, ICAP/MS Beryllium, Total, ICAP/MS Cadmium, Total, ICAP/MS Copper, Total, ICAP/MS Chromium, Total, ICAP/MS Hexavalent Chromium Lead, Total, ICAP/MS	ug/l ug/l ug/l ug/l ug/l ug/l ug/l ug/l	10 1000 4 5 1300 50	P P P P	1.9 99 ND ND ND ND ND ND	2 98 ND ND ND ND ND ND	ND 63 ND	ND 62 ND	2.8 130 ND ND ND ND 1.2 0.42	2.7 120 ND ND ND ND ND ND ND	2 53 ND ND ND ND 1.1 0.55	2.2 48 ND ND ND ND ND O.46 ND	1.2 58 ND ND ND 1.1 0.56	1.2 59 ND ND ND 1.1 0.55	2.4 47 ND ND ND 1 0.47	1.8 50 ND ND ND ND ND ND
Antimony, Total, ICAP/MS Arsenic, Total, ICAP/MS Barium, Total, ICAP/MS Beryllium, Total, ICAP/MS Cadmium, Total, ICAP/MS Copper, Total, ICAP/MS Chromium, Total, ICAP/MS Chromium, Total, ICAP/MS	ug/l ug/l ug/l ug/l ug/l ug/l ug/l ug/l	10 1000 4 5 1300 50	P P P P P	1.9 99 ND ND ND ND ND	2 98 ND ND ND ND ND	ND 63 ND ND ND ND ND ND ND ND	ND 62 ND ND ND ND ND ND ND ND	2.8 130 ND ND ND ND 1.2 0.42 ND	2.7 120 ND ND ND ND ND ND	2 53 ND ND ND ND 1.1 0.55	2.2 48 ND ND ND ND ND 0.46	1.2 58 ND ND ND ND 1.1 0.56	1.2 59 ND ND ND ND 1.1 0.55	2.4 47 ND ND ND 1 0.47	1.8 50 ND ND ND ND ND ND ND
Antimony, Total, ICAP/MS Arsenic, Total, ICAP/MS Barium, Total, ICAP/MS Beryllium, Total, ICAP/MS Beryllium, Total, ICAP/MS Cadmium, Total, ICAP/MS Copper, Total, ICAP/MS Chromium, Total, ICAP/MS Hexavalent Chromium Lead, Total, ICAP/MS Nickel, Total, ICAP/MS	ug/l ug/l ug/l ug/l ug/l ug/l ug/l ug/l	10 1000 4 5 1300 50 15 100	P P P P P P	1.9 99 ND ND ND ND ND ND ND	2 98 ND ND ND ND ND ND ND	ND 63 ND	ND 62 ND	2.8 130 ND ND ND ND 1.2 0.42 ND ND ND	2.7 120 ND ND ND ND ND ND ND ND ND ND ND ND	2 53 ND ND ND 1.1 0.55 ND ND	2.2 48 ND	1.2 58 ND ND ND 1.1 0.56 ND	1.2 59 ND ND ND 1.1 0.55 ND	2.4 47 ND ND ND 1 0.47 ND ND ND	1.8 50 ND
Antimony, Total, ICAP/MS Arsenic, Total, ICAP/MS Barium, Total, ICAP/MS Beryllium, Total, ICAP/MS Cadmium, Total, ICAP/MS Copper, Total, ICAP/MS Chromium, Total, ICAP/MS Hexavalent Chromium Lead, Total, ICAP/MS Nickel, Total, ICAP/MS Selenium, Total, ICAP/MS	ug/l ug/l ug/l ug/l ug/l ug/l ug/l ug/l	10 1000 4 5 1300 50 15 100 50	P P P P P P P	1.9 99 ND ND ND ND ND ND ND ND ND	2 98 ND ND ND ND ND ND ND ND ND ND	ND 63 ND	ND 62 ND	2.8 130 ND ND ND 1.2 0.42 ND ND ND	2.7 120 ND ND ND ND ND ND ND ND ND ND ND ND ND	2 53 ND ND ND 1.1 0.55 ND ND ND	2.2 48 ND	1.2 58 ND ND ND 1.1 0.56 ND ND	1.2 59 ND ND ND 1.1 0.55 ND ND	2.4 47 ND ND ND 1 0.47 ND	1.8 50 ND
Antimony, Total, ICAP/MS Arsenic, Total, ICAP/MS Barium, Total, ICAP/MS Beryllium, Total, ICAP/MS Cadmium, Total, ICAP/MS Copper, Total, ICAP/MS Chromium, Total, ICAP/MS Chromium, Total, ICAP/MS Lead, Total, ICAP/MS Nickel, Total, ICAP/MS Selenium, Total, ICAP/MS Silver, Total, ICAP/MS	ug/l ug/l ug/l ug/l ug/l ug/l ug/l ug/l	10 1000 4 5 1300 50 15 100 50	P P P P P P P S	1.9 99 ND	2 98 ND ND ND ND ND ND ND ND ND ND ND ND	ND 63 ND	ND 62 ND	2.8 130 ND ND ND 1.2 0.42 ND	2.7 120 ND ND ND ND ND ND 0.34 ND ND ND ND	2 53 ND ND ND 1.1 0.55 ND ND ND ND ND	2.2 48 ND	1.2 58 ND ND ND 1.1 0.56 ND ND ND	1.2 59 ND ND ND 1.1 0.55 ND ND ND	2.4 47 ND ND ND 1 0.47 ND	1.8 50 ND
Antimony, Total, ICAP/MS Arsenic, Total, ICAP/MS Barium, Total, ICAP/MS Beryllium, Total, ICAP/MS Cadmium, Total, ICAP/MS Copper, Total, ICAP/MS Chromium, Total, ICAP/MS Hexavalent Chromium Lead, Total, ICAP/MS Nickel, Total, ICAP/MS Selenium, Total, ICAP/MS Silver, Total, ICAP/MS Thallium, Total, ICAP/MS	ug/l ug/l ug/l ug/l ug/l ug/l ug/l ug/l	10 1000 4 5 1300 50 15 100 50 100 2	P P P P P P S P	1.9 99 ND ND ND ND ND ND ND ND ND ND ND ND ND	2 98 ND ND ND ND ND ND ND ND ND ND ND ND ND	ND 63 ND	ND	2.8 130 ND ND ND ND 1.2 0.42 ND	2.7 120 ND ND ND ND ND 0.34 ND ND ND ND ND	2 53 ND ND ND 1.1 0.55 ND ND ND ND ND	2.2 48 ND	1.2 58 ND ND ND 1.1 0.56 ND ND ND ND	1.2 59 ND ND ND 1.1 0.55 ND ND ND ND ND	2.4 47 ND ND ND 1 0.47 ND	1.8 50 ND
Antimony, Total, ICAP/MS Arsenic, Total, ICAP/MS Barium, Total, ICAP/MS Beryllium, Total, ICAP/MS Cadmium, Total, ICAP/MS Copper, Total, ICAP/MS Copper, Total, ICAP/MS Chromium, Total, ICAP/MS Chromium, Total, ICAP/MS Hexavalent Chromium Lead, Total, ICAP/MS Nickel, Total, ICAP/MS Silver, Total, ICAP/MS Silver, Total, ICAP/MS Silver, Total, ICAP/MS Zinc, Total, ICAP/MS Volatile Organic Compounds Trichloroethylene (TCE)	ug/l ug/l ug/l ug/l ug/l ug/l ug/l ug/l	10 1000 4 5 1300 50 15 100 50 100 2	P P P P P P P S P S P	1.9 99 ND ND ND ND ND ND ND ND ND ND ND ND ND	2 98 ND ND ND ND ND ND ND ND ND ND ND ND ND	ND 63 ND	ND	2.8 130 ND ND ND ND 1.2 0.42 ND	2.7 120 ND ND ND ND ND 0.34 ND ND ND ND ND	2 53 ND ND ND 1.1 0.55 ND ND ND ND ND	2.2 48 ND	1.2 58 ND ND ND 1.1 0.56 ND ND ND ND	1.2 59 ND ND ND 1.1 0.55 ND ND ND ND ND	2.4 47 ND ND ND 1 0.47 ND	1.8 50 ND
Antimony, Total, ICAP/MS Arsenic, Total, ICAP/MS Barium, Total, ICAP/MS Beryllium, Total, ICAP/MS Beryllium, Total, ICAP/MS Cadmium, Total, ICAP/MS Copper, Total, ICAP/MS Chromium, Total, ICAP/MS Chromium, Total, ICAP/MS Hexavalent Chromium Lead, Total, ICAP/MS Nickel, Total, ICAP/MS Silver, Total, ICAP/MS Silver, Total, ICAP/MS Thallium, Total, ICAP/MS Volatile Organic Compounds Trichloroethylene (TCE) Tetrachloroethylene (PCE)	ug/l ug/l ug/l ug/l ug/l ug/l ug/l ug/l	10 1000 4 5 1300 50 15 100 50 2 5000	P P P P P P P P P P P P P P P P P P P	1.9 99 ND	2 98 ND ND ND ND ND ND ND ND ND ND ND ND ND	ND 63 ND	ND	2.8 130 ND ND ND ND 1.2 0.42 ND	2.7 120 ND	2 53 ND ND ND 1.1 0.55 ND ND ND ND ND ND ND ND	2.2 48 ND	1.2 58 ND ND ND 1.1 0.56 ND ND ND ND ND ND ND ND	1.2 59 ND ND ND 1.1 0.55 ND ND ND ND ND ND ND ND ND ND ND ND ND	2.4 47 ND ND ND 1 0.47 ND	1.8 50 ND
Antimony, Total, ICAP/MS Arsenic, Total, ICAP/MS Barium, Total, ICAP/MS Beryllium, Total, ICAP/MS Beryllium, Total, ICAP/MS Cadmium, Total, ICAP/MS Copper, Total, ICAP/MS Chromium, Total, ICAP/MS Hexavalent Chromium Lead, Total, ICAP/MS Nickel, Total, ICAP/MS Selenium, Total, ICAP/MS Silver, Total, ICAP/MS Thallium, Total, ICAP/MS Zinc, Total, ICAP/MS Trichloroethylene (TCE) Tetrachloroethylene I,1-Dichloroethylene	ug/l ug/l ug/l ug/l ug/l ug/l ug/l ug/l	10 1000 4 5 1300 50 15 100 50 100 2 5000 5 5 5 6	P P P P P P P P P P P P P P P P P P P	1.9 99 ND ND ND ND ND ND ND ND ND ND ND ND ND	2 98 ND ND ND ND ND ND ND ND ND ND ND ND ND	ND   63   ND   ND   ND   ND   ND   ND   ND   N	ND	2.8 130 ND ND ND ND 1.2 0.42 ND	2.7 120 ND	2 53 ND ND ND 1.1 0.55 ND ND ND ND ND ND ND ND ND	2.2 48 ND	1.2 58 ND ND ND ND 1.1 0.56 ND ND ND ND ND ND ND ND ND ND ND ND ND	1.2 59 ND ND ND ND 1.1 0.55 ND ND ND ND ND ND ND ND ND ND ND ND ND	2.4 47 ND	1.8 50 ND
Antimony, Total, ICAP/MS Arsenic, Total, ICAP/MS Barium, Total, ICAP/MS Beryllium, Total, ICAP/MS Beryllium, Total, ICAP/MS Cadmium, Total, ICAP/MS Copper, Total, ICAP/MS Chromium, Total, ICAP/MS Hexavalent Chromium Lead, Total, ICAP/MS Nickel, Total, ICAP/MS Selenium, Total, ICAP/MS Silver, Total, ICAP/MS Thallium, Total, ICAP/MS Zinc, Total, ICAP/MS Trichloroethylene (TCE) Tetrachloroethylene cis-1,2-Dichloroethylene	ug/l ug/l ug/l ug/l ug/l ug/l ug/l ug/l	10 1000 4 5 1300 50 15 100 2 5000 5 5 6 6	P P P P P P P P P P P P P P P P P P P	1.9 99 ND	2 98 ND ND ND ND ND ND ND ND ND ND ND ND ND	ND	ND	2.8 130 ND ND ND ND 1.2 0.42 ND	2.7 120 ND	2 53 ND ND ND ND ND ND ND ND ND ND ND ND ND	2.2 48 ND	1.2 58 ND ND ND 1.1 0.56 ND	1.2 59 ND	2.4 47 ND ND ND 1 0.47 ND	1.8 50 ND
Antimony, Total, ICAP/MS Arsenic, Total, ICAP/MS Barium, Total, ICAP/MS Beryllium, Total, ICAP/MS Beryllium, Total, ICAP/MS Cadmium, Total, ICAP/MS Copper, Total, ICAP/MS Chromium, Total, ICAP/MS Hexavalent Chromium Lead, Total, ICAP/MS Nickel, Total, ICAP/MS Selenium, Total, ICAP/MS Silver, Total, ICAP/MS Thallium, Total, ICAP/MS Zinc, Total, ICAP/MS Zinc, Total, ICAP/MS Trichloroethylene (TCE) Tetrachloroethylene cis-1,2-Dichloroethylene trans-1,2-Dichloroethylene	ug/l ug/l ug/l ug/l ug/l ug/l ug/l ug/l	10 1000 4 5 1300 50 15 100 50 100 2 5000 5 5 5 6	P P P P P P P P P P P P P P P P P P P	1.9 99 ND	2 98 ND ND ND ND ND ND ND ND ND ND ND ND ND	ND   63   ND   ND   ND   ND   ND   ND   ND   N	ND	2.8 130 ND ND ND ND 1.2 0.42 ND	2.7 120 ND	2 53 ND ND ND 1.1 0.55 ND ND ND ND ND ND ND ND ND ND ND ND ND	2.2 48 ND	1.2 58 ND ND ND 1.1 0.56 ND	1.2 59 ND ND ND 1.1 0.55 ND	2.4 47 ND ND ND 1 0.47 ND	1.8 50 ND
Antimony, Total, ICAP/MS Arsenic, Total, ICAP/MS Barium, Total, ICAP/MS Beryllium, Total, ICAP/MS Beryllium, Total, ICAP/MS Cadmium, Total, ICAP/MS Cadmium, Total, ICAP/MS Copper, Total, ICAP/MS Chromium, Total, ICAP/MS Chromium, Total, ICAP/MS ICAP/MS Nickel, Total, ICAP/MS Nickel, Total, ICAP/MS Selenium, Total, ICAP/MS Silver, Total, ICAP/MS Thallium, Total, ICAP/MS Zinc, Total, ICAP/MS Volatile Organic Compounds Trichloroethylene (TCE) Tetrachloroethylene (PCE) 1,1-Dichloroethylene cis-1,2-Dichloroethylene Chloroform (Trichloromethane)	ug/l ug/l ug/l ug/l ug/l ug/l ug/l ug/l	10 1000 4 5 1300 50 15 100 2 5000 5 5 6 6 6	P P P P P P P P P P P P P P P P P P P	1.9 99 ND	2 98 ND ND ND ND ND ND ND ND ND ND ND ND ND	ND	ND	2.8 130 ND ND ND ND 1.2 0.42 ND	2.7 120 ND	2 53 ND ND ND 1.1 0.55 ND ND ND ND ND ND ND ND ND ND ND ND ND	2.2 48 ND	1.2 58 ND ND ND 1.1 0.56 ND	1.2 59 ND ND ND 1.1 0.55 ND	2.4 47 ND ND ND 1 0.47 ND	1.8 50 ND
Antimony, Total, ICAP/MS Arsenic, Total, ICAP/MS Barium, Total, ICAP/MS Beryllium, Total, ICAP/MS Beryllium, Total, ICAP/MS Cadmium, Total, ICAP/MS Cadmium, Total, ICAP/MS Copper, Total, ICAP/MS Chromium, Total, ICAP/MS Chromium, Total, ICAP/MS Icad, Total, ICAP/MS Nickel, Total, ICAP/MS Selenium, Total, ICAP/MS Silver, Total, ICAP/MS Thallium, Total, ICAP/MS Zinc, Total, ICAP/MS Volatile Organic Compounds Trichloroethylene (TCE) Tetrachloroethylene (PCE) I,1-Dichloroethylene cis-1,2-Dichloroethylene trans-1,2-Dichloroethylene Chloroform (Trichloromethane) Carbon Tetrachloride	ug/l ug/l ug/l ug/l ug/l ug/l ug/l ug/l	10 1000 4 5 1300 50 15 100 2 5000 5 5 6 6 6 10	P P P P P P P P P P P P P P P P P P P	1.9 99 ND	2 98 ND ND ND ND ND ND ND ND ND ND ND ND ND	ND	ND	2.8 130 ND ND ND ND 1.2 0.42 ND	2.7 120 ND	2 53 ND ND ND 1.1 0.55 ND ND ND ND ND ND ND ND ND ND ND ND ND	2.2 48 ND	1.2 58 ND ND ND ND 1.1 0.56 ND	1.2 59 ND ND ND 1.1 0.55 ND	2.4 47 ND ND ND 1 0.47 ND	1.8 50 ND
Antimony, Total, ICAP/MS Arsenic, Total, ICAP/MS Barium, Total, ICAP/MS Beryllium, Total, ICAP/MS Beryllium, Total, ICAP/MS Cadmium, Total, ICAP/MS Cadmium, Total, ICAP/MS Copper, Total, ICAP/MS Chromium, Total, ICAP/MS Chromium, Total, ICAP/MS Icad, Total, ICAP/MS Nickel, Total, ICAP/MS Silver, Total, ICAP/MS Silver, Total, ICAP/MS Thallium, Total, ICAP/MS Zinc, Total, ICAP/MS Volatile Organic Compounds Trichloroethylene (TCE) Tetrachloroethylene (TCE) 1,1-Dichloroethylene trans-1,2-Dichloroethylene Chloroform (Trichloromethane) Carbon Tetrachloride 1,1-Dichloroethylene	ug/l ug/l ug/l ug/l ug/l ug/l ug/l ug/l	10 1000 4 5 1300 50 15 100 2 5000 5 5 6 6 6 10	P P P P P P P P P P P P P P P P P P P	1.9 99 ND	2 98 ND ND ND ND ND ND ND ND ND ND ND ND ND	ND	ND	2.8 130 ND ND ND ND 1.2 0.42 ND	2.7 120 ND	2 53 ND ND ND 1.1 0.55 ND ND ND ND ND ND ND ND ND ND ND ND ND	2.2 48 ND	1.2 58 ND ND ND ND 1.1 0.56 ND	1.2 59 ND ND ND 1.1 0.55 ND	2.4 47 ND ND ND 1 0.47 ND	1.8 50 ND
Antimony, Total, ICAP/MS Arsenic, Total, ICAP/MS Barium, Total, ICAP/MS Beryllium, Total, ICAP/MS Cadmium, Total, ICAP/MS Copper, Total, ICAP/MS Chromium, Total, ICAP/MS Chromium, Total, ICAP/MS Chromium, Total, ICAP/MS Chromium, Total, ICAP/MS Hexavalent Chromium Lead, Total, ICAP/MS Nickel, Total, ICAP/MS Silver, Total, ICAP/MS Silver, Total, ICAP/MS Thallium, Total, ICAP/MS Volatile Organic Compounds Trichloroethylene (TCE) Tetrachloroethylene (PCE) 1,1-Dichloroethylene trans-1,2-Dichloroethylene Chloroform (Trichloromethane) Carbon Tetrachloride 1,1-Dichloroethylene 1,2-Dichloroethylene Carbon Tetrachloride 1,1-Dichloroethylene 1,2-Dichloroethylene Carbon Tetrachloride 1,1-Dichloroethylene	ug/l ug/l ug/l ug/l ug/l ug/l ug/l ug/l	10 1000 4 5 1300 50 15 100 50 100 2 5000 5 6 6 10 0.5 5 0.5	P P P P P P P P P P P P P P P P P P P	1.9 99 ND	2 98 ND	ND	ND	2.8 130 ND ND ND ND 1.2 0.42 ND	2.7 120 ND	2 53 ND ND ND 1.1 0.55 ND ND ND ND ND ND ND ND ND ND ND ND ND	2.2 48 ND	1.2 58 ND ND ND ND 1.1 0.56 ND	1.2 59 ND ND ND 1.1 0.55 ND	2.4 47 ND ND ND 1 0.47 ND	1.8 50 ND
Antimony, Total, ICAP/MS Arsenic, Total, ICAP/MS Barium, Total, ICAP/MS Beryllium, Total, ICAP/MS Beryllium, Total, ICAP/MS Cadmium, Total, ICAP/MS Copper, Total, ICAP/MS Chromium, Total, ICAP/MS Chromium, Total, ICAP/MS Hexavalent Chromium Lead, Total, ICAP/MS Nickel, Total, ICAP/MS Silver, Total, ICAP/MS Silver, Total, ICAP/MS Thallium, Total, ICAP/MS Thallium, Total, ICAP/MS Trichloroethylene (TCE) Tetrachloroethylene (PCE) 1,1-Dichloroethylene trans-1,2-Dichloroethylene Chloroform (Trichloromethane) Carbon Tetrachloride 1,1-Dichloroethylene 1,2-Dichloroethylene Carbon Tetrachloride 1,1-Dichloroethylene 1,2-Dichloroethylene Carbon Tetrachloride 1,1-Dichloroethylene 1,2-Dichloroethylene Indicated the State St	ug/l ug/l ug/l ug/l ug/l ug/l ug/l ug/l	10 1000 4 5 1300 50 100 50 100 2 5000 5 6 6 10 0.5 5 0.5 15	P P P P P P P P P P P P P P P P P P P	1.9 99 ND	2 98 ND	ND	ND	2.8 130 ND ND ND ND ND 1.2 0.42 ND	2.7 120 ND	2 53 ND ND ND ND 1.1 0.55 ND ND ND ND ND ND ND ND ND ND ND ND ND	2.2 48 ND	1.2 58 ND	1.2 59 ND	2.4 47 ND	1.8 50 ND
Antimony, Total, ICAP/MS Arsenic, Total, ICAP/MS Barium, Total, ICAP/MS Beryllium, Total, ICAP/MS Beryllium, Total, ICAP/MS Cadmium, Total, ICAP/MS Copper, Total, ICAP/MS Chromium, Total, ICAP/MS Chromium, Total, ICAP/MS Hexavalen Chromium Lead, Total, ICAP/MS Nickel, Total, ICAP/MS Selenium, Total, ICAP/MS Silver, Total, ICAP/MS Thallium, Total, ICAP/MS Thallium, Total, ICAP/MS Trichloroethylene (TCE) Tetrachloroethylene (PCE) 1,1-Dichloroethylene trans-1,2-Dichloroethylene Chloroform (Trichloromethane) Carbon Tetrachloride 1,1-Dichloroethylene 1,2-Dichloroethylene Carbon Tetrachloride 1,1-Dichloroethylene 1,2-Dichloroethylene Trans-1,2-Dichloroethylene Chloroform (Trichloromethane) Carbon Tetrachloride 1,1-Dichloroethylene Fluorotrichloromethane	ug/l ug/l ug/l ug/l ug/l ug/l ug/l ug/l	10 1000 4 5 1300 50 15 100 2 5000 5 5 6 6 6 10 0.5 5 5 0.5 150 150	P P P P P P P P P P P P P P P P P P P	1.9 99 ND	2 98 ND	ND	ND	2.8 130 ND ND ND ND 1.2 0.42 ND	2.7 120 ND	2 53 ND ND ND ND ND ND ND ND ND ND ND ND ND	2.2 48 ND	1.2 58 ND ND ND ND 1.1 0.56 ND	1.2 59 ND	2.4 47 ND	1.8 50 ND
Antimony, Total, ICAP/MS Arsenic, Total, ICAP/MS Barium, Total, ICAP/MS Beryllium, Total, ICAP/MS Beryllium, Total, ICAP/MS Cadmium, Total, ICAP/MS Copper, Total, ICAP/MS Chromium, Total, ICAP/MS Chromium, Total, ICAP/MS Hexavalent Chromium Lead, Total, ICAP/MS Nickel, Total, ICAP/MS Selenium, Total, ICAP/MS Silver, Total, ICAP/MS Thallium, Total, ICAP/MS Zinc, Total, ICAP/MS Thallium, Total, ICAP/MS Trichloroethylene (TCE) Tetrachloroethylene (PCE) 1,1-Dichloroethylene trans-1,2-Dichloroethylene Chloroform (Trichloromethane) Carbon Tetrachloride 1,1-Dichloroethane 1,2-Dichloroethane Fluorotrichloromethane	ug/l ug/l ug/l ug/l ug/l ug/l ug/l ug/l	10 1000 4 5 1300 50 15 100 2 5000 5 5 6 6 6 10 0.5 5 5 0.5 150 100 770	P P P P P P P P P P P P P P P P P P P	1.9 99 ND	2 98 ND	ND	ND	2.8 130 ND ND ND ND 1.2 0.42 ND	2.7 120 ND	2 53 ND ND ND ND ND ND ND ND ND ND ND ND ND	2.2 48 ND	1.2 58 ND ND ND ND 1.1 0.56 ND	1.2 59 ND	2.4 47 ND ND ND ND 1 0.47 ND	1.8 50 ND
Antimony, Total, ICAP/MS Arsenic, Total, ICAP/MS Barium, Total, ICAP/MS Beryllium, Total, ICAP/MS Beryllium, Total, ICAP/MS Cadmium, Total, ICAP/MS Copper, Total, ICAP/MS Chromium, Total, ICAP/MS Chromium, Total, ICAP/MS Hexavalent Chromium Lead, Total, ICAP/MS Nickel, Total, ICAP/MS Silver, Total, ICAP/MS Silver, Total, ICAP/MS Silver, Total, ICAP/MS Thallium, Total, ICAP/MS Thallium, Total, ICAP/MS Trichloroethylene (TCE) Tetrachloroethylene (PCE) 1,1-Dichloroethylene trans-1,2-Dichloroethylene Chloroform (Trichloromethane) Carbon Tetrachloride 1,1-Dichloroethane 1,2-Dichloroethane Fluorotrichloromethane-Freon11 Freon 113 Isopropylbenzene Dichlorodifluoromethane	ug/l ug/l ug/l ug/l ug/l ug/l ug/l ug/l	10 1000 4 5 1300 50 15 100 2 5000 5 5 6 6 6 10 0.5 5 5 6 6 10 0.5 5 15 100 5 5 100 5 100 5 100 100 100 1	P P P P P P P P P P P P P P P P P P P	1.9 99 ND	2 98 ND	ND	ND	2.8 130 ND ND ND ND ND 1.2 0.42 ND	2.7 120 ND	2 53 ND ND ND 1.1 0.55 ND ND ND ND ND ND ND ND ND ND ND ND ND	2.2  48  ND  ND  ND  ND  ND  ND  ND  ND  ND  N	1.2 58 ND ND ND ND 1.1 0.56 ND	1.2 59 ND ND ND ND 1.1 0.55 ND	2.4 47 ND ND ND ND 1 0.47 ND	1.8 50 ND
Antimony, Total, ICAP/MS Arsenic, Total, ICAP/MS Barium, Total, ICAP/MS Beryllium, Total, ICAP/MS Beryllium, Total, ICAP/MS Cadmium, Total, ICAP/MS Cadmium, Total, ICAP/MS Copper, Total, ICAP/MS Chromium, Total, ICAP/MS Hexavalent Chromium Lead, Total, ICAP/MS Nickel, Total, ICAP/MS Silver, Total, ICAP/MS Silver, Total, ICAP/MS Thallium, Total, ICAP/MS Zinc, Total, ICAP/MS Thallium, Total, ICAP/MS Zinc, Total, ICAP/MS Trichloroethylene (TCE) Tetrachloroethylene (PCE) 1,1-Dichloroethylene cis-1,2-Dichloroethylene trans-1,2-Dichloroethylene Chloroform (Trichloromethane) Carbon Tetrachloride 1,1-Dichloroethane 1,2-Dichloroethane	ug/l ug/l ug/l ug/l ug/l ug/l ug/l ug/l	10 1000 4 5 1300 50 100 2 5000 2 5000 5 6 6 10 0.5 5 0.5 1200 770 1000 1750	P P P P P P P P N N P	1.9 99 ND	2 98 ND	ND	ND	2.8 130 ND ND ND ND ND 1.2 0.42 ND	2.7 120 ND	2 53 ND ND ND 1.1 0.55 ND ND ND ND ND ND ND ND ND ND ND ND ND	2.2  48  ND  ND  ND  ND  ND  ND  ND  ND  ND  N	1.2 58 ND ND ND ND 1.1 0.56 ND	1.2 59 ND ND ND ND 1.1 0.55 ND	2.4 47 ND ND ND ND 1 0.47 ND	1.8 50 ND
Antimony, Total, ICAP/MS Arsenic, Total, ICAP/MS Barium, Total, ICAP/MS Beryllium, Total, ICAP/MS Beryllium, Total, ICAP/MS Cadmium, Total, ICAP/MS Cadmium, Total, ICAP/MS Copper, Total, ICAP/MS Chromium, Total, ICAP/MS Chromium, Total, ICAP/MS Chromium, Total, ICAP/MS Nickel, Total, ICAP/MS Silver, Total, ICAP/MS Silver, Total, ICAP/MS Thallium, Total, ICAP/MS Thallium, Total, ICAP/MS Zinc, Total, ICAP/MS Zinc, Total, ICAP/MS Zinc, Total, ICAP/MS Volatile Organic Compounds Trichloroethylene (TCE) Tetrachloroethylene (PCE) 1,1-Dichloroethylene cis-1,2-Dichloroethylene Chloroform (Trichloromethane) Carbon Tetrachloride 1,1-Dichloroethane 1,2-Dichloroethane 1,2-Dichloroethane Fluorotichloromethane Fluorotichloromethane Fluorotichloromethane Dichlorodifluoromethane Dichlorodifluoromethane m,p-Xylenes Methylene Chloride	ug/l ug/l ug/l ug/l ug/l ug/l ug/l ug/l	10 1000 4 5 1300 50 15 100 2 5000 5 5 6 6 10 0.5 5 5 5 6 6 10 0.5 5 0.5 1500 0.5 5 0.5 0.5 0.5 0.5 0.5 0.5 0.5 0.	P P P P P P P N N P P	1.9 99 ND	2 98 ND	ND	ND	2.8 130 ND ND ND ND ND 1.2 0.42 ND	2.7 120 ND	2 53 ND ND ND 1.1 0.55 ND ND ND ND ND ND ND ND ND ND ND ND ND	2.2  48  ND  ND  ND  ND  ND  ND  ND  ND  ND  N	1.2 58 ND ND ND ND 1.1 0.56 ND	1.2 59 ND ND ND ND 1.1 0.55 ND	2.4 47 ND ND ND ND 1 0.47 ND	1.8 50 ND
Antimony, Total, ICAP/MS Arsenic, Total, ICAP/MS Barium, Total, ICAP/MS Beryllium, Total, ICAP/MS Cadmium, Total, ICAP/MS Cadmium, Total, ICAP/MS Copper, Total, ICAP/MS Chromium, Total, ICAP/MS Chromium, Total, ICAP/MS Chromium, Total, ICAP/MS Chromium, Total, ICAP/MS Hexavalent Chromium Lead, Total, ICAP/MS Nickel, Total, ICAP/MS Silver, Total, ICAP/MS Silver, Total, ICAP/MS Silver, Total, ICAP/MS Trallium, Total, ICAP/MS Volatile Organic Compounds Trichloroethylene (TCE) Tetrachloroethylene (TCE) 1,1-Dichloroethylene cis-1,2-Dichloroethylene Chloroform (Trichloromethane) Carbon Tetrachloride 1,1-Dichloroethylene 1,2-Dichloroethylene Chloroform (Trichloromethane) Carbon Tetrachloride 1,1-Dichloroethane 1,2-Dichloroethane Fluorotrichloromethane Fluorotrichloromethane Dichlorodifluoromethane Dichlorodifluoromethane m,p-Xylenes Methylene Chloride Toluene	ug/l ug/l ug/l ug/l ug/l ug/l ug/l ug/l	10 1000 4 5 1300 50 15 100 2 5000 5 5 6 6 6 10 0.5 5 0.5 150 1200 1700 1750 5 150	P P P P P P P P P P P P P P P P P P P	1.9 99 ND	2 98 ND	ND	ND	2.8 130 ND	2.7 120 ND	2 53 ND ND ND 1.1 0.55 ND ND ND ND ND ND ND ND ND ND ND ND ND	2.2  48  ND  ND  ND  ND  ND  ND  ND  ND  ND  N	1.2 58 ND	1.2 59 ND	2.4 47 ND ND ND ND 1 0.47 ND	1.8 50 ND
Antimony, Total, ICAP/MS Arsenic, Total, ICAP/MS Barium, Total, ICAP/MS Beryllium, Total, ICAP/MS Cadmium, Total, ICAP/MS Copper, Total, ICAP/MS Chromium, Total, ICAP/MS Hexavalent Chromium Lead, Total, ICAP/MS Nickel, Total, ICAP/MS Silver, Total, ICAP/MS Silver, Total, ICAP/MS Thallium, Total, ICAP/MS Thallium, Total, ICAP/MS Volatile Organic Compounds Trichloroethylene (TCE) Tetrachloroethylene (PCE) 1,1-Dichloroethylene cis-1,2-Dichloroethylene trans-1,2-Dichloroethylene Carbon Tetrachloride 1,1-Dichloroethane 1,2-Dichloroethane Fluorotrichloromethane mp-Xylenes Methylene Chloride Toluene Ethylbenzene	ug/l ug/l ug/l ug/l ug/l ug/l ug/l ug/l	10 1000 4 5 1300 50 15 100 2 5000 5 5 6 6 10 0.5 5 5 5 6 6 10 0.5 5 0.5 1500 0.5 5 0.5 0.5 0.5 0.5 0.5 0.5 0.5 0.	P P P P P P P N N P P	1.9 99 ND	2 98 ND	ND	ND	2.8 130 ND	2.7 120 ND	2 53 ND ND ND ND 1.1 0.55 ND ND ND ND ND ND ND ND ND ND ND ND ND	2.2 48 ND	1.2 58 ND	1.2 59 ND	2.4 47 ND ND ND ND 1 0.47 ND	1.8 50 ND
Antimony, Total, ICAP/MS Arsenic, Total, ICAP/MS Barium, Total, ICAP/MS Beryllium, Total, ICAP/MS Cadmium, Total, ICAP/MS Cadmium, Total, ICAP/MS Copper, Total, ICAP/MS Chromium, Total, ICAP/MS Chromium, Total, ICAP/MS Chromium, Total, ICAP/MS Chromium, Total, ICAP/MS Hexavalent Chromium Lead, Total, ICAP/MS Nickel, Total, ICAP/MS Silver, Total, ICAP/MS Silver, Total, ICAP/MS Silver, Total, ICAP/MS Trallium, Total, ICAP/MS Volatile Organic Compounds Trichloroethylene (TCE) Tetrachloroethylene (TCE) 1,1-Dichloroethylene cis-1,2-Dichloroethylene Chloroform (Trichloromethane) Carbon Tetrachloride 1,1-Dichloroethylene 1,2-Dichloroethylene Chloroform (Trichloromethane) Carbon Tetrachloride 1,1-Dichloroethane 1,2-Dichloroethane Fluorotrichloromethane Fluorotrichloromethane Dichlorodifluoromethane Dichlorodifluoromethane m,p-Xylenes Methylene Chloride Toluene	ug/l ug/l ug/l ug/l ug/l ug/l ug/l ug/l	10 1000 4 5 1300 50 100 50 100 2 5000 5 5 6 6 6 10 0.5 5 5 0.5 150 1200 770 1000 1000 5 5 5 5 5 6 6 6 100 5 5 5 5 6 6 7 7 7 7 7 7 7 7 7 7 7 7 7 7	P P P P P P P P P P P P P P P P P P P	1.9 99 ND	2 98 ND	ND	ND	2.8 130 ND	2.7 120 ND	2 53 ND ND ND 1.1 0.55 ND ND ND ND ND ND ND ND ND ND ND ND ND	2.2  48  ND  ND  ND  ND  ND  ND  ND  ND  ND  N	1.2 58 ND	1.2 59 ND	2.4 47 ND	1.8 50 ND

MCL: Maximum Contaminant Level, bold value indicates concentration exceeds MCL. (P): Primary MCL (S): Secondary MCL (N): Notification Level (ND): Not Detected

Page 3 of 30

Constituents							1 age :	5 01 30	Cerri	tos #1					
	Units	MCL	Type	Zor 04/25/11	ne 1 09/13/11	Zor 04/25/11	ne 2 09/13/11	Zor 04/25/11	ne 3 09/13/11	Zo: 04/25/11	ne 4 09/13/11	Zo 04/25/11	ne 5 09/13/11	Zor 04/25/11	ne 6 09/13/11
General Minerals				0 1/25/11	0)/13/11	0 1/25/11	0,713,111	0 1/25/11	05/15/11	01/20/11	05/15/11	0 1/20/11	05/15/11	0 1/25/11	07/15/11
Total Dissolved Solid (TDS)	mg/l	1000	S	300	290	270	260	320	340	270	290	260	270	270	280
Cation Sum	meq/l			4.7	4.6	4.4	4.3	5.1	5.2	4.8	4.8	4.6	4.5	4.6	4.5
Anion Sum	meq/l	0.20	c	4.9	4.7	4.5	4.3	5.2	5.2	4.9	4.7	4.6	4.4	4.6	4.5
Iron, Total, ICAP Manganese, Total, ICAP/MS	mg/l ug/l	0.30	S	ND 25	ND 27	ND 28	ND 30	0.026	0.028 46	0.081 <b>79</b>	0.079 <b>80</b>	0.063 110	0.058 110	0.073 <b>140</b>	0.072 <b>140</b>
Turbidity	NTU	5	S	0.092	0.1	0.11	0.14	0.15	0.15	0.18	0.24	0.15	0.3	0.62	0.22
Alkalinity	mg/l		, ,	170	160	160	150	170	170	180	180	180	180	190	180
Boron	mg/l	1	N	0.099	0.082	0.11	0.066	0.093	0.09	0.091	0.088	0.092	0.087	0.079	0.078
Bicarbonate as HCO3,calculated	mg/l			200	190	190	180	210	210	220	210	220	220	230	220
Calcium, Total, ICAP	mg/l			35	34	33	32	42	42	45	45	39	38	46	45
Carbonate as CO3, Calculated	mg/l			2.5	ND	ND	ND	ND 120	ND 120	ND 160	ND 160	ND	ND 120	2.7	ND 150
Hardness (Total, as CaCO3)	mg/l	500	S	110 16	100 15	110 14	100	130	130 19	160	160	140 10	130	9.5	9.6
Chloride Fluoride	mg/l mg/l	2	P	0.25	0.26	0.37	0.37	0.39	0.39	0.53	0.54	0.46	0.47	0.31	0.32
Hydroxide as OH, Calculated	mg/l	_	-	ND	ND	ND	ND	ND	ND	ND	ND	ND	ND	ND	ND
Langelier Index - 25 degree	None			0.69	0.52	0.55	0.42	0.62	0.45	0.57	0.51	0.61	0.46	0.83	0.62
Magnesium, Total, ICAP	None			4.9	4.7	5.3	5.1	6.3	6.4	11	11	10	9.6	9.3	9.1
Mercury	ug/l	2	P	ND	ND	ND	ND	ND	ND	ND	ND	ND	ND	ND	ND
Nitrate-N by IC	mg/l	10	P	ND	ND	ND	ND	ND	ND	ND	ND	ND	ND	ND	ND
Nitrite, Nitrogen by IC	mg/l	1	P	ND 2.2	ND 2.1	ND 2.1	ND 2	ND 2	ND 1.0	ND 1.0	ND 1.0	ND 2	ND 1 9	ND 2.1	ND 2
Potassium, Total, ICAP Sodium, Total, ICAP	mg/l mg/l			2.2 57	2.1 56	2.1 51	2 52	2 56	1.9 58	1.9 36	1.9 37	40	1.8	2.1	34
Sulfate	mg/l mg/l	500	S	53	50	47	42	59	61	41	40	29	28	24	24
Surfactants	mg/l	0.5	S	ND	ND	ND	ND	ND	ND	ND	ND	ND	ND	ND	ND
Total Nitrate, Nitrite-N, CALC	mg/l	10	P	ND	ND	ND	ND	ND	ND	ND	ND	ND	ND	ND	ND
Total Organic Carbon	mg/l			0.42	ND	0.41	ND	0.42	ND	0.37	ND	0.39	ND	0.48	0.31
Carbon Dioxide	mg/l			ND	2.3	2	2.4	2.5	3.7	3.4	3.7	2.8	3.6	2.1	3.3
General Physical Properties			_	_					l	1 -	l	I -		_	_
Apparent Color	ACU	15	S	3	ND 0.1	ND 0.2	ND 0.1	ND 0.1	ND	3	ND	3	3	3	3
Lab pH Odor	Units TON	3	S	8.3	8.1 ND	8.2	8.1	8.1	8 ND	8	8	8.1	8 ND	8.3	8
pH of CaCO3 saturation(25C)	Units	,	.J	7.6	7.6	7.6	7.7	7.5	7.5	7.5	7.5	7.5	7.5	7.4	7.4
pH of CaCO3 saturation(60C)	Units			7.1	7.2	7.2	7.2	7.1	7.1	7	7	7.1	7.1	7	7
Specific Conductance	umho/cm	1600	S	ND	ND	ND	ND	0.026	0.028	0.081	0.079	0.063	0.058	0.073	0.072
Metals									•	•	•				
Aluminum, Total, ICAP/MS	ug/l	1000	P	ND	ND	ND	ND	ND	ND	ND	ND	ND	ND	ND	ND
Antimony, Total, ICAP/MS	ug/l	6	P	ND	ND	ND	ND	ND	ND	ND	ND	ND	ND	ND	ND
Arsenic, Total, ICAP/MS	ug/l	10	P	14	14	11	11	19	19	5.2	5.3	8.6	8.6	36	35
Barium, Total, ICAP/MS	ug/l	1000	P	51	50	100	100	130	130	63 ND	63 ND	83 ND	82 ND	100	100
Beryllium, Total, ICAP/MS Cadmium, Total, ICAP/MS	ug/l	5	P P	ND ND	ND ND	ND ND	ND ND	ND ND	ND ND	ND ND	ND ND	ND ND	ND ND	ND ND	ND ND
Copper, Total, ICAP/MS	ug/l ug/l	1300	P	ND ND	ND ND	ND ND	ND	ND ND	ND ND	ND ND	ND ND	ND ND	ND ND	ND ND	ND ND
Chromium, Total, ICAP/MS	ug/l	50	P	ND	ND	ND	ND	ND	ND	ND	ND	ND	ND	ND	ND
Hexavalent Chromium	ug/l	50		ND	ND	ND	ND	ND	ND	ND	ND	ND	ND	ND	ND
Lead, Total, ICAP/MS	ug/l	15	P	ND	ND	ND	ND	ND	ND	ND	ND	ND	ND	ND	ND
Nickel, Total, ICAP/MS	ug/l	100	P	ND	ND	ND	ND	ND	ND	ND	ND	ND	ND	ND	ND
Selenium, Total, ICAP/MS	ug/l	50	P	ND	ND	ND	ND	ND	ND	ND	ND	ND	ND	ND	ND
Silver, Total, ICAP/MS	ug/l	100	S	ND	ND	ND	ND	ND	ND	ND	ND	ND	ND	ND	ND
Thallium, Total, ICAP/MS	ug/l	2	P	ND	ND	ND	ND	ND	ND	ND	ND	ND	ND	ND	ND
Zinc, Total, ICAP/MS	ug/l	5000	S	ND	ND	ND	ND	ND	ND	ND	ND	ND	ND	ND	ND
Volatile Organic Compounds						1							I		I
Trichloroethylene (TCE)	ug/l	5	P	ND	ND	ND	ND	ND	ND	ND	ND	ND	ND	ND	ND
Tetrachloroethylene (PCE)	ug/l	5	P	ND	ND	ND	ND	ND	ND	ND	ND	ND	ND	ND	ND
1,1-Dichloroethylene cis-1,2-Dichloroethylene	ug/l	6	P	ND ND	ND ND	ND ND	ND ND	ND ND	ND ND	ND ND	ND ND	ND ND	ND ND	ND ND	ND ND
trans-1,2-Dichloroethylene	ug/l ug/l	6 10	P P	ND ND	ND ND	ND ND	ND ND	ND ND	ND ND	ND ND	ND ND	ND ND	ND ND	ND ND	ND ND
Chloroform (Trichloromethane)	ug/l ug/l	10	r	ND ND	ND ND	ND ND	ND ND	ND ND	ND ND	ND ND	ND ND	ND ND	ND ND	ND ND	ND ND
Carbon Tetrachloride	ug/l	0.5	P	ND ND	ND ND	ND ND	ND	ND ND	ND ND	ND ND	ND ND	ND ND	ND ND	ND ND	ND ND
1,1-Dichloroethane	ug/l	5	P	ND	ND	ND	ND	ND	ND	ND	ND	ND	ND	ND	ND
1,2-Dichloroethane	ug/l	0.5	P	ND	ND	ND	ND	ND	ND	ND	ND	ND	ND	ND	ND
Fluorotrichloromethane-Freon11	ug/l	150	P	ND	ND	ND	ND	ND	ND	ND	ND	ND	ND	ND	ND
Freon 113	ug/l	1200	P	ND	ND	ND	ND	ND	ND	ND	ND	ND	ND	ND	ND
Isopropylbenzene	ug/l	770	N	ND	ND	ND	ND	ND	ND	ND	ND	ND	ND	ND	ND
Dichlorodifluoromethane	ug/l	1000	N	ND	ND	ND	ND	ND	ND	ND	ND	ND	ND	ND	ND
m,p-Xylenes	ug/l	1750	P	ND	ND	ND	ND	ND	ND	ND	ND	ND	ND	ND	ND
Methylene Chloride	ug/l	5	P	ND	ND	ND	ND	ND	ND	ND	ND	ND	ND	ND	ND
Toluene	ug/l	150	P	ND	ND	ND	ND	ND	ND	ND	ND	ND	ND	ND	ND
Ethylbenzene	ug/l	300	N	ND	ND	ND	ND	ND	ND	ND	ND	ND	ND	ND	ND
Benzene	ug/l	1	P	ND	ND	ND	ND	ND	ND	ND	ND	ND	ND	ND	ND
MTBE	ug/l	13	P	ND	ND	ND ND	ND	ND	ND	ND	ND ND	ND	ND ND	ND	ND
Perchlorate	ug/l	6	P	ND	ND	ND	ND	ND	ND	ND	ND	ND	ND	ND	ND

Page 4 of 30

Constituents	Zoi 04/25/11  1100 118 18 18 0.3 700 1.8 350 0.11 430 230 ND 770 200 0.33 ND 1.4	980 16 16 16 0.27 720 2.2 350 0.11 430 210 ND
Total Dissolved Solid (TDS)   mg/l   1000   S   210   230   500   520   210   230   230   250   230   240	1100 18 18 18 0.3 700 1.8 350 0.11 430 230 ND 770 200 0.33 ND	980 16 16 0.27 720 2.2 350 0.11 430 210 ND 690
Cation Sum   meq/l	18 18 0.3 700 1.8 350 0.11 430 230 ND 770 200 0.33 ND	16 16 0.27 720 2.2 350 0.11 430 210 ND 690
Anion Sum	18 0.3 700 1.8 350 0.11 430 230 ND 770 200 0.33 ND	16 0.27 720 2.2 350 0.11 430 210 ND 690
Iron, Total, ICAP	0.3 700 1.8 350 0.11 430 230 ND 770 200 0.33 ND	0.27 720 2.2 350 0.11 430 210 ND 690
Manganese, Total, ICAP/MS         ug/l         50         S         12         11         ND         ND         41         39         90         88         110         110           Turbidity         NTU         5         S         0.11         0.079         0.2         0.11         3.7         1.1         0.13         0.27         0.26         0.3           Alkalinity         mg/l         150         150         170         170         160         160         190         180         180         180           Boron         mg/l         1         N         0.064         0.06         0.15         0.15         0.062         0.066         0.079         0.081         0.076         0.079           Bicarbonate as HCO3, calculated mg/l         190         180         210         210         200         190         230         220	700 1.8 350 0.11 430 230 ND 770 200 0.33 ND	720 2.2 350 0.11 430 210 ND 690
Turbidity	1.8 350 0.11 430 230 ND 770 200 0.33 ND	2.2 350 0.11 430 210 ND 690
Alkalinity   mg/l   150   150   170   170   160   160   190   180   180   180	350 0.11 430 230 ND 770 200 0.33 ND	350 0.11 430 210 ND 690
Boron   mg/l   1   N   0.064   0.06   0.15   0.15   0.062   0.066   0.079   0.081   0.076   0.079	0.11 430 230 ND 770 200 0.33 ND	0.11 430 210 ND 690
Bicarbonate as HCO3,calculated   mg/l   190   180   210   210   200   190   230   220   20	230 ND 770 200 0.33 ND	210 ND 690
Carbonate as CO3, Calculated         mg/l         ND	ND 770 200 0.33 ND	ND 690
Hardness (Total, as CaCO3)   mg/l   130   130   300   300   140   140   170   170   160   160	770 200 0.33 ND	690
Chloride         mg/l         500         S         6         6.1         78         79         5.5         5.5         6.4         6.4         6.1         6.2           Fluoride         mg/l         2         P         0.27         0.29         0.35         0.33         0.29         0.29         0.41         0.42         0.34         0.35           Hydroxide as OH, Calculated         mg/l         ND         ND <t< td=""><td>200 0.33 ND</td><td></td></t<>	200 0.33 ND	
Fluoride   mg/l   2   P   0.27   0.29   0.35   0.33   0.29   0.29   0.41   0.42   0.34   0.35	0.33 ND	
Hydroxide as OH, Calculated         mg/l         ND	ND	150
Langelier Index - 25 degree         None         0.53         0.36         0.75         0.69         0.66         0.51         0.72         0.59         0.71         0.6           Magnesium, Total, ICAP         None         5.5         5.5         18         17         6.2         6         8.8         8.7         7.5         7.4           Mercury         ug/l         2         P         ND         ND <td></td> <td>0.34</td>		0.34
Magnesium, Total, ICAP         None         5.5         5.5         18         17         6.2         6         8.8         8.7         7.5         7.4           Mercury         ug/l         2         P         ND		ND 1.3
Mercury         ug/l         2         P         ND         ND <t< td=""><td>46</td><td>41</td></t<>	46	41
Nitrate-N by IC         mg/l         10         P         ND         ND         3.3         3.4         ND	ND	ND
Nitrite, Nitrogen by IC mg/l 1 P ND	ND	ND
D	ND	ND
Potassium, Total, ICAP mg/l 2.7 2.8 4.1 4.2 2.5 2.5 2.7 2.8 2.7 2.8	4.4	4.3
Sodium, Total, ICAP mg/l 24 25 45 46 22 23 20 21 21 22	54	55
Sulfate         mg/l         500         S         21         21         120         120         17         18         18         18         17         17	260	250
Surfactants mg/l 0.5 S ND	ND	ND
Total Nitrate, Nitrite-N, CALC         mg/l         10         P         ND         ND         3.3         3.4         ND         ND         ND         ND         ND         ND           Total Organic Carbon         mg/l         ND         ND         0.54         0.42         ND         ND         ND         ND         ND         ND	ND	ND
Total Organic Carbon         mg/l         ND         ND         0.54         0.42         ND         ND <th< td=""><td>1.4</td><td>1.3</td></th<>	1.4	1.3
Carbon Dioxide   Ing/1   2.0   3.0   4.3   4.7   2.2   2.9   2.9   3.8   3   3.0    General Physical Properties	- 11	10
Apparent Color	5	5
Lab pH Units 8.1 7.9 7.9 7.8 8.2 8 8.1 8 8.1 8	7.8	7.8
Odor TON 3 S 1 1 1 2 1 1 2 2 2 1	2	16
pH of CaCO3 saturation(25C) Units 7.6 7.6 7.2 7.2 7.5 7.5 7.4 7.4 7.4 7.4	6.5	6.5
pH of CaCO3 saturation(60C) Units 7.1 7.1 6.7 6.7 7.1 7.1 6.9 6.9 6.9 6.9	6	6
Specific Conductance   umho/cm   1600   S   ND   ND   ND   ND   ND   ND   0.033   0.031   0.09   0.093	0.3	0.27
Metals		
Aluminum, Total, ICAP/MS ug/l 1000 P ND	ND	ND
Antimony, Total, ICAP/MS ug/l 6 P ND	ND	ND
Arsenic, Total, ICAP/MS	9.1	7
Barium, Total, ICAP/MS	88 ND	80 ND
Cadmium, Total, ICAP/MS ug/l 5 P ND	ND	ND
Copper, Total, ICAP/MS ug/l 1300 P ND	ND	ND
Chromium, Total, ICAP/MS	ND	1.1
Hexavalent Chromium ug/l 0.61 0.72 0.76 0.77 ND ND ND ND ND ND ND ND	ND	ND
Lead, Total, ICAP/MS   ug/l   15   P   ND   ND   ND   ND   ND   ND   ND	ND	ND
	ND	ND
Nickel, Total, ICAP/MS ug/l 100 P ND	ND	ND
Nickel, Total, ICAP/MS         ug/l         100         P         ND         N	ND	ND
Selenium, Total, ICAP/MS ug/l 50 P ND	ND	ND
Selenium, Total, ICAP/MS         ug/l         50         P         ND	ND ND	ND ND
Selenium, Total, ICAP/MS         ug/l         50         P         ND		
Selenium, Total, ICAP/MS   ug/l   50   P   ND   ND   ND   ND   ND   ND   ND		
Selenium, Total, ICAP/MS   ug/l   50   P   ND   ND   ND   ND   ND   ND   ND	ND ND ND	ND
Selenium, Total, ICAP/MS   ug/l   50   P   ND   ND   ND   ND   ND   ND   ND	ND ND ND ND	ND ND ND ND
Selenium, Total, ICAP/MS   ug/l   50   P   ND   ND   ND   ND   ND   ND   ND	ND ND ND ND ND ND	ND ND ND ND ND ND
Selenium, Total, ICAP/MS   ug/l   50   P   ND   ND   ND   ND   ND   ND   ND	ND ND ND ND ND ND ND ND	ND ND ND ND ND ND ND ND ND
Selenium, Total, ICAP/MS   ug/l   50   P   ND   ND   ND   ND   ND   ND   ND	ND	ND
Selenium, Total, ICAP/MS	ND	ND N
Selenium, Total, ICAP/MS	ND N	ND N
Selenium, Total, ICAP/MS	ND N	ND N
Selenium, Total, ICAP/MS	ND N	ND N
Selenium, Total, ICAP/MS	ND N	ND N
Selenium, Total, ICAP/MS	ND N	ND N
Selenium, Total, ICAP/MS	ND N	ND N
Selenium, Total, ICAP/MS	ND N	ND N
Selenium, Total, ICAP/MS	ND N	ND N
Selenium, Total, ICAP/MS	ND N	ND N
Selenium, Total, ICAP/MS	ND N	ND N
Selenium, Total, ICAP/MS	ND N	ND N

Page 5 of 30

Constituents								Comm	erce #1				
	Units	MCL	Type	Zoi 05/03/11	ne 2 09/20/11	Zoi 05/03/11	ne 3 09/20/11	Zor 05/03/11	ne 4 09/20/11	Zor 05/03/11	ne 5 09/20/11	Zon 05/03/11	09/20/11
General Minerals		]		05/05/11	07/20/11	05/05/11	07/20/11	05/05/11	07/20/11	05/05/11	03/20/11	05/05/11	07/20/11
Total Dissolved Solid (TDS)	mg/l	1000	S	630	620	470	450	490	490	430	450	380	390
Cation Sum	meq/l			11	11	8.2	7.7	8.3	8.1	7.7	7.3	6.5	6.4
Anion Sum	meq/l	0.20	c	11	11 ND	8.3	8	8.6	8.3	7.6	7.6	6.8	6.7
Iron, Total, ICAP Manganese, Total, ICAP/MS	mg/l ug/l	0.30	S	0.027 8.1	ND 9.2	0.083	0.093 46	0.039 <b>59</b>	0.041 <b>58</b>	ND ND	ND ND	ND ND	ND ND
Turbidity	NTU	5	S	0.18	5.8	0.16	0.28	0.12	1.9	0.19	0.59	1.3	5.8
Alkalinity	mg/l	3		310	310	230	220	210	200	180	180	170	170
Boron	mg/l	1	N	0.54	0.56	0.23	0.2	0.24	0.24	0.16	0.16	0.13	0.13
Bicarbonate as HCO3,calculated	mg/l			380	380	280	270	250	250	220	210	210	200
Calcium, Total, ICAP	mg/l			48	48	59	58	44	43	73	67	58	58
Carbonate as CO3, Calculated	mg/l			2.1	2	2.1	ND	ND	ND	ND	ND	ND	ND
Hardness (Total, as CaCO3)	mg/l	500	a	210	210	230	230	180	180	270	250	230	220
Chloride Fluoride	mg/l	500	S P	170 0.38	0.39	0.36	96 0.36	86 0.5	85 0.5	72 0.36	77 0.36	66 0.47	0.46
Hydroxide as OH, Calculated	mg/l mg/l	Z	r	ND	0.39 ND	ND	ND	ND	ND	ND	ND	ND	ND
Langelier Index - 25 degree	None			0.74	0.72	0.83	0.71	0.61	0.51	0.79	0.56	0.52	0.39
Magnesium, Total, ICAP	None			23	22	20	20	18	18	21	19	19	19
Mercury	ug/l	2	P	ND	ND	ND	ND	ND	ND	ND	ND	ND	ND
Nitrate-N by IC	mg/l	10	P	ND	ND	ND	ND	ND	ND	4.2	4	6.7	6.7
Nitrite, Nitrogen by IC	mg/l	1	P	ND	ND	ND	ND	ND	ND	ND	ND	ND	ND
Potassium, Total, ICAP	mg/l			5.5	5.4	3.4	3.1	3.3	3.3	2.4	2.2	1.9	1.8
Sodium, Total, ICAP	mg/l			150	150	79	72	100	100	51	52	46	45
Sulfate	mg/l	500	S	10	3.4	42	41	98	89	80	77	50	49
Surfactants Total Nitrate, Nitrite-N, CALC	mg/l mg/l	0.5	S	ND ND	ND ND	ND ND	ND ND	ND ND	ND ND	ND 4.2	ND 4	ND 6.7	ND 6.7
Total Organic Carbon	mg/l mg/l	10	P	4.3	4.4	0.89	1	0.81	0.81	0.31	0.35	ND	ND
Carbon Dioxide	mg/l			7.5	7.5	4	4.9	3.9	4.8	3.3	5	4.5	5.7
General Physical Properties	g/1			7.5	7.5			3.7		5.5	J	1.0	5.,
Apparent Color	ACU	15	S	25	25	5	5	5	5	ND	ND	ND	3
Lab pH	Units			7.9	7.9	8.1	8	8	7.9	8	7.8	7.9	7.8
Odor	TON	3	S	2	200	2	1	2	1	1	1	ND	1
pH of CaCO3 saturation(25C)	Units			7.2	7.2	7.2	7.2	7.4	7.4	7.2	7.3	7.4	7.4
pH of CaCO3 saturation(60C)	Units	4.500		6.7	6.7	6.8	6.8	7	7	6.8	6.8	6.9	6.9
Specific Conductance  Metals	umho/cm	1600	S	0.027	ND	0.083	0.093	0.039	0.041	ND	ND	ND	ND
Aluminum, Total, ICAP/MS	ne/l	1000	P	ND	ND	ND	ND	ND	ND	ND	ND	ND	ND
Antimony, Total, ICAP/MS	ug/l ug/l	6	P	ND	ND	ND	ND	ND	ND	ND	ND	ND	ND
Arsenic, Total, ICAP/MS	ug/l	10	P	ND	ND	ND	ND	ND	ND	ND	ND	ND	ND
Barium, Total, ICAP/MS	ug/l	1000	P	67	73	82	100	210	220	75	85	53	58
Beryllium, Total, ICAP/MS	ug/l	4	P	ND	ND	ND	ND	ND	ND	ND	ND	ND	ND
•			Р	ND	ND	ND	ND						
Cadmium, Total, ICAP/MS	ug/l	5						ND	ND	ND	ND	ND	ND
Cadmium, Total, ICAP/MS Copper, Total, ICAP/MS	ug/l ug/l	5 1300	P	ND	ND	ND		ND ND	ND ND	ND ND	ND ND	ND ND	ND ND
Copper, Total, ICAP/MS	ug/l ug/l ug/l		P P	ND ND	ND ND	ND ND	ND ND		ND ND ND		ND ND 6.8		
	ug/l	1300					ND	ND	ND	ND	ND	ND	ND
Copper, Total, ICAP/MS Chromium, Total, ICAP/MS	ug/l ug/l	1300		ND	ND	ND	ND ND	ND ND	ND ND	ND 6.4	ND 6.8	ND 11	ND 10
Copper, Total, ICAP/MS Chromium, Total, ICAP/MS Hexavalent Chromium	ug/l ug/l ug/l	1300 50	P	ND ND	ND 0.03	ND ND	ND ND ND	ND ND ND	ND ND ND	ND 6.4 5.7	ND 6.8 7	ND 11 11	ND 10 11
Copper, Total, ICAP/MS Chromium, Total, ICAP/MS Hexavalent Chromium Lead, Total, ICAP/MS Nickel, Total, ICAP/MS Selenium, Total, ICAP/MS	ug/l ug/l ug/l ug/l	1300 50 15 100 50	P P P	ND ND ND ND ND ND	ND 0.03 ND ND ND	ND ND ND ND ND ND	ND ND ND ND ND ND ND ND	ND ND ND ND ND ND ND ND	ND ND ND ND ND ND ND ND	ND 6.4 5.7 ND ND	ND 6.8 7 ND ND ND	ND 11 11 ND ND ND	ND 10 11 ND ND ND
Copper, Total, ICAP/MS Chromium, Total, ICAP/MS Hexavalent Chromium Lead, Total, ICAP/MS Nickel, Total, ICAP/MS Selenium, Total, ICAP/MS Silver, Total, ICAP/MS	ug/l ug/l ug/l ug/l ug/l ug/l ug/l	1300 50 15 100 50 100	P P P S	ND ND ND ND ND ND ND ND	ND 0.03 ND ND ND ND ND ND	ND ND ND ND ND ND ND ND	ND	ND	ND	ND 6.4 5.7 ND ND ND	ND 6.8 7 ND ND ND ND ND ND	ND 11 11 ND ND ND ND ND ND	ND 10 11 ND ND ND ND
Copper, Total, ICAP/MS Chromium, Total, ICAP/MS Hexavalent Chromium Lead, Total, ICAP/MS Nickel, Total, ICAP/MS Selenium, Total, ICAP/MS Silver, Total, ICAP/MS Thallium, Total, ICAP/MS	ug/l ug/l ug/l ug/l ug/l ug/l ug/l ug/l	1300 50 15 100 50 100 2	P P P S P	ND	ND 0.03 ND ND ND ND ND ND ND ND ND	ND	ND	ND N	ND	ND 6.4 5.7 ND	ND 6.8 7 ND	ND 11 11 ND	ND 10 11 ND ND ND ND ND ND ND ND
Copper, Total, ICAP/MS Chromium, Total, ICAP/MS Hexavalent Chromium Lead, Total, ICAP/MS Nickel, Total, ICAP/MS Selenium, Total, ICAP/MS Silver, Total, ICAP/MS Thallium, Total, ICAP/MS Zinc, Total, ICAP/MS	ug/l ug/l ug/l ug/l ug/l ug/l ug/l	1300 50 15 100 50 100	P P P S	ND ND ND ND ND ND ND ND	ND 0.03 ND ND ND ND ND ND	ND ND ND ND ND ND ND ND	ND	ND	ND	ND 6.4 5.7 ND ND ND	ND 6.8 7 ND ND ND ND ND ND	ND 11 11 ND ND ND ND ND ND	ND 10 11 ND ND ND ND
Copper, Total, ICAP/MS Chromium, Total, ICAP/MS Hexavalent Chromium Lead, Total, ICAP/MS Nickel, Total, ICAP/MS Silver, Total, ICAP/MS Silver, Total, ICAP/MS Thallium, Total, ICAP/MS Zinc, Total, ICAP/MS Volatile Organic Compounds	ug/l ug/l ug/l ug/l ug/l ug/l ug/l ug/l	1300 50 15 100 50 100 2 5000	P P P S P S S	ND N	ND 0.03 ND	ND N	ND N	ND N	ND N	ND 6.4 5.7 ND ND ND ND ND ND	ND 6.8 7 ND	ND 11 11 ND	ND 10 11 ND
Copper, Total, ICAP/MS Chromium, Total, ICAP/MS Hexavalent Chromium Lead, Total, ICAP/MS Nickel, Total, ICAP/MS Selenium, Total, ICAP/MS Silver, Total, ICAP/MS Thallium, Total, ICAP/MS Zinc, Total, ICAP/MS Volatile Organic Compounds Trichloroethylene (TCE)	ug/l ug/l ug/l ug/l ug/l ug/l ug/l ug/l	1300 50 15 100 50 100 2 5000	P P P P S P S	ND N	ND 0.03 ND	ND N	ND N	ND N	ND N	ND 6.4 5.7 ND ND ND ND ND ND ND	ND 6.8 7 ND ND ND ND ND ND ND	ND 11 11 ND	ND 10 11 ND
Copper, Total, ICAP/MS Chromium, Total, ICAP/MS Hexavalent Chromium Lead, Total, ICAP/MS Nickel, Total, ICAP/MS Selenium, Total, ICAP/MS Silver, Total, ICAP/MS Thallium, Total, ICAP/MS Zinc, Total, ICAP/MS Volatile Organic Compounds Trichloroethylene (TCE) Tetrachloroethylene (PCE)	ug/l ug/l ug/l ug/l ug/l ug/l ug/l ug/l	1300 50 15 100 50 100 2 5000 5 5	P P P S P S P P	ND N	ND 0.03 ND	ND N	ND N	ND N	ND N	ND 6.4 5.7 ND ND ND ND ND ND ND ND	ND 6.8 7 ND ND ND ND ND ND ND ND ND	ND 11 11 ND	ND
Copper, Total, ICAP/MS Chromium, Total, ICAP/MS Hexavalent Chromium Lead, Total, ICAP/MS Nickel, Total, ICAP/MS Selenium, Total, ICAP/MS Silver, Total, ICAP/MS Silver, Total, ICAP/MS Zinc, Total, ICAP/MS Zinc, Total, ICAP/MS Volatile Organic Compounds Trichloroethylene (TCE) Tetrachloroethylene (PCE) 1,1-Dichloroethylene	ug/l ug/l ug/l ug/l ug/l ug/l ug/l ug/l	1300 50 15 100 50 100 2 5000 5 6	P P P P S P S P P	ND N	ND 0.03 ND	ND N	ND N	ND N	ND N	ND 6.4 5.7 ND ND ND ND ND ND ND ND ND ND ND ND ND	ND 6.8 7 ND	ND	ND
Copper, Total, ICAP/MS Chromium, Total, ICAP/MS Hexavalent Chromium Lead, Total, ICAP/MS Nickel, Total, ICAP/MS Selenium, Total, ICAP/MS Silver, Total, ICAP/MS Thallium, Total, ICAP/MS Volatile Organic Compounds Trichloroethylene (TCE) Tetrachloroethylene (PCE) 1,1-Dichloroethylene cis-1,2-Dichloroethylene	ug/l ug/l ug/l ug/l ug/l ug/l ug/l ug/l	1300 50 15 100 50 100 2 5000 5 6 6	P P P P S P S P P P P	ND N	ND 0.03 ND	ND N	ND N	ND N	ND N	ND 6.4 5.7 ND	ND 6.8 7 ND	ND	ND
Copper, Total, ICAP/MS Chromium, Total, ICAP/MS Hexavalent Chromium Lead, Total, ICAP/MS Nickel, Total, ICAP/MS Selenium, Total, ICAP/MS Silver, Total, ICAP/MS Silver, Total, ICAP/MS Thallium, Total, ICAP/MS Volatile Organic Compounds Trichloroethylene (PCE) 1,1-Dichloroethylene cis-1,2-Dichloroethylene trans-1,2-Dichloroethylene	ug/l ug/l ug/l ug/l ug/l ug/l ug/l ug/l	1300 50 15 100 50 100 2 5000 5 6	P P P P S P S P P	ND N	ND 0.03 ND	ND N	ND N	ND N	ND N	ND 6.4 5.7 ND	ND 6.8 7 ND	ND	ND
Copper, Total, ICAP/MS Chromium, Total, ICAP/MS Hexavalent Chromium Lead, Total, ICAP/MS Nickel, Total, ICAP/MS Nickel, Total, ICAP/MS Silver, Total, ICAP/MS Silver, Total, ICAP/MS Thallium, Total, ICAP/MS Zinc, Total, ICAP/MS Volatile Organic Compounds Trichloroethylene (TCE) Tetrachloroethylene (PCE) 1,1-Dichloroethylene cis-1,2-Dichloroethylene trans-1,2-Dichloroethylene Chloroform (Trichloromethane)	ug/l ug/l ug/l ug/l ug/l ug/l ug/l ug/l	1300 50 15 100 50 100 2 5000 5 6 6 10	P P P P S P S P P P P P P P P	ND N	ND	ND N	ND N	ND N	ND N	ND 6.4 5.7 ND	ND 6.8 7 ND	ND	ND
Copper, Total, ICAP/MS Chromium, Total, ICAP/MS Hexavalent Chromium Lead, Total, ICAP/MS Nickel, Total, ICAP/MS Nickel, Total, ICAP/MS Silver, Total, ICAP/MS Thallium, Total, ICAP/MS Thallium, Total, ICAP/MS Zinc, Total, ICAP/MS Volatile Organic Compounds Trichloroethylene (PCE) 1,1-Dichloroethylene trans-1,2-Dichloroethylene trans-1,2-Dichloroethylene Chloroform (Trichloromethane) Carbon Tetrachloride	ug/l ug/l ug/l ug/l ug/l ug/l ug/l ug/l	1300 50 15 100 50 100 2 5000 5 5 6 6 6 10	P P P P S P S P P P P P P P	ND N	ND 0.03 ND	ND N	ND N	ND N	ND N	ND 6.4 5.7 ND	ND 6.8 7 ND	ND	ND   10   11   ND   ND   ND   ND   ND   ND   ND
Copper, Total, ICAP/MS Chromium, Total, ICAP/MS Hexavalent Chromium Lead, Total, ICAP/MS Nickel, Total, ICAP/MS Nickel, Total, ICAP/MS Silver, Total, ICAP/MS Silver, Total, ICAP/MS Thallium, Total, ICAP/MS Zinc, Total, ICAP/MS Volatile Organic Compounds Trichloroethylene (PCE) 1,1-Dichloroethylene (PCE) 1,1-Dichloroethylene trans-1,2-Dichloroethylene Chloroform (Trichloromethane) Carbon Tetrachloride 1,1-Dichloroethylene	ug/l ug/l ug/l ug/l ug/l ug/l ug/l ug/l	50 15 100 50 100 2 5000 5 5 6 6 10 0.5 5	P P P P S P S P P P P P P P P	ND N	ND 0.03 ND	ND N	ND N	ND N	ND N	ND 6.4 5.7 ND	ND 6.8 7 ND	ND	ND
Copper, Total, ICAP/MS Chromium, Total, ICAP/MS Hexavalent Chromium Lead, Total, ICAP/MS Nickel, Total, ICAP/MS Nickel, Total, ICAP/MS Silver, Total, ICAP/MS Thallium, Total, ICAP/MS Thallium, Total, ICAP/MS Zinc, Total, ICAP/MS Volatile Organic Compounds Trichloroethylene (PCE) 1,1-Dichloroethylene trans-1,2-Dichloroethylene trans-1,2-Dichloroethylene Chloroform (Trichloromethane) Carbon Tetrachloride	ug/l ug/l ug/l ug/l ug/l ug/l ug/l ug/l	1300 50 15 100 50 100 2 5000 5 5 6 6 6 10	P P P P S P S P P P P P P P P P P	ND N	ND 0.03 ND	ND N	ND N	ND N	ND N	ND 6.4 5.7 ND	ND 6.8 7 ND	ND	ND   10   11   ND   ND   ND   ND   ND   ND   ND
Copper, Total, ICAP/MS Chromium, Total, ICAP/MS Hexavalent Chromium Lead, Total, ICAP/MS Nickel, Total, ICAP/MS Selenium, Total, ICAP/MS Selenium, Total, ICAP/MS Thallium, Total, ICAP/MS Thallium, Total, ICAP/MS Zinc, Total, ICAP/MS Volatile Organic Compounds Trichloroethylene (TCE) Tetrachloroethylene (PCE) 1,1-Dichloroethylene cis-1,2-Dichloroethylene trans-1,2-Dichloromethylene Chloroform (Trichloromethane) Carbon Tetrachloride 1,1-Dichloroethylene 1,2-Dichloroethylene	ug/l ug/l ug/l ug/l ug/l ug/l ug/l ug/l	50 100 50 100 50 100 2 5000 5 6 6 6 10 0.5 5	P P P P S P S P P P P P P P P P P P	ND N	ND 0.03 ND	ND N	ND N	ND N	ND N	ND 6.4 5.7 ND	ND 6.8 7 ND	ND	ND
Copper, Total, ICAP/MS Chromium, Total, ICAP/MS Hexavalent Chromium Lead, Total, ICAP/MS Nickel, Total, ICAP/MS Selenium, Total, ICAP/MS Silver, Total, ICAP/MS Thallium, Total, ICAP/MS Thallium, Total, ICAP/MS Zinc, Total, ICAP/MS Volatile Organic Compounds Trichloroethylene (TCE) Tetrachloroethylene (PCE) 1,1-Dichloroethylene cis-1,2-Dichloroethylene trans-1,2-Dichloroethylene Chloroform (Trichloromethane) Carbon Tetrachloride 1,1-Dichloroethane 1,2-Dichloroethane I,2-Dichloroethane I,2-Dichloroethane I,2-Dichloroethane I,2-Dichloroethane I,2-Dichloroethane I,2-Dichloroethane Fluorotrichloromethane-Freon11	ug/l ug/l ug/l ug/l ug/l ug/l ug/l ug/l	50 100 50 100 50 100 2 5000 5 6 6 10 0.5 5 0.5	P P P P S S P P P P P P P P P P P P P P	ND N	ND	ND N	ND N	ND N	ND N	ND 6.4 5.7 ND	ND 6.8 7 ND	ND	ND
Copper, Total, ICAP/MS Chromium, Total, ICAP/MS Hexavalent Chromium Lead, Total, ICAP/MS Nickel, Total, ICAP/MS Selenium, Total, ICAP/MS Selenium, Total, ICAP/MS Thallium, Total, ICAP/MS Thallium, Total, ICAP/MS Thallium, Total, ICAP/MS Zinc, Total, ICAP/MS Volatile Organic Compounds Trichloroethylene (TCE) Tetrachloroethylene (PCE) 1,1-Dichloroethylene trans-1,2-Dichloroethylene Chloroform (Trichloromethane) Carbon Tetrachloride 1,1-Dichloroethane 1,2-Dichloroethane I,2-Dichloroethane I,2-Dichloroethane I,2-Dichloroethane Fluorotrichloromethane-Freon11 Freon 113	ug/l ug/l ug/l ug/l ug/l ug/l ug/l ug/l	50 15 100 50 100 2 5000 5 5 6 6 10 0.5 5 0.5 150 1200	P P P P P P P P P P P P P P P P P P P	ND N	ND 0.03 ND	ND N	ND N	ND N	ND N	ND 6.4 5.7 ND	ND 6.8 7 ND	ND	ND
Copper, Total, ICAP/MS Chromium, Total, ICAP/MS Hexavalent Chromium Lead, Total, ICAP/MS Nickel, Total, ICAP/MS Selenium, Total, ICAP/MS Silver, Total, ICAP/MS Silver, Total, ICAP/MS Trallium, Total, ICAP/MS Zinc, Total, ICAP/MS Zinc, Total, ICAP/MS Volatile Organic Compounds Trichloroethylene (TCE) Tetrachloroethylene (PCE) 1,1-Dichloroethylene cis-1,2-Dichloroethylene trans-1,2-Dichloroethylene Chloroform (Trichloromethane) Carbon Tetrachloride 1,1-Dichloroethane 1,2-Dichloroethane Fluorotrichloromethane Fluorotrichloromethane Fluorotrichloromethane Fluorotrichloromethane Fluorotrichloromethane Fluorotrichloromethane	ug/l ug/l ug/l ug/l ug/l ug/l ug/l ug/l	50 100 50 100 2 5000 5 5 6 6 10 0.5 5 0.5 150 1200 770	P P P P S P S P P P P P P P P P P P P P	ND N	ND	ND N	ND N	ND N	ND N	ND 6.4 5.7 ND	ND 6.8 7 ND	ND	ND
Copper, Total, ICAP/MS Chromium, Total, ICAP/MS Hexavalent Chromium Lead, Total, ICAP/MS Nickel, Total, ICAP/MS Nickel, Total, ICAP/MS Silver, Total, ICAP/MS Silver, Total, ICAP/MS Thallium, Total, ICAP/MS Zinc, Total, ICAP/MS Zinc, Total, ICAP/MS Zinc, Total, ICAP/MS Trichloroethylene (TCE) Tetrachloroethylene (PCE) 1,1-Dichloroethylene cis-1,2-Dichloroethylene trans-1,2-Dichloroethylene Chloroform (Trichloromethane) Carbon Tetrachloride 1,1-Dichloroethane 1,2-Dichloroethane Fluorotrichloromethane-Freon11 Freon 113 Isopropylbenzene Dichlorodifluoromethane	ug/l ug/l ug/l ug/l ug/l ug/l ug/l ug/l	50 15 100 50 100 2 5000 5 5 6 6 10 0.5 5 0.5 150 1200 770 1000	P P P S P S P S P P P P P P P P P N N	ND N	ND OOS ND	ND N	ND N	ND N	ND N	ND 6.4 5.7 ND	ND 6.8 7 ND	ND	ND
Copper, Total, ICAP/MS Chromium, Total, ICAP/MS Hexavalent Chromium Lead, Total, ICAP/MS Nickel, Total, ICAP/MS Nickel, Total, ICAP/MS Silver, Total, ICAP/MS Silver, Total, ICAP/MS Thallium, Total, ICAP/MS Zinc, Total, ICAP/MS Zinc, Total, ICAP/MS Volatile Organic Compounds Trichloroethylene (TCE) Tetrachloroethylene (PCE) 1,1-Dichloroethylene trans-1,2-Dichloroethylene trans-1,2-Dichloroethylene Chloroform (Trichloromethane) 1,1-Dichloroethane 1,2-Dichloroethane 1,2-Dichloroethane Fluorotrichloromethane-Freon11 Freon 113 Isopropylbenzene Dichlorodifluoromethane m,p-Xylenes	ug/l ug/l ug/l ug/l ug/l ug/l ug/l ug/l	50 15 100 50 100 2 5000 5 5 6 6 10 0.5 5 0.5 150 1200 770 1000 1750	P P P S P S P S P P P P P P P P P P P P	ND N	ND	ND N	ND N	ND N	ND N	ND 6.4 5.7 ND	ND	ND	ND
Copper, Total, ICAP/MS Chromium, Total, ICAP/MS Hexavalent Chromium Lead, Total, ICAP/MS Nickel, Total, ICAP/MS Nickel, Total, ICAP/MS Silver, Total, ICAP/MS Silver, Total, ICAP/MS Thallium, Total, ICAP/MS Thallium, Total, ICAP/MS Zinc, Total, ICAP/MS Volatile Organic Compounds Trichloroethylene (PCE) 1,1-Dichloroethylene (PCE) 1,1-Dichloroethylene trans-1,2-Dichloroethylene Chloroform (Trichloromethane) Carbon Tetrachloride 1,1-Dichloroethane 1,2-Dichloroethylene Fluorotrichloromethane Fluorotrichloromethane Fluorotrichloromethane Dichlorodifluoromethane Dichlorodifluoromethane m.p-Xylenes Methylene Chloride	ug/l ug/l ug/l ug/l ug/l ug/l ug/l ug/l	1300 50 100 50 100 2 5000 5 6 6 10 0.5 5 0.5 1200 770 1000 1750 5	P P P P S P P P P P P P P P P P P P P P	ND N	ND	ND N	ND N	ND N	ND N	ND 6.4 5.7 ND	ND	ND	ND
Copper, Total, ICAP/MS Chromium, Total, ICAP/MS Hexavalent Chromium Lead, Total, ICAP/MS Nickel, Total, ICAP/MS Selenium, Total, ICAP/MS Selenium, Total, ICAP/MS Silver, Total, ICAP/MS Thallium, Total, ICAP/MS Thallium, Total, ICAP/MS Zinc, Total, ICAP/MS Volatile Organic Compounds Trichloroethylene (TCE) Tetrachloroethylene (PCE) 1,1-Dichloroethylene cis-1,2-Dichloroethylene trans-1,2-Dichloroethylene Carbon Tetrachloride 1,1-Dichloroethane 1,2-Dichloroethane 1,2-Dichloroethane Fluorotrichloromethane-Freon11 Freon 113 Isopropylbenzene Dichlorodifluoromethane m,p-Xylenes Methylene Chloride Toluene Ethylbenzene Benzene	ug/l ug/l ug/l ug/l ug/l ug/l ug/l ug/l	1300 50 15 100 50 100 2 5000 5 5 6 6 10 0.5 5 0.5 150 1200 770 1000 1750 5 150 1000 1750 1000	P P P P S S P P P P P P P P P P P P N N N P P P P	ND N	ND	ND N	ND N	ND N	ND N	ND 6.4 5.7 ND	ND	ND	ND
Copper, Total, ICAP/MS Chromium, Total, ICAP/MS Hexavalent Chromium Lead, Total, ICAP/MS Nickel, Total, ICAP/MS Nickel, Total, ICAP/MS Selenium, Total, ICAP/MS Selenium, Total, ICAP/MS Thallium, Total, ICAP/MS Thallium, Total, ICAP/MS Zinc, Total, ICAP/MS Volatile Organic Compounds Trichloroethylene (TCE) Tetrachloroethylene (PCE) 1,1-Dichloroethylene cis-1,2-Dichloroethylene trans-1,2-Dichloroethylene Chloroform (Trichloromethane) Carbon Tetrachloride 1,1-Dichloroethane 1,2-Dichloroethane Fluorottichloromethane-Freon11 Freon 113 Isopropylbenzene Dichlorodifluoromethane m.p-Xylenes Methylene Chloride Toluene Ethylbenzene	ug/l ug/l ug/l ug/l ug/l ug/l ug/l ug/l	1300 50 15 100 2 5000 5 5 6 6 10 0.5 5 0.5 150 1200 770 1000 1000 5 5 5 6 6 6 10 10 10 10 10 10 10 10 10 10	P P P P S S P P P P P P P P P P P P P P	ND N	ND OLO ND	ND N	ND N	ND N	ND N	ND 6.4 5.7 ND	ND	ND	ND

Page 6 of 30

Constituent						rage 0 01	Comp	ton #1			
Constituents	Units	MCL	Type	Zor 04/26/11	ne 1 09/29/11	Zo 04/26/11	ne 2		ne 3 09/29/11	Zor 04/26/11	ne 4 09/29/11
General Minerals	נ	~	L	04/20/11	09/29/11	04/26/11	09/29/11	04/20/11	09/29/11	04/26/11	09/29/11
Total Dissolved Solid (TDS)	mg/l	1000	S	220	220	270	290	300	300	330	330
Cation Sum	meq/l			3.8	4	4.6	4.9	5	5.5	5.3	5.8
Anion Sum	meq/l			4	3.8	4.8	4.8	5.2	5.1	5.5	5.4
Iron, Total, ICAP	mg/l	0.30	S	ND	ND	ND	ND	0.026	0.031	0.07	0.076
Manganese, Total, ICAP/MS	ug/l	50	S	12	12	18	19	60	58	84	83
Turbidity	NTU	5	S	0.25 180	0.18 160	0.073 150	0.15 140	0.36 160	0.23 150	0.32 170	0.54 160
Alkalinity Boron	mg/l mg/l	1	N	0.15	0.16	0.11	0.1	0.12	0.12	0.096	0.096
Bicarbonate as HCO3,calculated	mg/l	1	11	210	200	180	170	200	180	210	200
Calcium, Total, ICAP	mg/l			20	21	39	42	49	53	59	64
Carbonate as CO3, Calculated	mg/l			2.7	ND						
Hardness (Total, as CaCO3)	mg/l			58	59	110	120	160	170	170	190
Chloride	mg/l	500	S	14	15	23	24	25	26	21	22
Fluoride	mg/l	2	P	0.3	0.31	0.34	0.34	0.27	0.29	0.26	0.28
Hydroxide as OH, Calculated	mg/l			ND	ND	ND 0.50	ND	ND	ND	ND	ND 0.70
Langelier Index - 25 degree Magnesium, Total, ICAP	None None			0.48 1.8	0.35 1.8	0.59	0.62 3.5	0.66 8.9	0.68 9.7	0.76 6.1	0.79 6.5
Mercury	ug/l	2	P	ND	ND	ND	ND	ND	9.7 ND	ND	ND
Nitrate-N by IC	mg/l	10	P	ND	ND	ND	ND	ND	ND	ND	ND
Nitrite, Nitrogen by IC	mg/l	1	P	ND	ND	ND	ND	ND	ND	ND	ND
Potassium, Total, ICAP	mg/l			1.6	1.6	1.7	1.7	2.6	2.9	2.5	2.6
Sodium, Total, ICAP	mg/l			60	65	53	57	41	45	42	46
Sulfate	mg/l	500	S	4	4.3	59	64	59	63	73	77
Surfactants	mg/l	0.5	S	ND	ND	ND	ND	ND	ND	ND	ND
Total Organia Carbon	mg/l	10	P	ND 3.3	ND 3.3	ND 0.81	ND 0.73	ND 0.78	ND 0.62	ND ND	ND ND
Total Organic Carbon Carbon Dioxide	mg/l mg/l			ND	2.2	ND	ND	2.5	2.3	2.6	2.3
General Physical Properties	IIIg/1			ND	2.2	ND	ND	2.3	2.3	2.0	2.3
Apparent Color	ACU	15	S	35	30	10	5	5	5	ND	ND
Lab pH	Units			8.3	8.2	8.2	8.2	8.1	8.1	8.1	8.1
Odor	TON	3	S	1	2	1	1	1	1	2	2
pH of CaCO3 saturation(25C)	Units			7.8	7.8	7.6	7.6	7.5	7.4	7.4	7.3
pH of CaCO3 saturation(60C)	Units			7.4	7.4	7.2	7.2	7	7	6.9	6.9
Specific Conductance	umho/cm	1600	S	ND	ND	ND	ND	0.026	0.031	0.07	0.076
Metals	A	1000	D	NID	ND	ND	ND	NID	NID	ND	NID
Aluminum, Total, ICAP/MS Antimony, Total, ICAP/MS	ug/l ug/l	1000	P P	ND ND	ND ND	ND ND	ND ND	ND ND	ND ND	ND ND	ND ND
Arsenic, Total, ICAP/MS	ug/l	10	P	ND	ND	ND	ND	ND	ND	21	20
Barium, Total, ICAP/MS	ug/l	1000	P	9	9	13	12	65	59	170	160
Beryllium, Total, ICAP/MS	ug/l	4	P	ND	ND	ND	ND	ND	ND	ND	ND
Cadmium, Total, ICAP/MS	ug/l	5	P	ND	ND	ND	ND	ND	ND	ND	ND
Copper, Total, ICAP/MS			P	ND	ND	ND					ND
	ug/l	1300	- 1			ND	ND	ND	ND	ND ND	ND ND
Chromium, Total, ICAP/MS	ug/l ug/l	1300 50	P	ND	ND	ND	ND ND	ND ND	ND ND		
Chromium, Total, ICAP/MS Hexavalent Chromium										ND	ND
Hexavalent Chromium Lead, Total, ICAP/MS	ug/l			ND	ND ND ND	ND	ND ND ND	ND	ND ND ND	ND ND	ND ND
Hexavalent Chromium Lead, Total, ICAP/MS Nickel, Total, ICAP/MS	ug/l ug/l	50	P P P	ND 0.04	ND ND	ND ND	ND ND	ND ND	ND ND	ND ND ND	ND ND ND
Hexavalent Chromium Lead, Total, ICAP/MS Nickel, Total, ICAP/MS Selenium, Total, ICAP/MS	ug/l ug/l ug/l ug/l ug/l	50 15 100 50	P P P	ND 0.04 ND ND ND	ND ND ND ND ND ND	ND ND ND ND ND	ND ND ND ND ND ND	ND ND ND ND ND	ND ND ND ND ND	ND ND ND ND ND ND ND	ND ND ND ND ND ND ND ND
Hexavalent Chromium Lead, Total, ICAP/MS Nickel, Total, ICAP/MS Selenium, Total, ICAP/MS Silver, Total, ICAP/MS	ug/l ug/l ug/l ug/l ug/l ug/l ug/l	15 100 50 100	P P P S	ND 0.04 ND ND ND ND ND	ND ND ND ND ND ND ND	ND ND ND ND ND ND ND ND	ND ND ND ND ND ND ND ND	ND ND ND ND ND ND ND ND	ND ND ND ND ND ND ND ND	ND	ND
Hexavalent Chromium Lead, Total, ICAP/MS Nickel, Total, ICAP/MS Selenium, Total, ICAP/MS Silver, Total, ICAP/MS Thallium, Total, ICAP/MS	ug/l ug/l ug/l ug/l ug/l ug/l ug/l ug/l	15 100 50 100 2	P P P S P	ND 0.04 ND ND ND ND ND ND ND ND ND	ND	ND	ND	ND	ND	ND	ND
Hexavalent Chromium Lead, Total, ICAP/MS Nickel, Total, ICAP/MS Selenium, Total, ICAP/MS Silver, Total, ICAP/MS Thallium, Total, ICAP/MS Zinc, Total, ICAP/MS	ug/l ug/l ug/l ug/l ug/l ug/l ug/l	15 100 50 100	P P P S	ND 0.04 ND ND ND ND ND	ND ND ND ND ND ND ND	ND ND ND ND ND ND ND ND	ND ND ND ND ND ND ND ND	ND ND ND ND ND ND ND ND	ND ND ND ND ND ND ND ND	ND	ND
Hexavalent Chromium Lead, Total, ICAP/MS Nickel, Total, ICAP/MS Selenium, Total, ICAP/MS Silver, Total, ICAP/MS Thallium, Total, ICAP/MS Zinc, Total, ICAP/MS Volatile Organic Compounds	ug/l ug/l ug/l ug/l ug/l ug/l ug/l ug/l	15 100 50 100 2 5000	P P P S P	ND 0.04 ND	ND	ND N	ND	ND N	ND N	ND N	ND N
Hexavalent Chromium Lead, Total, ICAP/MS Nickel, Total, ICAP/MS Selenium, Total, ICAP/MS Silver, Total, ICAP/MS Silver, Total, ICAP/MS Zinc, Total, ICAP/MS Volatile Organic Compounds Trichloroethylene (TCE)	ug/l ug/l ug/l ug/l ug/l ug/l ug/l ug/l	50 15 100 50 100 2 5000	P P P P S P S	ND 0.04 ND	ND N	ND N	ND N	ND N	ND N	ND N	ND N
Hexavalent Chromium Lead, Total, ICAP/MS Nickel, Total, ICAP/MS Selenium, Total, ICAP/MS Silver, Total, ICAP/MS Silver, Total, ICAP/MS Zinc, Total, ICAP/MS Volatile Organic Compounds Trichloroethylene (TCE) Tetrachloroethylene (PCE)	ug/l ug/l ug/l ug/l ug/l ug/l ug/l ug/l	50 15 100 50 100 2 5000	P P P P S P S P P	ND 0.04 ND	ND N	ND N	ND N	ND N	ND N	ND N	ND N
Hexavalent Chromium Lead, Total, ICAP/MS Nickel, Total, ICAP/MS Selenium, Total, ICAP/MS Silver, Total, ICAP/MS Thallium, Total, ICAP/MS Volatile Organic Compounds Trichloroethylene (TCE) Tetrachloroethylene (PCE) 1,1-Dichloroethylene	ug/l ug/l ug/l ug/l ug/l ug/l ug/l ug/l	50 15 100 50 100 2 5000 5 5 6	P P P S P S P P P	ND 0.04 ND	ND N	ND N	ND N	ND N	ND N	ND N	ND N
Hexavalent Chromium Lead, Total, ICAP/MS Nickel, Total, ICAP/MS Selenium, Total, ICAP/MS Silver, Total, ICAP/MS Thallium, Total, ICAP/MS Zinc, Total, ICAP/MS Zinc, Total, ICAP/MS Trichloroethylene (TCE) Tetrachloroethylene (PCE) 1,1-Dichloroethylene cis-1,2-Dichloroethylene	ug/l ug/l ug/l ug/l ug/l ug/l ug/l ug/l	50 15 100 50 100 2 5000 5 5 6 6	P P P S P S P P P P	ND 0.04 ND	ND N	ND N	ND N	ND N	ND N	ND N	ND N
Hexavalent Chromium Lead, Total, ICAP/MS Nickel, Total, ICAP/MS Selenium, Total, ICAP/MS Silver, Total, ICAP/MS Thallium, Total, ICAP/MS Zinc, Total, ICAP/MS Zinc, Total, ICAP/MS Zinc, Total, ICAP/MS Trichloroethylene (TCE) Tetrachloroethylene (PCE) 1,1-Dichloroethylene trans-1,2-Dichloroethylene trans-1,2-Dichloroethylene	ug/l ug/l ug/l ug/l ug/l ug/l ug/l ug/l	50 15 100 50 100 2 5000 5 5 6	P P P S P S P P P	ND 0.04 ND	ND N	ND N	ND N	ND N	ND N	ND N	ND N
Hexavalent Chromium Lead, Total, ICAP/MS Nickel, Total, ICAP/MS Selenium, Total, ICAP/MS Silver, Total, ICAP/MS Thallium, Total, ICAP/MS Zinc, Total, ICAP/MS Zinc, Total, ICAP/MS Volatile Organic Compounds Trichloroethylene (TCE) Tetrachloroethylene (PCE) 1,1-Dichloroethylene cis-1,2-Dichloroethylene trans-1,2-Dichloroethylene Chloroform (Trichloromethane)	ug/l ug/l ug/l ug/l ug/l ug/l ug/l ug/l	50 15 100 50 100 2 5000 5 5 6 6 10	P P P S P S P P P P	ND	ND N	ND N	ND N	ND N	ND N	ND N	ND N
Hexavalent Chromium Lead, Total, ICAP/MS Nickel, Total, ICAP/MS Selenium, Total, ICAP/MS Silver, Total, ICAP/MS Thallium, Total, ICAP/MS Zinc, Total, ICAP/MS Zinc, Total, ICAP/MS Zinc, Total, ICAP/MS Trichloroethylene (TCE) Tetrachloroethylene (PCE) 1,1-Dichloroethylene trans-1,2-Dichloroethylene trans-1,2-Dichloroethylene	ug/l ug/l ug/l ug/l ug/l ug/l ug/l ug/l	50 15 100 50 100 2 5000 5 5 6 6	P P P P S P S P P P P P P P P P P P P P	ND 0.04 ND	ND N	ND N	ND N	ND N	ND N	ND N	ND N
Hexavalent Chromium Lead, Total, ICAP/MS Nickel, Total, ICAP/MS Selenium, Total, ICAP/MS Silver, Total, ICAP/MS Thallium, Total, ICAP/MS Zinc, Total, ICAP/MS Zinc, Total, ICAP/MS Zinc, Total, ICAP/MS Totalie Organic Compounds Trichloroethylene (TCE) Tetrachloroethylene (PCE) 1,1-Dichloroethylene cis-1,2-Dichloroethylene trans-1,2-Dichloroethylene Chloroform (Trichloromethane) Carbon Tetrachloride	ug/l ug/l ug/l ug/l ug/l ug/l ug/l ug/l	50 15 100 50 100 2 5000 5 5 6 6 6 10	P P P S P S P P P P P P P P P P P	ND	ND N	ND N	ND N	ND N	ND N	ND N	ND N
Hexavalent Chromium Lead, Total, ICAP/MS Nickel, Total, ICAP/MS Selenium, Total, ICAP/MS Silver, Total, ICAP/MS Silver, Total, ICAP/MS Thallium, Total, ICAP/MS Zinc, Total, ICAP/MS Volatile Organic Compounds Trichloroethylene (TCE) Tetrachloroethylene (PCE) 1,1-Dichloroethylene cis-1,2-Dichloroethylene Chloroform (Trichloromethane) Carbon Tetrachloride 1,1-Dichloroethylene	ug/l ug/l ug/l ug/l ug/l ug/l ug/l ug/l	50 100 50 100 2 5000 5 5 6 6 10 0.5 5	P P P P S P P P P P P P P P P	ND 0.04 ND	ND N	ND N	ND N	ND N	ND N	ND N	ND N
Hexavalent Chromium Lead, Total, ICAP/MS Nickel, Total, ICAP/MS Selenium, Total, ICAP/MS Silver, Total, ICAP/MS Silver, Total, ICAP/MS Silver, Total, ICAP/MS Zinc, Total, ICAP/MS Volatile Organic Compounds Trichloroethylene (TCE) Tetrachloroethylene (PCE) 1,1-Dichloroethylene trans-1,2-Dichloroethylene trans-1,2-Dichloromethylene Carbon Tetrachloride 1,1-Dichloroethylene 1,1-Dichloroethylene	ug/l ug/l ug/l ug/l ug/l ug/l ug/l ug/l	50 100 50 100 2 5000 5 5 6 6 10 0.5 5 5	P P P P S S P P P P P P P P P P	ND 0.04 ND	ND N	ND N	ND N	ND N	ND N	ND N	ND N
Hexavalent Chromium Lead, Total, ICAP/MS Nickel, Total, ICAP/MS Selenium, Total, ICAP/MS Silver, Total, ICAP/MS Silver, Total, ICAP/MS Thallium, Total, ICAP/MS Volatile Organic Compounds Trichloroethylene (TCE) Tetrachloroethylene (PCE) 1,1-Dichloroethylene cis-1,2-Dichloroethylene trans-1,2-Dichloroethylene Chloroform (Trichloromethane) Carbon Tetrachloride 1,1-Dichloroethane 1,2-Dichloroethane	ug/l ug/l ug/l ug/l ug/l ug/l ug/l ug/l	50 100 50 100 2 5000 5 5 6 6 10 0.5 5 0.5	P P P P S S P P P P P P P P P P P P	ND	ND N	ND N	ND N	ND N	ND N	ND N	ND N
Hexavalent Chromium Lead, Total, ICAP/MS Nickel, Total, ICAP/MS Selenium, Total, ICAP/MS Silver, Total, ICAP/MS Silver, Total, ICAP/MS Thallium, Total, ICAP/MS Volatile Organic Compounds Trichloroethylene (TCE) Tetrachloroethylene (PCE) 1,1-Dichloroethylene cis-1,2-Dichloroethylene trans-1,2-Dichloroethylene Chloroform (Trichloromethane) Carbon Tetrachloride 1,1-Dichloroethane 1,2-Dichloroethane	ug/l ug/l ug/l ug/l ug/l ug/l ug/l ug/l	50 100 50 100 2 5000 5 5 6 6 10 0.5 5 0.5 150 1200	P P P P P P P P P P P P P P P P P P P	ND	ND N	ND N	ND N	ND N	ND N	ND N	ND N
Hexavalent Chromium Lead, Total, ICAP/MS Nickel, Total, ICAP/MS Selenium, Total, ICAP/MS Silver, Total, ICAP/MS Silver, Total, ICAP/MS Thallium, Total, ICAP/MS Thallium, Total, ICAP/MS Volatile Organic Compounds Trichloroethylene (TCE) Tetrachloroethylene (PCE) 1,1-Dichloroethylene trans-1,2-Dichloroethylene trans-1,2-Dichloroethylene Chloroform (Trichloromethane) Carbon Tetrachloride 1,1-Dichloroethane 1,2-Dichloroethane 1,2-Dichloroethane Fluorotrichloromethane-Freon11 Freon 113 Isopropylbenzene	ug/l ug/l ug/l ug/l ug/l ug/l ug/l ug/l	50 15 100 50 100 2 5000 5 6 6 10 0.5 5 0.5 150 1200 770	P P P P S S P P P P P P P P P P P P P P	ND	ND N	ND N	ND N	ND N	ND N	ND N	ND N
Hexavalent Chromium Lead, Total, ICAP/MS Nickel, Total, ICAP/MS Selenium, Total, ICAP/MS Silver, Total, ICAP/MS Silver, Total, ICAP/MS Silver, Total, ICAP/MS Zinc, Total, ICAP/MS Zinc, Total, ICAP/MS Volatile Organic Compounds Trichloroethylene (TCE) Tetrachloroethylene (PCE) 1,1-Dichloroethylene cis-1,2-Dichloroethylene chloroform (Trichloromethane) Carbon Tetrachloride 1,1-Dichloroethane 1,2-Dichloroethane	ug/l ug/l ug/l ug/l ug/l ug/l ug/l ug/l	50 15 100 50 100 2 5000 5 6 6 10 0.5 5 0.5 150 1200 770 1000 1750 5	P P P P S P S P P P P P P P P P P P P P	ND	ND N	ND N	ND N	ND N	ND N	ND N	ND N
Hexavalent Chromium Lead, Total, ICAP/MS Nickel, Total, ICAP/MS Selenium, Total, ICAP/MS Silver, Total, ICAP/MS Silver, Total, ICAP/MS Silver, Total, ICAP/MS Zinc, Total, ICAP/MS Zinc, Total, ICAP/MS Volatile Organic Compounds Trichloroethylene (TCE) Tetrachloroethylene (PCE) 1,1-Dichloroethylene cis-1,2-Dichloroethylene Chloroform (Trichloromethane) Carbon Tetrachloride 1,1-Dichloroethylene 1,2-Dichloroethylene Fluorotrichloromethane Fluorotrichloromethane Fluorotrichloromethane Fluorotrichloromethane mp-Xylenes Methylene Chloride Toluene	ug/l ug/l ug/l ug/l ug/l ug/l ug/l ug/l	50 100 50 100 2 5000 5 6 6 10 0.5 5 0.5 150 170 1750 5 150	P P P P P P P P P P P P P P P P P P P	ND	ND N	ND N	ND N	ND N	ND N	ND N	ND N
Hexavalent Chromium Lead, Total, ICAP/MS Nickel, Total, ICAP/MS Selenium, Total, ICAP/MS Silver, Total, ICAP/MS Silver, Total, ICAP/MS Silver, Total, ICAP/MS Zinc, Total, ICAP/MS Zinc, Total, ICAP/MS Volatile Organic Compounds Trichloroethylene (TCE) Tetrachloroethylene (PCE) 1,1-Dichloroethylene trans-1,2-Dichloroethylene trans-1,2-Dichloroethylene trans-1,2-Dichloroethylene Larbon Tetrachloride 1,1-Dichloroethane 1,2-Dichloroethane 1,2-Dichloroethane Fluorotrichloromethane-Freon11 Freon 113 Isopropylbenzene Dichlorodifluoromethane m,-Xylenes Methylene Chloride Toluene Ethylbenzene	ug/l ug/l ug/l ug/l ug/l ug/l ug/l ug/l	50 100 50 100 2 5000 5 6 6 10 0.5 5 0.5 150 100 1750 5 150 300	P P P P S S P P P P P P P P P P P P P P	ND O.04 ND O.04 ND	ND N	ND N	ND N	ND N	ND N	ND N	ND N
Hexavalent Chromium Lead, Total, ICAP/MS Nickel, Total, ICAP/MS Selenium, Total, ICAP/MS Silver, Total, ICAP/MS Silver, Total, ICAP/MS Silver, Total, ICAP/MS Thallium, Total, ICAP/MS Volatile Organic Compounds Trichloroethylene (TCE) Tetrachloroethylene (PCE) 1,1-Dichloroethylene cis-1,2-Dichloroethylene trans-1,2-Dichloroethylene Chloroform (Trichloromethane) Carbon Tetrachloride 1,1-Dichloroethane 1,2-Dichloroethane 1,2-Dichloroethane Fluorotrichloromethane-Freon11 Freon 113 Isopropylbenzene Dichlorodifluoromethane m,p-Xylenes Methylene Chloride Toluene Ethylbenzene Benzene	ug/l ug/l ug/l ug/l ug/l ug/l ug/l ug/l	50 100 50 100 2 5000 5 6 6 10 0.5 5 0.5 150 1200 770 1000 1750 5 150 300 1	P P P P S S P P P P P P P P P P P P N N P P P N P	ND	ND N	ND N	ND N	ND N	ND N	ND N	ND N
Hexavalent Chromium Lead, Total, ICAP/MS Nickel, Total, ICAP/MS Selenium, Total, ICAP/MS Silver, Total, ICAP/MS Silver, Total, ICAP/MS Silver, Total, ICAP/MS Zinc, Total, ICAP/MS Zinc, Total, ICAP/MS Volatile Organic Compounds Trichloroethylene (TCE) Tetrachloroethylene (PCE) 1,1-Dichloroethylene trans-1,2-Dichloroethylene trans-1,2-Dichloroethylene trans-1,2-Dichloroethylene trans-1,2-Dichloroethylene Lolloroform (Trichloromethane) Carbon Tetrachloride 1,1-Dichloroethane 1,2-Dichloroethane Fluorotrichloromethane-Freon11 Freon 113 Isopropylbenzene Dichlorodifluoromethane m,p-Xylenes Methylene Chloride Toluene Ethylbenzene	ug/l ug/l ug/l ug/l ug/l ug/l ug/l ug/l	50 100 50 100 2 5000 5 6 6 10 0.5 5 0.5 150 100 1750 5 150 300	P P P P S S P P P P P P P P P P P P P P	ND O.04 ND O.04 ND	ND N	ND N	ND N	ND N	ND N	ND N	ND N

Page 7 of 30

Constituents							- 180	01 30	Comp	ton #2					
Constituents	Units	MCL	Type	Zor 04/26/11	ne 1 09/20/11	Zor 04/26/11	ne 2 09/20/11		ne 3 09/20/11		ne 4 09/20/11	Zo 04/26/11	ne 5	Zor 04/26/11	ne 6
General Minerals		4	L	04/26/11	09/20/11	04/26/11	09/20/11	04/26/11	09/20/11	04/20/11	09/20/11	04/26/11	09/20/11	04/26/11	09/20/11
Total Dissolved Solid (TDS)	mg/l	1000	S	570	570	350	330	310	290	370	360	370	380	440	500
Cation Sum	meq/l			9.9	9.8	5.8	6.3	4.7	5.3	5.8	6.2	6.2	6.8	7.5	8.6
Anion Sum	meq/l			10	9.8	6.1	6	5.1	4.9	6.1	6	6.5	6.4	7.8	8.5
Iron, Total, ICAP	mg/l	0.30	S	0.043	0.047	0.031	0.048	ND	ND	0.03	0.03	0.029	0.032	ND	4.5
Manganese, Total, ICAP/MS	ug/l	50	S	12	13	41	39	38	32	45	40	110	100	39	120
Turbidity	NTU	5	S	1.5 480	1.3 470	0.29 290	2.4	0.098	0.17	0.14 190	0.16 180	0.91 190	0.64 190	2.3	1.4 210
Alkalinity Boron	mg/l mg/l	1	N	0.66	0.67	0.17	0.18	0.1	160 0.1	0.11	0.11	0.13	0.12	0.17	0.2
Bicarbonate as HCO3,calculated	mg/l	1	11	590	570	350	340	190	200	230	220	230	230	220	250
Calcium, Total, ICAP	mg/l			12	11	26	27	42	46	62	66	62	68	71	80
Carbonate as CO3, Calculated	mg/l			8.7	6.1	3.1	ND	ND	ND	ND	ND	2.2	ND	ND	ND
Hardness (Total, as CaCO3)	mg/l			38	37	85	90	130	140	200	210	210	230	240	280
Chloride	mg/l	500	S	14	14	13	13	21	19	28	28	35	35	71	71
Fluoride	mg/l	2	P	0.41	0.41	0.26	0.27	0.22	0.23	0.23	0.24	0.31	0.31	0.38	0.34
Hydroxide as OH, Calculated	mg/l			ND	ND 0.50	ND	ND	ND	ND	ND	ND	ND	ND	ND	ND
Langelier Index - 25 degree	None			0.75	0.59	0.64	0.47	0.65	0.58	0.74	0.75	0.87	0.76	0.64	0.74
Magnesium, Total, ICAP Mercury	None ug/l	2	P	2.2 ND	2.1 ND	5.1 ND	5.5 ND	6.7 ND	7.1 ND	11 ND	12 ND	14 ND	15 ND	16 ND	20 ND
Nitrate-N by IC	mg/l	10	P	ND ND	ND ND	ND ND	ND ND	ND ND	ND ND	ND ND	ND ND	ND ND	ND ND	ND ND	ND ND
Nitrite, Nitrogen by IC	mg/l	1	P	ND	ND	ND	ND	ND	ND	ND	ND	ND	ND	ND	ND
Potassium, Total, ICAP	mg/l			2.9	2.8	4.1	4.3	2.5	2.7	2.6	2.7	3.8	4.2	4	5.3
Sodium, Total, ICAP	mg/l			210	200	92	100	46	53	40	43	43	48	57	66
Sulfate	mg/l	500	S	ND	ND	0.58	0.63	62	54	77	76	81	80	99	110
Surfactants	mg/l	0.5	S	ND	ND	ND	ND	ND	ND	ND	ND	ND	ND	ND	ND
Total Nitrate, Nitrite-N, CALC	mg/l	10	P	ND	ND	ND	ND	ND	ND	ND	ND	ND	ND	ND	ND
Total Organic Carbon	mg/l			15	15	3.3	3.2	0.82	0.78	0.42	0.34	0.37	0.35	0.44	0.43
Carbon Dioxide	mg/l			4.2	5.6	4.3	6.3	2.1	2.8	3.4	3.4	2.6	3.7	4.7	5.4
General Physical Properties  Apparent Color	ACU	15	S	120	80	35	30	5	3	ND	ND	ND	ND	ND	ND
Lab pH	Units	13	S	8.4	8.2	8.1	7.9	8.2	8.1	8	8	8.2	8	7.9	7.9
Odor	TON	3	S	3	1	2	ND	1	1	1	ND	1	2	2	1
pH of CaCO3 saturation(25C)	Units			7.6	7.6	7.5	7.5	7.5	7.5	7.3	7.3	7.3	7.2	7.2	7.1
pH of CaCO3 saturation(60C)	Units			7.2	7.2	7	7	7.1	7	6.9	6.8	6.8	6.8	6.8	6.7
Specific Conductance	umho/cm	1600	S	0.043	0.047	0.031	0.048	ND	ND	0.03	0.03	0.029	0.032	ND	4.5
Metals									•	•					
Aluminum, Total, ICAP/MS	ug/l	1000	P	ND	ND	ND	ND	ND	ND	ND	ND	ND	ND	ND	3100
Antimony, Total, ICAP/MS	ug/l	6	P	ND	ND	ND	ND	ND	ND	ND	ND	ND	ND	ND	ND
Arsenic, Total, ICAP/MS	ug/l	10	P	1.3	ND	ND	ND	ND	ND	1.1	ND	1.5	1.9	7.2	8.3
Barium, Total, ICAP/MS	ug/l	1000	P	12	13	21	19	25	24	35	32	95	87	67	84
Beryllium, Total, ICAP/MS	ug/l	4	P	ND	ND	ND	ND	ND	ND	ND	ND	ND	ND	ND	ND
Cadmium, Total, ICAP/MS	ug/l	5	P	ND	ND	ND	ND	ND	ND	ND	ND	ND	ND	ND	ND
Copper, Total, ICAP/MS	ug/l	1300	P	ND	ND	ND	ND	ND	ND	ND	ND	ND	ND	ND	5.5
Chromium, Total, ICAP/MS Hexavalent Chromium	ug/l	50	P	ND ND	ND ND	ND ND	ND ND	ND ND	ND ND	ND ND	ND ND	ND ND	ND ND	ND 0.24	7.2 0.51
	ug/l	15	P	ND ND	ND ND	ND	ND	ND ND	ND ND	ND ND	ND ND	ND ND	ND ND	ND	2.2
Lead, Total, ICAP/MS Nickel, Total, ICAP/MS	ug/l ug/l	15 100	P	ND ND	ND ND	ND ND	ND ND	ND ND	ND ND	ND ND	ND ND	ND ND	ND ND	ND ND	7.1
Selenium, Total, ICAP/MS	ug/l	50	P	ND	ND	ND	ND	ND	ND	ND	ND	ND	ND	ND	5.4
Silver, Total, ICAP/MS	ug/l	100	S	ND	ND	ND	ND	ND	ND	ND	ND	ND	ND	ND	ND
Thallium, Total, ICAP/MS	ug/l	2	P	ND	ND	ND	ND	ND	ND	ND	ND	ND	ND	ND	ND
Zinc, Total, ICAP/MS	ug/l	5000	S	ND	ND	ND	ND	ND	ND	ND	ND	ND	ND	ND	ND
Volatile Organic Compounds															
Trichloroethylene (TCE)	ug/l	5	P	ND	ND	ND	ND	ND	ND	ND	ND	ND	ND	ND	ND
Tetrachloroethylene (PCE)	ug/l	5	P	ND	ND	ND	ND	ND	ND	ND	ND	ND	ND	ND	ND
1,1-Dichloroethylene	ug/l	6	P	ND	ND	ND	ND	ND	ND	ND	ND	ND	ND	ND	ND
cis-1,2-Dichloroethylene	ug/l	6	P	ND	ND	ND	ND	ND	ND	ND	ND	ND	ND	ND	ND
trans-1,2-Dichloroethylene	ug/l	10	P	ND	ND	ND	ND	ND	ND	ND	ND	ND	ND	ND	ND
Chloroform (Trichloromethane)	ug/l			ND	ND	ND	ND	ND	ND	ND	ND	ND	ND	ND	ND
Carbon Tetrachloride	ug/l	0.5	P	ND	ND	ND	ND	ND	ND	ND	ND	ND	ND	ND	ND
1,1-Dichloroethane	ug/l	5	P	ND	ND	ND	ND	ND	ND	ND	ND	ND	ND	ND	ND
1,2-Dichloroethane	ug/l	0.5	P	ND	ND	ND	ND	ND	ND	ND	ND	ND	ND	ND	ND
Fluorotrichloromethane-Freon11	ug/l	150	P	ND	ND	ND	ND	ND	ND	ND	ND	ND	ND	ND	ND
Freon 113	ug/l	1200	P	ND	ND	ND	ND	ND	ND	ND	ND	ND	ND	ND	ND
Isopropylbenzene	ug/l	770	N	ND	ND	ND	ND	ND	ND	ND	ND	ND	ND	ND	ND
Dichlorodifluoromethane	ug/l	1000	N	ND	ND	ND	ND	ND	ND	ND	ND	ND	ND	ND	ND
m,p-Xylenes	ug/l	1750	P	ND	ND	ND	ND	ND	ND	ND	ND	ND	ND ND	ND	ND
Methylene Chloride	ug/l	5	P P	ND ND	ND ND	ND ND	ND ND	ND ND	ND ND	ND ND	ND ND	ND ND	ND ND	ND ND	ND
Toluene Ethylbenzene	ug/l ug/l	150 300	P N	ND ND	ND ND	ND ND	ND ND	ND ND	ND ND	ND ND	ND ND	ND ND	ND ND	ND ND	ND ND
Benzene	ug/l ug/l	1	P	ND ND	ND ND	ND ND	ND ND	ND ND	ND ND	ND ND	ND ND	ND ND	ND ND	ND ND	ND ND
MTBE	ug/l	13	P	ND ND	ND ND	ND ND	ND	ND ND	ND ND	ND ND	ND ND	ND ND	ND ND	ND ND	ND ND
Perchlorate	ug/l	6	P	ND	ND	ND	ND	ND	ND	ND	ND	ND	ND	ND	0.53
MCL: Maximum Contaminant Laval	ug/I	U	Г	מא	Is MCI (P):		(S): Secondari	MCI (N): 1	ND	al (ND): Not	עוא	ND	ND	עאו	0.55

Page 8 of 30

Part	Constituents							rage (		Down	ney #1					
Control Municipals	Constituents	Juits	<b>VCL</b>	lype												
Calcala Same	General Minerals		Z		03/04/11	09/20/11	03/04/11	09/20/11	03/04/11	09/20/11	03/04/11	09/20/11	03/04/11	09/20/11	03/04/11	09/20/11
Alace Same	Total Dissolved Solid (TDS)	mg/l	1000	S	220	210	400	390	520	500	590	610	440	450	920	990
Marchael Carlot   Marchael   Ma		_														
Negroen From Lick PANS		_														
Triendom		_														
Abs.		_														
Roce	•		3	3												
Biothorness   BiOCL calculated   mg	- ·		1	N												
Column Food		_														
Members   Memb	Calcium, Total, ICAP	mg/l			42	38	82	75	100	94	99	98	93	85	180	170
Checked	Carbonate as CO3, Calculated	mg/l			ND											
Records of OLI, Coloidand   mgt   2   P   0.32   0.32   0.32   0.28   0.39   0.31   0.39   0.39   0.41   0.33   0.32   0.32   0.31	Hardness (Total, as CaCO3)	mg/l														
Langelint Floor Level		_	2	P												
Magnetime   Tool, EACH   None																
Moneyarry																
Nines Ninger Ng C			2	P												
Niele, Ningeles Pi, C. mgl 1   P ND	Nitrate-N by IC	_														
Softem Front, ICAP   mgl   1	· · · · · · · · · · · · · · · · · · ·	_														
Selfier	Potassium, Total, ICAP	_			2.9	2.7	3.6	3.2	3.4	3.2	4.4	4.3	3.7	3.3	6.1	5.4
Surfacement mgr 1 0.5 8 ND	Sodium, Total, ICAP	mg/l														
From Names, Norme N. C.ALC.   mg/1   10   P   ND   ND   ND   2.1   2.1   3.3   3.3   3.3   1.6   1.6   ND   ND   ND   ND   ND   ND   ND   N	Sulfate	_														
Trial Opening Carbon   mg7	Surfactants	_														
Carbon Doxishe	,		10	Р												
General Physical Properties		_														
Approach   ACU   15   S   ND   ND   ND   ND   ND   ND   ND		IIIg/1			4	3.3	3	4	0	4.0	0.9	7.0	1.9	0.4	21	17
Labpit		ACU	15	S	ND	3	ND									
Odder   TON   3   S   1   1   ND   1   1   1   1   1   1   2   ND   6				-												
Performance	Odor	TON	3	S				1	1			1				1
Specific Conductance   unthocar   1600   S   ND   ND   ND   ND   ND   ND   ND	pH of CaCO3 saturation(25C)	Units			7.5	7.6	7.2	7.3	7.1	7.2	7.1	7.1	7.1	7.1	6.6	6.6
Metals	pH of CaCO3 saturation(60C)				7.1	7.1	6.8	6.8	6.7	6.7	6.6	6.6	6.6	6.7	6.1	6.1
Alaminamy, Todal, ICAPMS   gg1   1000   P   ND   ND   ND   ND   ND   ND   ND	_	umho/cm	1600	S	ND											
Aminony, Total, ICAPMS   ug1   60   P   ND   ND   ND   ND   ND   ND   ND		ı							l			l	l			l
Ascenic Total, ICAPMS		·														
Barium, Total, ICAPMS   ug1   1000   P   94   99   160   180   130   140   99   96   220   240   66   69	•	_														
Beryllium, Total, ICAPMS		_														
Cadmium, Total, ICAP/MS   ug/l   15   P   ND   ND   ND   ND   ND   ND   ND		_														
Copper, Total, ICAPMS	•	_														
Chromium, Total, ICAPMS		_														
Hexavalent Chromium		_														
Lead, Total, ICAPMS			30													
Nickel, Total, ICAPMS		_	15	P												
Selenium, Total, ICAP/MS																
Silver, Total, ICAPMS	Selenium, Total, ICAP/MS										1					
Thallium, Total, ICAP/MS	Silver, Total, ICAP/MS	_														
Volatile Organic Compounds	Thallium, Total, ICAP/MS	_									ND					
Trichloroethylene (TCE)	Zinc, Total, ICAP/MS	ug/l	5000	S	ND											
Tetrachloroethylene (PCE) ug/l 5 P ND	Volatile Organic Compounds															
1,1-Dichloroethylene         ug/l         6         P         ND         ND <td>Trichloroethylene (TCE)</td> <td>ug/l</td> <td>5</td> <td></td> <td>ND</td> <td>ND</td> <td>ND</td> <td>ND</td> <td>ND</td> <td>ND</td> <td>ND</td> <td>ND</td> <td>0.58</td> <td>0.54</td> <td>ND</td> <td>ND</td>	Trichloroethylene (TCE)	ug/l	5		ND	0.58	0.54	ND	ND							
cis-1,2-Dichloroethylene         ug/l         6         P         ND         N	Tetrachloroethylene (PCE)	_														ND
Tans-1,2-Dichloroethylene	1,1-Dichloroethylene	_														
Chloroform (Trichloromethane)   Ug/l	cis-1,2-Dichloroethylene	_														
Carbon Tetrachloride         ug/l         0.5         P         ND         ND<	,	_	10	P												
1,1-Dichloroethane         ug/l         5         P         ND	Chloroform (Trichloromethane)	_														
1,2-Dichloroethane         ug/l         0.5         P         ND         ND <td></td> <td>_</td> <td></td>		_														
Fluorotrichloromethane-Freon11 ug/l 150 P ND		_														
Freon 113		_									1					
Sopropylbenzene		_														
Dichlorodifluoromethane		_														
Magnetic   Magnetic		_														
Methylene Chloride         ug/l         5         P         ND         ND <td></td> <td>_</td> <td></td>		_														
Toluene		_														
Ethylbenzene         ug/l         300         N         ND		_														
Benzene   ug/l   1   P   ND   ND   ND   ND   ND   ND   ND		_														
MTBE ug/l 13 P ND		_														
	MTBE	_														
- cromorate   ug/1   0   1   0   1   0   2   2   2   2   2   2   2   1   ND   ND   ND   ND   ND   ND   ND	Perchlorate	ug/l	6	P	ND	ND	4.2	3.5	2.6	2.6	ND	ND	ND	ND	ND	ND

Page 9 of 30

						rage 9 01		n Dank #	1		
Constituents	×	Т	9	Zor	ne 1		Huntingto		ne 3	701	ne 4
	Units	MCL	Type	05/19/11	09/25/11	05/19/11	09/25/11	05/19/11	09/25/11	05/19/11	09/25/11
General Minerals		4000		250	250	2.00	250	T 400	<b>500</b>		<b>500</b>
Total Dissolved Solid (TDS) Cation Sum	mg/l meq/l	1000	S	6.2	370 5.9	360 6	370 5.9	690 10	730 11	770 12	790 13
Anion Sum	meq/l			5.8	6	6.1	6	11	11	13	13
Iron, Total, ICAP	mg/l	0.30	S	0.22	ND	ND	0.26	ND	ND	ND	ND
Manganese, Total, ICAP/MS	ug/l	50	S	44	ND	ND	48	3.4	3.1	ND	ND
Turbidity	NTU	5	S	1.9	0.26	0.72	1.8	0.13	0.34	0.26	0.53
Alkalinity	mg/l			160	180	180	170	250	250	340	330
Boron	mg/l	1	N	0.14	0.13	0.14	0.13	0.18	0.19	0.17	0.18
Bicarbonate as HCO3,calculated Calcium, Total, ICAP	mg/l mg/l			190 62	220 58	220 59	210 59	310 110	300 110	410 140	410 140
Carbonate as CO3, Calculated	mg/l			2.1	ND	2.2	ND	2.5	ND	4	2.5
Hardness (Total, as CaCO3)	mg/l			220	200	210	210	390	410	490	500
Chloride	mg/l	500	S	23	22	22	22	89	85	78	77
Fluoride	mg/l	2	P	0.51	0.44	0.46	0.5	0.36	0.35	0.36	0.37
Hydroxide as OH, Calculated	mg/l			ND	ND	ND	ND	ND	ND	ND	ND
Langelier Index - 25 degree	None			0.85	0.58	0.86	0.38	1.2	1.1	1.5	1.3
Magnesium, Total, ICAP Mercury	None ug/l	2	P	15 ND	14 ND	15 ND	15 ND	29 ND	30 ND	35 ND	36 ND
Nitrate-N by IC	mg/l	10	P	ND ND	ND ND	ND ND	ND ND	3.1	2.9	4.4	4.3
Nitrite, Nitrogen by IC	mg/l	1	P	ND	ND	ND	ND	ND	ND	ND	ND
Potassium, Total, ICAP	mg/l			3.3	3.1	3.3	3.1	4.3	4.3	4.8	4.8
Sodium, Total, ICAP	mg/l			40	39	41	38	56	57	59	60
Sulfate	mg/l	500	S	91	84	85	90	160	160	170	170
Surfactants	mg/l	0.5	S	ND	ND	ND	ND	0.94	0.92	ND	ND
Total Nitrate, Nitrite-N, CALC Total Organic Carbon	mg/l	10	P	ND ND	ND ND	ND ND	ND ND	3.1 4.4	2.9 4.6	4.4 0.48	4.3 0.61
Carbon Dioxide	mg/l mg/l			ND ND	4.3	2.4	6.6	4.4	5.2	4.6	7.1
General Physical Properties	mg/1			ND	4.5	2.4	0.0	4.1	3.2	4.0	7.1
Apparent Color	ACU	15	S	5	ND	ND	5	ND	ND	ND	ND
Lab pH	Units			8.2	7.9	8.2	7.7	8.1	8	8.2	8
Odor	TON	3	S	1	3	ND	2	1	2	2	2
pH of CaCO3 saturation(25C)	Units			7.4	7.3	7.3	7.3	6.9	6.9	6.7	6.7
pH of CaCO3 saturation(60C)	Units	1.000		6.9	6.9	6.9	6.9	6.5	6.4	6.2	6.2
Specific Conductance  Metals	umho/cm	1000	S	0.22	ND	ND	0.26	ND	ND	ND	ND
Aluminum, Total, ICAP/MS	ug/l	1000	P	ND	ND	ND	ND	ND	ND	ND	ND
Antimony, Total, ICAP/MS	ug/l	6	P	ND	ND	ND	ND	ND	ND	ND	ND
Arsenic, Total, ICAP/MS	ug/l	10	P	ND	ND	ND	ND	ND	ND	ND	ND
Barium, Total, ICAP/MS	ug/l	1000	P	63	46	41	62	140	130	100	100
Beryllium, Total, ICAP/MS	ug/l	4	P	ND	ND	ND	ND	ND	ND	ND	ND
Cadmium, Total, ICAP/MS	ug/l	5	P	ND	ND	ND	ND	ND	ND	ND	ND
Copper, Total, ICAP/MS	ug/l	1300	P	ND	ND	ND	ND	ND	ND	ND	ND
Chromium, Total, ICAP/MS	ug/l	50	P	ND	ND	1.4	ND	1.1	1	2.4	2.6
Hexavalent Chromium	ug/l			ND	0.71	0.66	ND	0.22	0.24	2.0	2.0
Lead, Total, ICAP/MS	ug/l	15	P	ND ND	ND	ND	ND	ND ND	ND ND	ND ND	ND
Nickel, Total, ICAP/MS Selenium, Total, ICAP/MS	ug/l ug/l	100 50	P P	ND ND	ND ND	ND ND	ND ND	ND ND	ND ND	ND ND	ND ND
Silver, Total, ICAP/MS	ug/l ug/l	100	S	ND ND	ND ND	ND ND	ND ND	ND ND	ND ND	ND ND	ND ND
Thallium, Total, ICAP/MS	ug/l	2	P	ND	ND	ND	ND	ND	ND	ND	ND
Zinc, Total, ICAP/MS	ug/l	5000	S	ND	ND	ND	ND	ND	ND	ND	ND
Volatile Organic Compounds											
Trichloroethylene (TCE)	ug/l	5	P	ND	ND	ND	ND	10	11	ND	ND
Tetrachloroethylene (PCE)	ug/l	5	P	ND	ND	ND	ND	ND	ND	0.52	0.55
1,1-Dichloroethylene	ug/l	6	P	ND	ND	ND	ND	0.55	0.52	ND	ND
cis-1,2-Dichloroethylene	ug/l	6	P	ND	ND	ND	ND	0.73	0.78	ND	ND
trans-1,2-Dichloroethylene	ug/l	10	P	ND	ND	ND	ND	ND	ND	ND	ND
Chloroform (Trichloromethane)	ug/l	0.5	P	ND ND	ND	ND	ND	ND ND	ND ND	ND ND	ND
Carbon Tetrachloride 1,1-Dichloroethane	ug/l ug/l	0.5	P P	ND ND	ND ND	ND ND	ND ND	ND ND	ND ND	ND ND	ND ND
1,2-Dichloroethane	ug/l ug/l	0.5	P	ND ND	ND ND	ND ND	ND ND	3.8	4.5	0.68	ND ND
Fluorotrichloromethane-Freon11	ug/l	150	P	ND	ND	ND	ND	ND	ND	ND	ND
Freon 113	ug/l	1200	P	ND	ND	ND	ND	ND	ND	ND	ND
Isopropylbenzene	ug/l	770	N	ND	ND	ND	ND	ND	ND	ND	ND
Dichlorodifluoromethane	ug/l	1000	N	ND	ND	ND	ND	ND	ND	ND	ND
m,p-Xylenes	ug/l	1750	P	ND	ND	ND	ND	ND	ND	ND	ND
Methylene Chloride	ug/l	5	P	ND	ND	ND	ND	ND	ND	ND	ND
Toluene	ug/l	150	P	ND	ND	ND	ND	ND	ND	ND	ND
Ethylbenzene	ug/l	300	N	ND	ND	ND	ND	ND	ND	ND	ND
Benzene	ug/l	1	P	ND	ND	ND	ND	ND	ND	ND	ND
MTBE	ug/l	13	P	ND	ND	ND	ND	ND	ND	ND	ND
Perchlorate	ug/l	6	P	ND	ND	ND	ND	3.7	4.7	2.2	1.9

Page 10 of 30

						Inglos	ood #2		
Constituents	ys.	د	a	Zoi	no 1		one 2	700	ne 3
	Units	MCL	Туре	04/27/11	09/13/11	04/27/11	09/13/11	04/27/11	09/13/11
General Minerals					.=	1	1		
Total Dissolved Solid (TDS) Cation Sum	mg/l meq/l	1000	S	<b>1600</b> 30	1700 27	1500 27	1500 25	250 4.4	320 5.3
Anion Sum	meq/l			29	29	27	26	4.5	5.4
Iron, Total, ICAP	mg/l	0.30	S	0.67	0.6	0.44	0.42	0.14	0.12
Manganese, Total, ICAP/MS	ug/l	50	S	26	26	22	32	64	60
Turbidity	NTU	5	S	3.3 1400	3.2 1400	8 1300	18 1300	2.2 200	0.34 240
Alkalinity Boron	mg/l mg/l	1	N	3.9	3.8	3.4	3.2	0.2	0.22
Bicarbonate as HCO3,calculated	mg/l			1700	1700	1600	1600	240	290
Calcium, Total, ICAP	mg/l			18	17	12	16	30	36
Carbonate as CO3, Calculated	mg/l			22	18	26	15	ND	2
Hardness (Total, as CaCO3) Chloride	mg/l mg/l	500	S	120 32	110 32	72 19	85 30	100 16	130 18
Fluoride	mg/l	2	P	0.54	0.55	0.3	0.29	0.29	0.26
Hydroxide as OH, Calculated	mg/l			ND	ND	ND	ND	ND	ND
Langelier Index - 25 degree	None			1.3	1.2	1.2	1.1	-0.018	0.6
Magnesium, Total, ICAP	None	_	Г	19	17 ND	10	11	6.5	9.7
Mercury Nitrate-N by IC	ug/l mg/l	10	P P	ND ND	ND ND	ND ND	ND ND	ND ND	ND ND
Nitrite, Nitrogen by IC	mg/l	10	P	ND ND	ND ND	ND	ND ND	ND ND	ND
Potassium, Total, ICAP	mg/l			26	26	19	18	4.1	5.4
Sodium, Total, ICAP	mg/l			620	560	570	540	51	60
Sulfate	mg/l	500	S	ND	ND	ND	ND	4.4	ND
Surfactants Total Nitrate, Nitrite-N, CALC	mg/l mg/l	0.5	S P	ND ND	ND ND	ND ND	ND ND	ND ND	ND ND
Total Organic Carbon	mg/l	10	•	40	43	24	23	3.2	1.5
Carbon Dioxide	mg/l			14	18	10	17	11	4.5
General Physical Properties						ı			
Apparent Color	ACU	15	S	350	400	200	200	20	15
Lab pH Odor	Units TON	3	S	8.3 <b>8</b>	8.2	8.4 <b>8</b>	8.2 3	7.6 <b>3</b>	8
pH of CaCO3 saturation(25C)	Units			7	7	7.2	7	7.6	7.4
pH of CaCO3 saturation(60C)	Units			6.5	6.5	6.7	6.6	7.1	7
Specific Conductance	umho/cm	1600	S	0.67	0.6	0.44	0.42	0.14	0.12
Metals		1000	D	20	NID	42	22	ND	ND
Aluminum, Total, ICAP/MS Antimony, Total, ICAP/MS	ug/l ug/l	1000	P P	20 ND	ND ND	43 ND	22 ND	ND ND	ND ND
Arsenic, Total, ICAP/MS	ug/l	10	P	1.4	ND	ND	ND	ND	ND
Barium, Total, ICAP/MS	ug/l	1000	P	40	45	22	26	21	22
Beryllium, Total, ICAP/MS	ug/l	4	P	ND	ND	ND	ND	ND	ND
Cadmium, Total, ICAP/MS	ug/l	5	P	ND	ND	ND	ND	ND	ND
Copper, Total, ICAP/MS	ug/l	1300	P	ND	ND	ND	ND	ND	ND
Chromium, Total, ICAP/MS Hexavalent Chromium	ma/l			1.8					
Lead, Total, ICAP/MS	ug/l	50	P		1.2	1.2	ND ND	ND ND	ND
DAME TOME IN APPINIS	ug/l			ND	0.03	ND	ND	ND	ND
Nickel, Total, ICAP/MS		15 100	P						
	ug/l ug/l	15	P	ND ND	0.03 ND	ND ND	ND ND	ND ND	ND ND
Nickel, Total, ICAP/MS Selenium, Total, ICAP/MS Silver, Total, ICAP/MS	ug/l ug/l ug/l ug/l ug/l	15 100 50 100	P P P	ND ND ND ND ND	0.03 ND ND ND ND	ND ND ND ND ND	ND ND ND ND ND	ND ND ND ND	ND ND ND ND ND ND
Nickel, Total, ICAP/MS Selenium, Total, ICAP/MS Silver, Total, ICAP/MS Thallium, Total, ICAP/MS	ug/l ug/l ug/l ug/l ug/l ug/l ug/l	15 100 50 100 2	P P P S	ND ND ND ND ND ND ND ND	0.03 ND ND ND ND ND	ND ND ND ND ND ND ND ND	ND ND ND ND ND ND ND	ND ND ND ND ND ND ND ND	ND ND ND ND ND ND ND ND
Nickel, Total, ICAP/MS Selenium, Total, ICAP/MS Silver, Total, ICAP/MS Thallium, Total, ICAP/MS Zinc, Total, ICAP/MS	ug/l ug/l ug/l ug/l ug/l	15 100 50 100	P P P	ND ND ND ND ND	0.03 ND ND ND ND	ND ND ND ND ND	ND ND ND ND ND	ND ND ND ND	ND ND ND ND ND ND
Nickel, Total, ICAP/MS Selenium, Total, ICAP/MS Silver, Total, ICAP/MS Thallium, Total, ICAP/MS Zinc, Total, ICAP/MS Volatile Organic Compounds	ug/l ug/l ug/l ug/l ug/l ug/l ug/l ug/l	15 100 50 100 2 5000	P P S P S	ND	0.03  ND  ND  ND  ND  ND  ND  ND  ND  ND	ND	ND	ND	ND
Nickel, Total, ICAP/MS Selenium, Total, ICAP/MS Silver, Total, ICAP/MS Thallium, Total, ICAP/MS Zinc, Total, ICAP/MS Volatile Organic Compounds Trichloroethylene (TCE)	ug/l ug/l ug/l ug/l ug/l ug/l ug/l ug/l	15 100 50 100 2 5000	P P P S	ND ND ND ND ND ND ND ND	0.03 ND ND ND ND ND	ND ND ND ND ND ND ND ND	ND ND ND ND ND ND ND	ND N	ND N
Nickel, Total, ICAP/MS Selenium, Total, ICAP/MS Silver, Total, ICAP/MS Thallium, Total, ICAP/MS Zinc, Total, ICAP/MS Volatile Organic Compounds	ug/l ug/l ug/l ug/l ug/l ug/l ug/l ug/l	15 100 50 100 2 5000	P P P S P S	ND	0.03 ND	ND	ND	ND	ND
Nickel, Total, ICAP/MS Selenium, Total, ICAP/MS Silver, Total, ICAP/MS Thallium, Total, ICAP/MS Zinc, Total, ICAP/MS Volatile Organic Compounds Trichloroethylene (TCE) Tetrachloroethylene (PCE)	ug/l ug/l ug/l ug/l ug/l ug/l ug/l ug/l	15 100 50 100 2 5000	P P P S P S P S	ND N	0.03 ND	ND N	ND N	ND N	ND
Nickel, Total, ICAP/MS Selenium, Total, ICAP/MS Silver, Total, ICAP/MS Thallium, Total, ICAP/MS Zinc, Total, ICAP/MS Zinc, Total, ICAP/MS Volatile Organic Compounds Trichloroethylene (TCE) Tetrachloroethylene (PCE) 1,1-Dichloroethylene cis-1,2-Dichloroethylene trans-1,2-Dichloroethylene	ug/l ug/l ug/l ug/l ug/l ug/l ug/l ug/l	15 100 50 100 2 5000	P P P S P S P P P	ND N	0.03 ND	ND N	ND N	ND N	ND N
Nickel, Total, ICAP/MS Selenium, Total, ICAP/MS Silver, Total, ICAP/MS Thallium, Total, ICAP/MS Zinc, Total, ICAP/MS Zinc, Total, ICAP/MS Zinc, Total, ICAP/MS Trichloroethylene (TCE) Tetrachloroethylene (PCE) 1,1-Dichloroethylene cis-1,2-Dichloroethylene trans-1,2-Dichloroethylene Chloroform (Trichloromethane)	ug/l ug/l ug/l ug/l ug/l ug/l ug/l ug/l	15 100 50 100 2 5000 5 5 6 6 10	P P P S P S P P P P P	ND N	0.03  ND  ND  ND  ND  ND  ND  ND  ND  ND  N	ND N	ND N	ND N	ND N
Nickel, Total, ICAP/MS Selenium, Total, ICAP/MS Silver, Total, ICAP/MS Silver, Total, ICAP/MS Thallium, Total, ICAP/MS Zinc, Total, ICAP/MS Zinc, Total, ICAP/MS Volatile Organic Compounds Trichloroethylene (TCE) 1,1-Dichloroethylene cis-1,2-Dichloroethylene trans-1,2-Dichloroethylene Chloroform (Trichloromethane) Carbon Tetrachloride	ug/l ug/l ug/l ug/l ug/l ug/l ug/l ug/l	15 100 50 100 2 5000 5 5 6 6 10	P P P S S P P P P P P P P P	ND N	0.03  ND  ND  ND  ND  ND  ND  ND  ND  ND  N	ND N	ND N	ND N	ND N
Nickel, Total, ICAP/MS Selenium, Total, ICAP/MS Silver, Total, ICAP/MS Silver, Total, ICAP/MS Thallium, Total, ICAP/MS Zinc, Total, ICAP/MS Zinc, Total, ICAP/MS Volatile Organic Compounds Trichloroethylene (TCE) 1,1-Dichloroethylene cis-1,2-Dichloroethylene trans-1,2-Dichloroethylene Chloroform (Trichloromethane) Carbon Tetrachloride 1,1-Dichloroethylene	ug/l ug/l ug/l ug/l ug/l ug/l ug/l ug/l	15 100 50 100 2 5000 5 5 6 6 10	P P P S P S P P P P P P P P	ND N	0.03 ND	ND N	ND N	ND N	ND N
Nickel, Total, ICAP/MS Selenium, Total, ICAP/MS Silver, Total, ICAP/MS Silver, Total, ICAP/MS Thallium, Total, ICAP/MS Zinc, Total, ICAP/MS Zinc, Total, ICAP/MS Zinc, Total, ICAP/MS Trichloroethylene (TCE) Tetrachloroethylene (PCE) 1,1-Dichloroethylene trans-1,2-Dichloroethylene Chloroform (Trichloromethane) Carbon Tetrachloride 1,1-Dichloroethylene 1,2-Dichloroethylene	ug/l ug/l ug/l ug/l ug/l ug/l ug/l ug/l	15 100 50 100 2 5000 5 5 6 6 6 10 0.5 5 0.5	P P P S S P P P P P P P P P	ND N	0.03  ND  ND  ND  ND  ND  ND  ND  ND  ND  N	ND N	ND N	ND N	ND N
Nickel, Total, ICAP/MS Selenium, Total, ICAP/MS Silver, Total, ICAP/MS Silver, Total, ICAP/MS Thallium, Total, ICAP/MS Zinc, Total, ICAP/MS Zinc, Total, ICAP/MS Volatile Organic Compounds Trichloroethylene (TCE) 1,1-Dichloroethylene cis-1,2-Dichloroethylene trans-1,2-Dichloroethylene Chloroform (Trichloromethane) Carbon Tetrachloride 1,1-Dichloroethylene	ug/l ug/l ug/l ug/l ug/l ug/l ug/l ug/l	15 100 50 100 2 5000 5 5 6 6 10	P P P S S P P P P P P P P P	ND N	0.03 ND	ND N	ND N	ND N	ND N
Nickel, Total, ICAP/MS Selenium, Total, ICAP/MS Silver, Total, ICAP/MS Thallium, Total, ICAP/MS Zinc, Total, ICAP/MS Trichloroethylene (TCE) Tetrachloroethylene (PCE) 1,1-Dichloroethylene cis-1,2-Dichloroethylene trans-1,2-Dichloroethylene Chloroform (Trichloromethane) Carbon Tetrachloride 1,1-Dichloroethane 1,2-Dichloroethane I,2-Dichloroethane I,2-Dichloroethane I,2-Dichloroethane I,2-Dichloroethane I,2-Dichloroethane I,2-Dichloroethane	ug/l ug/l ug/l ug/l ug/l ug/l ug/l ug/l	15 100 50 100 2 5000 5 5 6 6 10 0.5 5 0.5	P P P S P S P P P P P P P P P	ND N	0.03 ND	ND N	ND N	ND N	ND N
Nickel, Total, ICAP/MS Selenium, Total, ICAP/MS Silver, Total, ICAP/MS Thallium, Total, ICAP/MS Zinc, ICAP/MS Zinc	ug/l ug/l ug/l ug/l ug/l ug/l ug/l ug/l	15 100 50 100 2 5000 5 5 6 6 10 0.5 5 0.5 150 1200 770 1000	P P P P S S P P P P P P P N N	ND N	0.03 ND	ND N	ND N	ND N	ND N
Nickel, Total, ICAP/MS Selenium, Total, ICAP/MS Silver, Total, ICAP/MS Thallium, Total, ICAP/MS Zinc, Total, ICAP/MS Zinc, Total, ICAP/MS Zinc, Total, ICAP/MS Zinc, Total, ICAP/MS Volatile Organic Compounds Trichloroethylene (TCE) Tetrachloroethylene (PCE) 1,1-Dichloroethylene trans-1,2-Dichloroethylene trans-1,2-Dichloroethylene Chloroform (Trichloromethane) Carbon Tetrachloride 1,1-Dichloroethane 1,2-Dichloroethane Fluorotrichloromethane-Freon11 Freon 113 Isopropylbenzene Dichlorodifluoromethane m,p-Xylenes	ug/l ug/l ug/l ug/l ug/l ug/l ug/l ug/l	15 100 50 100 2 5000 5 5 6 6 10 0.5 5 0.5 150 1200 770 1000 1750	P P P P S S P P P P P P P N N P	ND N	0.03 ND	ND N	ND N	ND N	ND N
Nickel, Total, ICAP/MS Selenium, Total, ICAP/MS Silver, Total, ICAP/MS Thallium, Total, ICAP/MS Zinc, Total, ICAP/MS Volatile Organic Compounds Trichloroethylene (PCE) 1,1-Dichloroethylene cis-1,2-Dichloroethylene trans-1,2-Dichloroethylene Chloroform (Trichloromethane) Carbon Tetrachloride 1,1-Dichloroethane 1,2-Dichloroethane 1,2-Dichloroethane 1,2-Dichloromethane-Freon11 Freon 113 Isopropylbenzene Dichlorodifluoromethane m.p-Xylenes Methylene Chloride	ug/l ug/l ug/l ug/l ug/l ug/l ug/l ug/l	15 100 50 100 2 5000 5 5 6 6 10 0.5 5 0.5 150 1200 770 1000 1750 5	P P P S P S P P P P P P P P P P P P P P	ND N	0.03	ND N	ND N	ND N	ND
Nickel, Total, ICAP/MS Selenium, Total, ICAP/MS Silver, Total, ICAP/MS Thallium, Total, ICAP/MS Zinc, Total, ICAP/MS Zinc, Total, ICAP/MS Zinc, Total, ICAP/MS Zinc, Total, ICAP/MS Trichloroethylene (TCE) Tetrachloroethylene (PCE) 1,1-Dichloroethylene cis-1,2-Dichloroethylene trans-1,2-Dichloroethylene Carbon Tetrachloride 1,1-Dichloroethane 1,2-Dichloroethane 1,2-Dichloroethane 1,2-Dichloroethane 1,2-Dichloroethane 1,2-Dichloroethane 1,2-Dichloroethane 1,2-Dichloroethane 1,2-Dichloroethane 1,2-Dichloroethane Milliam Isopropylbenzene Dichlorodifluoromethane m.p-Xylenes Methylene Chloride Toluene	ug/l ug/l ug/l ug/l ug/l ug/l ug/l ug/l	15 100 50 100 2 5000 5 5 6 6 10 0.5 5 0.5 150 1000 770 1000 1750 5	P P P S P S P P P P P P P P P P P P P P	ND N	0.03 ND	ND N	ND N	ND N	ND N
Nickel, Total, ICAP/MS Selenium, Total, ICAP/MS Silver, Total, ICAP/MS Thallium, Total, ICAP/MS Thallium, Total, ICAP/MS Zinc, Total, ICAP/MS Zinc, Total, ICAP/MS Zinc, Total, ICAP/MS Volatile Organic Compounds Trichloroethylene (TCE) 1,1-Dichloroethylene cis-1,2-Dichloroethylene trans-1,2-Dichloroethylene Chloroform (Trichloromethane) 1,2-Dichloroethane 1,2-Dichloroethane 1,2-Dichloroethane Fluorotrichloromethane-Freon11 Freon 113 Isopropylbenzene Dichlorodifluoromethane m,p-Xylenes Methylene Chloride Toluene Ethylbenzene	ug/l ug/l ug/l ug/l ug/l ug/l ug/l ug/l	15 100 50 100 2 5000 5 5 6 6 10 0.5 5 0.5 150 1200 770 1000 1750 5	P P P S P S P P P P P P P P P P P P P P	ND N	0.03	ND N	ND N	ND N	ND N
Nickel, Total, ICAP/MS Selenium, Total, ICAP/MS Silver, Total, ICAP/MS Thallium, Total, ICAP/MS Zinc, Total, ICAP/MS Zinc, Total, ICAP/MS Zinc, Total, ICAP/MS Zinc, Total, ICAP/MS Trichloroethylene (TCE) Tetrachloroethylene (PCE) 1,1-Dichloroethylene cis-1,2-Dichloroethylene trans-1,2-Dichloroethylene Carbon Tetrachloride 1,1-Dichloroethane 1,2-Dichloroethane 1,2-Dichloroethane 1,2-Dichloroethane 1,2-Dichloroethane 1,2-Dichloroethane 1,2-Dichloroethane 1,2-Dichloroethane 1,2-Dichloroethane 1,2-Dichloroethane Milliam Isopropylbenzene Dichlorodifluoromethane m.p-Xylenes Methylene Chloride Toluene	ug/l ug/l ug/l ug/l ug/l ug/l ug/l ug/l	15 100 50 100 2 5000 5 5 6 6 10 0.5 5 0.5 150 1200 1750 5 150 300	P P P P S S P P P P P P P P P P N N P P N N P P P P N N P	ND N	0.03 ND	ND N	ND N	ND N	ND N

Page 11 of 30

Constituents							rage 1		Lakew	ood #2	1_				
Constituents	Units	MCL	Type	Zor 05/06/11	ne 1 09/22/11	Zor 05/06/11	ne 2 09/22/11	Zor 05/06/11	ne 3 09/22/11	Zoi 05/06/11	ne 4 09/22/11	Zo 05/06/11	ne 5 09/22/11	Zor 05/06/11	ne 6 09/22/11
General Minerals		A		03/00/11	07/22/11	03/00/11	0)/22/11	03/00/11	07/22/11	03/00/11	07/22/11	03/00/11	07/22/11	03/00/11	07/22/11
Total Dissolved Solid (TDS)	mg/l	1000	S	160	180	170	180	190	220	250	250	230	240	440	440
Cation Sum	meq/l			2.8	2.7	3.1	3.3	3.7	3.6	4.2	4.5	4	4	7	7
Anion Sum	meq/l			2.8	2.8	3.3	3.2	3.8	3.6	4.4	4.5	4.2	4.1	7.3	7.1
Iron, Total, ICAP	mg/l	0.30	S	ND	ND	ND	ND	ND	0.022	0.055	0.064	0.1	0.097	0.095	0.098
Manganese, Total, ICAP/MS	ug/l	50	S	5.7	5.2	18	18	24	25	89	90	54	55	260	250
Turbidity	NTU	5	S	0.18	0.43	0.33	0.69	0.26	0.58	0.21	0.84	0.2	0.28	0.61	0.44
Alkalinity	mg/l			99	94	140	130	160	150	170	170	180	170	210	200
Boron	mg/l	1	N	0.053	0.053	ND	ND	0.069	0.065	0.065	0.069	0.082	0.088	0.078	0.079
Bicarbonate as HCO3,calculated	mg/l			120	110	170	160	190	190	210	200	220	210	250	240
Calcium, Total, ICAP Carbonate as CO3, Calculated	mg/l			9.8	9.7 ND	30 ND	32 ND	38	38 ND	45	49 ND	44 ND	45 ND	90 ND	89 ND
Hardness (Total, as CaCO3)	mg/l mg/l			2.6	26	91	ND 96	120	ND 110	2.3	150	ND 150	150	260	ND 260
Chloride	mg/l	500	S	20	20	6.2	6.2	8.6	8.8	24	31	11	11	83	81
Fluoride	mg/l	2	P	0.45	0.45	0.27	0.27	0.3	0.31	0.28	0.3	0.49	0.48	0.2	0.21
Hydroxide as OH, Calculated	mg/l		÷	ND	ND	ND	ND	ND	ND	ND	ND	ND	ND	ND	ND
Langelier Index - 25 degree	None			0.16	-0.025	0.51	0.37	0.62	0.47	0.77	0.61	0.65	0.5	0.83	0.74
Magnesium, Total, ICAP	None			0.35	0.35	3.6	3.8	4.9	4.7	5.6	6	8.3	8.3	9.3	9.4
Mercury	ug/l	2	P	ND	ND	ND	ND	ND	ND	ND	ND	ND	ND	ND	ND
Nitrate-N by IC	mg/l	10	P	ND	ND	ND	ND	ND	ND	ND	ND	ND	ND	ND	ND
Nitrite, Nitrogen by IC	mg/l	1	P	ND	ND	ND	ND	ND	ND	ND	ND	ND	ND	ND	ND
Potassium, Total, ICAP	mg/l			ND	ND	2	2.1	2.3	2.2	2.6	2.7	2.5	2.5	3.7	3.7
Sodium, Total, ICAP	mg/l			52	51	29	31	30	29	32	34	24	23	37	38
Sulfate	mg/l	500	S	14	15	16	16	15	15	14	13	13	13	39	39
Surfactants	mg/l	0.5	S	ND	ND	ND	ND	ND	ND	ND	ND	ND	ND	0.081	0.084
Total Nitrate, Nitrite-N, CALC	mg/l	10	P	ND	ND	ND	ND	ND	ND	ND	ND	ND	ND	ND	ND
Total Organic Carbon	mg/l			0.88	1	ND	0.37	ND	0.43	0.47	0.63	ND	0.4	0.88	0.9
Carbon Dioxide	mg/l			ND	ND	ND	2.2	2	2.6	ND	3	2.8	3.7	5	5.5
General Physical Properties									ı		ı				
Apparent Color	ACU	15	S	15	15	3	ND	3	3	5	5	3	ND	3	ND
Lab pH	Units		-	8.5	8.4	8.2	8.1	8.2	8.1	8.2	8	8.1	8	7.9	7.8
Odor	TON	3	S	4	2	7.7	7.7	7.6	1 7.6	7.5	7.4	7.5	7.5	7.1	7.1
pH of CaCO3 saturation(25C) pH of CaCO3 saturation(60C)	Units			8.4 7.9	8.4	7.7	7.7	7.0	7.6 7.2	7.5	7.4	7.5	7.5	6.6	6.7
Specific Conductance	umho/cm	1600	S	ND	ND	ND	ND	ND	0.022	0.055	0.064	0.1	0.097	0.095	0.098
Metals	ummo/em	1000		ND	ND	ND	IND	ND	0.022	0.055	0.004	0.1	0.077	0.075	0.070
Aluminum, Total, ICAP/MS	ug/l	1000	P	ND	ND	ND	ND	ND	ND	ND	ND	ND	ND	ND	ND
Antimony, Total, ICAP/MS	ug/l	6	P	ND	ND	ND	ND	ND	ND	ND	ND	ND	ND	ND	ND
Arsenic, Total, ICAP/MS	ug/l	10	P	12	12	3.9	4.3	1.1	1	11	9.3	3.6	3.6	24	25
Barium, Total, ICAP/MS	ug/l	1000	P	17	17	23	23	30	30	140	160	110	120	270	260
Beryllium, Total, ICAP/MS	ug/l	4	P	ND	ND	ND	ND	ND	ND	ND	ND	ND	ND	ND	ND
Cadmium, Total, ICAP/MS	ug/l	5	P	ND	ND	ND	ND	ND	ND	ND	ND	ND	ND	ND	ND
Copper, Total, ICAP/MS	ug/l	1300	P	ND	ND	ND	ND	ND	ND	ND	ND	ND	ND	ND	ND
Chromium, Total, ICAP/MS	ug/l	50	P	ND	ND	ND	ND	ND	ND	ND	ND	ND	ND	1.2	ND
Hexavalent Chromium	ug/l			ND	0.03	ND	ND	ND	ND	ND	ND	ND	ND	ND	ND
Lead, Total, ICAP/MS	ug/l	15	P	ND	ND	ND	ND	ND	ND	ND	ND	ND	ND	ND	ND
Nickel, Total, ICAP/MS	ug/l	100	P	ND	ND	ND	ND	ND	ND	ND	ND	ND	ND	ND	ND
Selenium, Total, ICAP/MS	ug/l	50	P	ND	ND	ND	ND	ND	ND	ND	ND	ND	ND	ND	ND
Silver, Total, ICAP/MS	ug/l	100	S	ND	ND	ND	ND	ND	ND	ND	ND	ND	ND	ND	ND
Thallium, Total, ICAP/MS	ug/l	2	P	ND	ND	ND	ND	ND	ND	ND	ND	ND	ND	ND	ND
Zinc, Total, ICAP/MS	ug/l	5000	S	ND	ND	ND	ND	ND	ND	ND	ND	ND	ND	ND	ND
Volatile Organic Compounds	-5.														
Trichloroethylene (TCE)	ug/l	5	P	ND	ND	ND	ND	ND	ND	ND	ND	ND	ND	ND	ND
Tetrachloroethylene (PCE)	ug/l	5	P	ND	ND	ND	ND	ND	ND	ND	ND	ND	ND	ND	ND
1,1-Dichloroethylene	ug/l	6	P	ND	ND	ND	ND	ND	ND	ND	ND	ND	ND	ND	ND
cis-1,2-Dichloroethylene	ug/l	6	P	ND	ND	ND	ND	ND	ND	ND	ND	ND	ND	ND	ND
trans-1,2-Dichloroethylene	ug/l	10	P	ND	ND	ND	ND	ND	ND	ND	ND	ND	ND	ND	ND
Chloroform (Trichloromethane)	ug/l			ND	ND	ND	ND	ND	ND	ND	ND	ND	ND	ND	ND
Carbon Tetrachloride	ug/l	0.5	P	ND	ND	ND	ND	ND	ND	ND	ND	ND	ND	ND	ND
1,1-Dichloroethane	ug/l	5	P	ND	ND	ND	ND	ND	ND	ND	ND	ND	ND	ND	ND
1,2-Dichloroethane	ug/l	0.5	P	ND	ND	ND	ND	ND	ND	ND	ND	ND	ND	ND	ND
Fluorotrichloromethane-Freon11	ug/l	150	P	ND	ND	ND	ND	ND	ND	ND	ND	ND	ND	ND	ND
Freon 113	ug/l	1200	P	ND	ND	ND	ND	ND	ND	ND	ND	ND	ND	ND	ND
Isopropylbenzene	ug/l	770	N	ND	ND	ND	ND	ND	ND	ND	ND	ND	ND	ND	ND
Dichlorodifluoromethane	ug/l	1000	N	ND	ND	ND	ND	ND	ND	ND	ND	ND	ND	ND	ND
m,p-Xylenes	ug/l	1750	P	ND	ND	ND	ND	ND	ND	ND	ND	ND	ND	ND	ND
Methylene Chloride	ug/l	5	P	ND	ND	ND	ND	ND	ND ND	ND	ND ND	ND	ND	ND	ND
Toluene	ug/l	150	P	ND	ND	ND	ND	ND	ND	ND	ND	ND	ND	ND	ND
Ethylbenzene	ug/l	300	N	ND ND	ND ND	ND ND	ND	ND ND	ND ND	ND ND	ND ND	ND ND	ND ND	ND ND	ND ND
Benzene	ug/l	1	P	ND	ND	ND	ND	ND ND	ND ND	ND	ND ND	ND ND	ND	ND ND	ND
MTBE	ug/l	13	P	ND ND	ND ND	ND ND	ND	ND ND	ND ND	ND ND	ND ND	ND ND	ND ND	ND ND	ND
Perchlorate	ug/l	6	P	ND	ND	ND	ND	ND ND	ND ND	ND	ND ND	ND ND	ND	ND ND	ND
1 CICIIIOI atc	ug/I	U	Г	MD	MD	ND Primary MCI	ND	מא	ND	ND	מא	ND	ND	מאו	עמ

Page 12 of 30

Constituents							ge 12 01 30	LaMir	ada #1				
Constituents	Units	MCL	Type	Zor 05/02/11		Zor 05/02/11			ne 3	Zor		Zon 05/02/11	
General Minerals	נ	4	I	05/02/11	09/09/11	05/02/11	09/09/11	05/02/11	09/09/11	05/02/11	09/09/11	05/02/11	09/09/11
Total Dissolved Solid (TDS)	mg/l	1000	S	350	360	250	250	330	320	420	410	610	740
Cation Sum	meq/l			5.7	5.8	4.3	4.4	5.5	5.6	6.9	7.3	9.8	13
Anion Sum	meq/l			5.6	5.4	4.2	4.1	5.4	5.2	6.9	6.8	10	12
Iron, Total, ICAP	mg/l	0.30	S	ND									
Manganese, Total, ICAP/MS	ug/l	50	S	9.6	9.5	2.6	3.1	14	14	41	41	25	29
Turbidity Alkalinity	NTU	5	S	0.08	ND 150	0.09	0.076 140	0.12 180	0.059 170	0.14 200	0.056 190	0.17 190	0.15
Boron	mg/l mg/l	1	N	0.15	0.15	0.1	0.11	0.14	0.14	0.13	0.13	0.15	0.16
Bicarbonate as HCO3,calculated	mg/l	1	14	190	180	170	170	220	210	240	230	230	220
Calcium, Total, ICAP	mg/l			14	14	9.6	10	19	20	47	50	73	99
Carbonate as CO3, Calculated	mg/l			2.1	2.2	2.3	ND	ND	2.7	ND	2.9	ND	2
Hardness (Total, as CaCO3)	mg/l			49	50	30	31	72	74	190	200	290	400
Chloride	mg/l	500	S	24	22	15	14	17	17	40	41	130	190
Fluoride	mg/l	2	P	0.83	0.78	0.6	0.56	0.79	0.75	0.57	0.51	0.47	0.39
Hydroxide as OH, Calculated	mg/l			ND 0.21	ND 0.26	ND	ND 0.000	ND 0.22	ND 0.46	ND	ND	ND	ND
Langelier Index - 25 degree Magnesium, Total, ICAP	None			0.21	0.26	0.076	-0.099	0.23	0.46	0.36	0.91	0.55	1 26
Magnesium, Total, ICAP Mercury	None ug/l	2	P	3.2 ND	3.3 ND	1.4 ND	1.5 ND	6 ND	6.2 ND	18 ND	19 ND	26 ND	36 ND
Nitrate-N by IC	mg/l	10	P	ND ND	7.5	12							
Nitrite, Nitrogen by IC	mg/l	1	P	ND									
Potassium, Total, ICAP	mg/l			2.1	2.1	1.7	1.7	2.4	2.4	2.9	2.9	3.1	3.7
Sodium, Total, ICAP	mg/l			110	110	83	86	91	92	70	73	89	100
Sulfate	mg/l	500	S	88	86	47	46	61	63	88	87	95	94
Surfactants	mg/l	0.5	S	ND									
Total Nitrate, Nitrite-N, CALC	mg/l	10	P	ND	7.5	12							
Total Organic Carbon	mg/l			0.36	0.34	0.31	0.44	0.5	ND	ND	ND	0.37	0.38
Carbon Dioxide General Physical Properties	mg/l			ND	ND	ND	2.1	3.1	ND	6.8	ND	6.6	2.6
Apparent Color	ACU	15	S	ND	ND	ND	ND	3	3	ND	ND	ND	ND
Lab pH	Units	13	.,	8.2	8.3	8.3	8.1	8.1	8.3	7.8	8.3	7.8	8.1
Odor	TON	3	S	ND	3	ND	1	ND	2	ND	2	ND	2
pH of CaCO3 saturation(25C)	Units			8	8	8.2	8.2	7.8	7.8	7.4	7.4	7.2	7.1
pH of CaCO3 saturation(60C)	Units			7.6	7.6	7.8	7.8	7.4	7.4	7	6.9	6.8	6.6
Specific Conductance	umho/cm	1600	S	ND									
Metals								ı					
Aluminum, Total, ICAP/MS	ug/l	1000	P	ND									
Antimony, Total, ICAP/MS	ug/l	6	P	ND									
Arsenic, Total, ICAP/MS	ug/l	10	P	5.7	5.5	7.1	7.1	7.1	6.6	3.1	2.9	1.5	1.7
Barium, Total, ICAP/MS	ug/l	1000	P P	50	49	24 ND	24 ND	35 ND	36	43	43	65 ND	88 ND
Beryllium, Total, ICAP/MS Cadmium, Total, ICAP/MS	ug/l	5	P	ND ND									
Copper, Total, ICAP/MS	ug/l ug/l	1300	P	ND ND									
Chromium, Total, ICAP/MS	ug/l	50	P	ND	1.4	1.9							
Hexavalent Chromium	ug/l	30		ND	ND	ND	ND	TUD	ПЪ			1	1./
Lead, Total, ICAP/MS	ug/l				112			ND	ND	ND	ND	0.38	0.86
Nickel, Total, ICAP/MS		15	P	ND	ND	ND		ND ND	ND ND	ND ND	ND ND	0.38 ND	0.86 ND
Selenium, Total, ICAP/MS			P P			ND							
Silver, Total, ICAP/MS	ug/l ug/l	15 100 50	-	ND ND ND	ND ND ND								
	ug/l	100	P	ND	ND	ND ND							
Thallium, Total, ICAP/MS	ug/l ug/l	100 50	P P	ND ND	ND ND	ND ND ND	ND ND 7.6						
Thallium, Total, ICAP/MS Zinc, Total, ICAP/MS	ug/l ug/l ug/l	100 50 100	P P S	ND ND ND	ND ND ND	ND ND ND ND	ND ND ND	ND ND ND ND	ND ND ND	ND ND ND	ND ND ND ND	ND ND ND ND	ND ND 7.6 ND
, ,	ug/l ug/l ug/l ug/l	100 50 100 2	P P S P	ND ND ND ND	ND ND ND	ND ND ND ND ND ND	ND ND ND ND ND ND	ND ND ND ND	ND ND ND ND ND ND	ND ND 7.6 ND ND			
Zinc, Total, ICAP/MS Volatile Organic Compounds Trichloroethylene (TCE)	ug/l ug/l ug/l ug/l	100 50 100 2 5000	P P S P	ND ND ND ND	ND ND ND	ND ND ND ND ND ND	ND ND ND ND ND ND	ND ND ND ND	ND ND ND ND ND ND	ND ND 7.6 ND ND			
Zinc, Total, ICAP/MS  Volatile Organic Compounds  Trichloroethylene (TCE)  Tetrachloroethylene (PCE)	ug/l ug/l ug/l ug/l ug/l	100 50 100 2 5000 5	P P S P S	ND	ND	ND	ND	ND	ND	ND	ND	ND	ND ND 7.6 ND ND ND ND ND ND ND ND ND
Zinc, Total, ICAP/MS  Volatile Organic Compounds  Trichloroethylene (TCE)  Tetrachloroethylene (PCE)  1,1-Dichloroethylene	ug/l ug/l ug/l ug/l ug/l ug/l ug/l ug/l	100 50 100 2 5000 5 5 6	P P S P S P P P	ND N	ND N	ND N	ND N	ND N	ND N	ND N	ND N	ND N	ND ND 7.6 ND
Zinc, Total, ICAP/MS  Volatile Organic Compounds  Trichloroethylene (TCE)  Tetrachloroethylene (PCE)  1,1-Dichloroethylene  cis-1,2-Dichloroethylene	ug/l ug/l ug/l ug/l ug/l ug/l ug/l ug/l	100 50 100 2 5000 5 5 6 6	P P S P S P P P P	ND N	ND N	ND N	ND N	ND N	ND N	ND N	ND N	ND N	ND ND 7.6 ND
Zinc, Total, ICAP/MS  Volatile Organic Compounds  Trichloroethylene (TCE)  Tetrachloroethylene (PCE)  1,1-Dichloroethylene  cis-1,2-Dichloroethylene  trans-1,2-Dichloroethylene	ug/l ug/l ug/l ug/l ug/l ug/l ug/l ug/l	100 50 100 2 5000 5 5 6	P P S P S P P P	ND N	ND N	ND N	ND N	ND N	ND N	ND N	ND N	ND N	ND ND 7.6 ND
Zinc, Total, ICAP/MS  Volatile Organic Compounds  Trichloroethylene (TCE)  Tetrachloroethylene (PCE)  1,1-Dichloroethylene  cis-1,2-Dichloroethylene  trans-1,2-Dichloroethylene  Chloroform (Trichloromethane)	ug/l ug/l ug/l ug/l ug/l ug/l ug/l ug/l	100 50 100 2 5000 5 6 6 10	P P S P S P P P P P P	ND N	ND N	ND N	ND N	ND N	ND N	ND N	ND N	ND N	ND ND 7.6 ND
Zinc, Total, ICAP/MS  Volatile Organic Compounds  Trichloroethylene (TCE)  Tetrachloroethylene (PCE)  1,1-Dichloroethylene  cis-1,2-Dichloroethylene  trans-1,2-Dichloroethylene  Chloroform (Trichloromethane)  Carbon Tetrachloride	ug/l ug/l ug/l ug/l ug/l ug/l ug/l ug/l	50 100 2 5000 5 5 6 6 10	P P S P S P P P P P P P	ND N	ND N	ND N	ND N	ND N	ND N	ND N	ND N	ND N	ND ND 7.6 ND
Zinc, Total, ICAP/MS  Volatile Organic Compounds  Trichloroethylene (TCE)  Tetrachloroethylene (PCE)  1,1-Dichloroethylene  cis-1,2-Dichloroethylene  trans-1,2-Dichloroethylene  Chloroform (Trichloromethane)  Carbon Tetrachloride  1,1-Dichloroethane	ug/l ug/l ug/l ug/l ug/l ug/l ug/l ug/l	50 100 2 5000 5 5 6 6 10 0.5 5	P P S P S P P P P P P P P	ND N	ND N	ND N	ND N	ND N	ND N	ND N	ND N	ND N	ND ND 7.6 ND
Zinc, Total, ICAP/MS  Volatile Organic Compounds Trichloroethylene (TCE) Tetrachloroethylene (PCE) 1,1-Dichloroethylene cis-1,2-Dichloroethylene trans-1,2-Dichloroethylene Chloroform (Trichloromethane) Carbon Tetrachloride 1,1-Dichloroethane 1,2-Dichloroethane	ug/l ug/l ug/l ug/l ug/l ug/l ug/l ug/l	50 100 2 5000 5 5 6 6 10 0.5 5 0.5	P P S P S P P P P P P P P P	ND N	ND N	ND N	ND N	ND N	ND N	ND N	ND N	ND N	ND ND 7.6 ND
Zinc, Total, ICAP/MS  Volatile Organic Compounds Trichloroethylene (TCE) Tetrachloroethylene (PCE) 1,1-Dichloroethylene cis-1,2-Dichloroethylene trans-1,2-Dichloroethylene Chloroform (Trichloromethane) Carbon Tetrachloride 1,1-Dichloroethane 1,2-Dichloroethane Fluorotrichloromethane-Freon11	ug/l ug/l ug/l ug/l ug/l ug/l ug/l ug/l	50 100 2 5000 5 5 6 6 6 10 0.5 5 5 5 6	P P S P S P P P P P P P P P P P P P P	ND N	ND N	ND N	ND N	ND N	ND N	ND N	ND N	ND N	ND ND 7.6 ND
Zinc, Total, ICAP/MS  Volatile Organic Compounds Trichloroethylene (TCE) Tetrachloroethylene (PCE) 1,1-Dichloroethylene cis-1,2-Dichloroethylene trans-1,2-Dichloroethylene Chloroform (Trichloromethane) Carbon Tetrachloride 1,1-Dichloroethane 1,2-Dichloroethane Fluorotrichloromethane-Freon11 Freon 113	ug/l ug/l ug/l ug/l ug/l ug/l ug/l ug/l	50 100 2 5000 5 5 6 6 6 10 0.5 5 5 0.5 150 1200	P P S P S P P P P P P P P P P P P P P P	ND N	ND N	ND N	ND N	ND N	ND N	ND N	ND N	ND N	ND ND 7.6 ND
Zinc, Total, ICAP/MS  Volatile Organic Compounds Trichloroethylene (TCE) Tetrachloroethylene (PCE) 1,1-Dichloroethylene cis-1,2-Dichloroethylene trans-1,2-Dichloroethylene Chloroform (Trichloromethane) Carbon Tetrachloride 1,1-Dichloroethane 1,2-Dichloroethane Fluorotrichloromethane-Freon11 Freon 113 Isopropylbenzene	ug/l ug/l ug/l ug/l ug/l ug/l ug/l ug/l	50 100 2 5000 5 5 6 6 10 0.5 5 5 0.5 150 1200 770	P P S S P S S P P P P P P P P P P P P P	ND N	ND N	ND N	ND N	ND N	ND N	ND N	ND N	ND N	ND N
Zinc, Total, ICAP/MS  Volatile Organic Compounds  Trichloroethylene (TCE)  Tetrachloroethylene (PCE) 1,1-Dichloroethylene cis-1,2-Dichloroethylene trans-1,2-Dichloroethylene Chloroform (Trichloromethane) Carbon Tetrachloride 1,1-Dichloroethane 1,2-Dichloroethane Fluorotrichloromethane-Freon11 Freon 113 Isopropylbenzene Dichlorodifluoromethane	ug/l ug/l ug/l ug/l ug/l ug/l ug/l ug/l	100 50 100 2 5000 5 5 6 6 10 0.5 5 0.5 150 1200 770 1000	P P P S P S P P P P P P P P N N	ND N	ND N	ND N	ND N	ND N	ND N	ND N	ND N	ND N	ND N
Zinc, Total, ICAP/MS  Volatile Organic Compounds  Trichloroethylene (TCE)  Tetrachloroethylene (PCE)  1,1-Dichloroethylene cis-1,2-Dichloroethylene trans-1,2-Dichloroethylene Chloroform (Trichloromethane) Carbon Tetrachloride 1,1-Dichloroethane 1,2-Dichloroethane Fluorotrichloromethane-Freon11 Freon 113 Isopropylbenzene Dichlorodifluoromethane m,p-Xylenes	ug/l ug/l ug/l ug/l ug/l ug/l ug/l ug/l	100 50 100 2 5000 5 5 6 6 10 0.5 5 0.5 150 1200 770 1000 1750	P P P S P S P P P P P P P P N N P	ND N	ND N	ND N	ND N	ND N	ND N	ND N	ND N	ND N	ND N
Zinc, Total, ICAP/MS  Volatile Organic Compounds  Trichloroethylene (TCE)  Tetrachloroethylene (PCE)  1,1-Dichloroethylene  cis-1,2-Dichloroethylene  trans-1,2-Dichloroethylene  Chloroform (Trichloromethane)  Carbon Tetrachloride  1,1-Dichloroethane  1,2-Dichloroethane  Fluorotrichloromethane-Freon11  Freon 113  Isopropylbenzene  Dichlorodifluoromethane  m,p-Xylenes  Methylene Chloride	ug/l ug/l ug/l ug/l ug/l ug/l ug/l ug/l	100 50 100 2 5000 5 5 6 6 10 0.5 5 0.5 150 1200 770 1000 1750 5	P P P S P S P P P P P P P P N N	ND N	ND N	ND N	ND N	ND N	ND N	ND N	ND N	ND N	ND N
Zinc, Total, ICAP/MS  Volatile Organic Compounds  Trichloroethylene (TCE)  Tetrachloroethylene (PCE)  1,1-Dichloroethylene cis-1,2-Dichloroethylene trans-1,2-Dichloroethylene Chloroform (Trichloromethane) Carbon Tetrachloride 1,1-Dichloroethane 1,2-Dichloroethane 1,2-Dichloroethane Fluorotrichloromethane-Freon11 Freon 113 Isopropylbenzene Dichlorodifluoromethane m,p-Xylenes Methylene Chloride Toluene	ug/l ug/l ug/l ug/l ug/l ug/l ug/l ug/l	50 100 2 5000 5 5 6 6 6 10 0.5 5 0.5 150 1200 770 1000 1750 5	P P P S P S P P P P P P P P P P P P P P	ND N	ND N	ND N	ND N	ND N	ND N	ND N	ND N	ND N	ND N
Zinc, Total, ICAP/MS  Volatile Organic Compounds  Trichloroethylene (TCE)  Tetrachloroethylene (PCE)  1,1-Dichloroethylene  cis-1,2-Dichloroethylene  trans-1,2-Dichloroethylene  Chloroform (Trichloromethane)  Carbon Tetrachloride  1,1-Dichloroethane  1,2-Dichloroethane  Fluorotrichloromethane-Freon11  Freon 113  Isopropylbenzene  Dichlorodifluoromethane  m,p-Xylenes  Methylene Chloride	ug/l ug/l ug/l ug/l ug/l ug/l ug/l ug/l	100 50 100 2 5000 5 5 6 6 10 0.5 5 0.5 150 1200 770 1000 1750 5	P P P P P P N N P P P P P P P P P P P P	ND N	ND N	ND N	ND N	ND N	ND N	ND N	ND N	ND N	ND N
Zinc, Total, ICAP/MS  Volatile Organic Compounds  Trichloroethylene (TCE)  Tetrachloroethylene (PCE)  1,1-Dichloroethylene cis-1,2-Dichloroethylene chloroform (Trichloromethane)  Carbon Tetrachloride  1,1-Dichloroethane  1,2-Dichloroethane  1,2-Dichloroethane  Fluorottichloromethane-Freon11  Freon 113  Isopropylbenzene Dichlorodifluoromethane  m.p-Xylenes  Methylene Chloride  Toluene  Ethylbenzene	ug/l ug/l ug/l ug/l ug/l ug/l ug/l ug/l	100 50 100 2 5000 5 5 6 6 6 10 0.5 5 0.5 150 1200 770 1000 1750 5 150 300	P P S P S P S P P P P P P P P P P P P P	ND N	ND N	ND N	ND N	ND N	ND N	ND N	ND N	ND N	ND N

Page 13 of 30

Constituents									ong B						
	Units	MCL	Type	Zor 04/06/11	ne 1 08/29/11	Zor 04/06/11	ne 2 08/29/11	Zor 04/06/11	ne 3 08/29/11	Zo 04/06/11	ne 4 08/29/11	Zor 04/06/11	ne 5 08/29/11	Zor 04/06/11	ne 6 08/29/11
General Minerals				01/00/11	00/2//11	0 1/ 0 0/ 11	00/2//11	0 1/ 0 0/ 11	00/27/11	01/00/11	00/27/11	01/00/11	00/2//11	0 1/00/11	00/2//11
Total Dissolved Solid (TDS)	mg/l	1000	S	210	220	210	220	180	180	210	210	790	790	940	1000
Cation Sum	meq/l			3.3	3.5	3.2	3.4	3	3.2	3.7	3.8	12	13	16	16
Anion Sum	meq/l	0.20	C	3.6	3.6	3.5	3.4	3.1	3	3.8	3.7	13	13	16	16
Iron, Total, ICAP	mg/l	0.30	S	ND 2.5	ND 2.4	ND ND	ND ND	ND ND	ND ND	ND 22	ND 19	0.033 <b>69</b>	0.037 <b>65</b>	0.16 <b>370</b>	0.17 <b>370</b>
Manganese, Total, ICAP/MS Turbidity	ug/l NTU	5	S	0.25	0.39	0.32	0.29	0.56	0.51	0.54	0.83	1.3	3.3	3.8	1.8
Alkalinity	mg/l	,	i)	160	160	160	150	120	120	140	130	140	140	250	240
Boron	mg/l	1	N	0.18	0.2	0.16	0.18	0.081	0.089	0.062	0.074	0.11	0.13	0.094	0.11
Bicarbonate as HCO3,calculated	mg/l			190	190	180	180	150	140	170	160	170	170	300	300
Calcium, Total, ICAP	mg/l			2.2	2.3	2.3	2.4	5.3	5.3	22	20	62	60	180	180
Carbonate as CO3, Calculated	mg/l			11	7.6	11	7.5	6.2	4.2	2.4	2.1	ND	ND	ND	ND
Hardness (Total, as CaCO3)	mg/l			6.4	6.6	6.4	6.6	14	14	62	58	190	190	580	600
Chloride	mg/l	500	S	15	15	14	14	12	12	12	12	190	190	180	190
Fluoride Hydroxide as OH, Calculated	mg/l	2	P	0.63 ND	0.64 ND	0.6 ND	0.61 ND	0.64 ND	0.65 ND	0.39 ND	0.4 ND	0.23 ND	0.23 ND	0.26 ND	0.26 ND
Langelier Index - 25 degree	mg/l None			0.14	-0.02	0.16	0.007	0.26	0.092	0.45	0.37	0.67	0.63	1.2	1.2
Magnesium, Total, ICAP	None			0.14	0.21	0.18	0.007	0.26	0.092	2.1	1.9	9.2	9.3	31	33
Mercury	ug/l	2	P	ND	ND	ND	ND	ND	ND	ND	ND	ND	ND	ND	ND
Nitrate-N by IC	mg/l	10	P	ND	ND	ND	ND	ND	ND	ND	ND	ND	ND	ND	ND
Nitrite, Nitrogen by IC	mg/l	1	P	ND	ND	ND	ND	ND	ND	ND	ND	ND	ND	ND	ND
Potassium, Total, ICAP	mg/l			ND	ND	ND	ND	ND	ND	1.4	1.3	3.1	3.2	3.9	4.2
Sodium, Total, ICAP	mg/l			73	77	70	76	63	67	56	60	190	210	91	100
Sulfate	mg/l	500	S	ND	ND	ND	ND	14 ND	14 ND	31	30 ND	220	220	270	280
Surfactants Total Nitrota Nitrita N. CALC	mg/l	0.5	S P	ND ND	ND ND	ND ND	ND ND	ND	ND ND	ND	ND ND	ND ND	ND ND	ND ND	ND ND
Total Nitrate, Nitrite-N, CALC Total Organic Carbon	mg/l mg/l	10	r	ND 3.2	ND 4.2	ND 3	ND 3.6	ND 1.6	ND 1.8	ND 0.72	ND 0.97	ND 1.2	ND 1.4	ND 1.2	ND 1.3
Carbon Dioxide	mg/l			ND	ND	ND	ND	ND	ND	ND	ND	2.3	2.3	6.9	5.9
General Physical Properties	g/1			11.5	112	T.D	112	112	112	1,12	112	2.5	2.0	0.7	3.7
Apparent Color	ACU	15	S	80	60	75	50	40	30	15	15	5	3	5	3
Lab pH	Units			9	8.8	9	8.8	8.8	8.7	8.3	8.3	8.1	8.1	7.9	7.9
Odor	TON	3	S	2	2	2	2	1	1	1	1	1	1	1	2
pH of CaCO3 saturation(25C)	Units			8.8	8.8	8.8	8.8	8.6	8.6	7.9	7.9	7.4	7.4	6.7	6.7
pH of CaCO3 saturation(60C)	Units			8.4	8.4	8.4	8.4	8.1	8.1	7.4	7.5	7	7	6.3	6.3
Specific Conductance	umho/cm	1600	S	ND	ND	ND	ND	ND	ND	ND	ND	0.033	0.037	0.16	0.17
Metals	A	1000	D	22	20	25	22	NID	MD	NID	ND	ND	ND	NTD	MD
Aluminum, Total, ICAP/MS Antimony, Total, ICAP/MS	ug/l ug/l	1000	P P	33 ND	29 ND	25 ND	23 ND	ND ND	ND ND	ND ND	ND ND	ND ND	ND ND	ND ND	ND ND
Arsenic, Total, ICAP/MS	ug/l	10	P	ND ND	ND	ND ND	ND ND	ND	ND ND	ND ND	ND ND	1.7	1.4	8	7.4
Barium, Total, ICAP/MS	ug/l	1000	P	ND	2	ND	ND	ND	ND	8.8	7.5	51	45	230	220
Beryllium, Total, ICAP/MS	ug/l	4	P	ND	ND	ND	ND	ND	ND	ND	ND	ND	ND	ND	ND
Cadmium, Total, ICAP/MS	ug/l	5	P	ND	ND	ND	ND	ND	ND	ND	ND	ND	ND	ND	ND
Copper, Total, ICAP/MS	ug/l	1300	P	ND	ND	ND	ND	ND	ND	ND	ND	ND	ND	ND	ND
Chromium, Total, ICAP/MS	ug/l	50	P	ND	ND	ND	ND	ND	ND	ND	ND	1.2	ND	1.3	ND
Hexavalent Chromium	ug/l			ND	0.02	ND	ND	ND	0.03	ND	ND	ND	ND	ND	ND
Lead, Total, ICAP/MS	ug/l	15	P	ND	ND	ND	ND	ND	ND	ND	ND	ND	ND	ND	ND
Nickel, Total, ICAP/MS	ug/l	100	P	ND	ND	ND	ND	ND	ND	ND	ND	ND	ND	ND	ND
Selenium, Total, ICAP/MS	ug/l	50	P	ND	ND	ND	ND	ND	ND	ND	ND	ND	ND	ND	ND
Silver, Total, ICAP/MS	ug/l	100	S	ND	ND	ND	ND	ND	ND	ND	ND	ND	ND	ND	ND
Thallium, Total, ICAP/MS	ug/l	2	P	ND	ND	ND	ND	ND	ND	ND	ND	ND	ND	ND	ND
Zinc, Total, ICAP/MS	ug/l	5000	S	ND	ND	ND	ND	ND	ND	ND	ND	ND	ND	ND	ND
Volatile Organic Compounds				1					1	1			1	1	
Trichloroethylene (TCE)	ug/l	5	P	ND	ND	ND	ND	ND	ND	ND	ND	ND	ND	ND	ND
Tetrachloroethylene (PCE)	ug/l	5	P	ND	ND	ND	ND	ND	ND	ND	ND	ND	ND	ND	ND
1,1-Dichloroethylene	ug/l	6	P	ND	ND	ND	ND	ND	ND	ND	ND	ND	ND	ND	ND
cis-1,2-Dichloroethylene	ug/l	6	P	ND	ND	ND	ND	ND	ND	ND	ND	ND	ND	ND	ND
trans-1,2-Dichloroethylene	ug/l	10	P	ND	ND	ND	ND	ND	ND	ND	ND	ND	ND	ND	ND
Chloroform (Trichloromethane)	ug/l	0.5	P	ND	ND	ND	ND	ND	ND	ND	ND	ND	ND	ND	ND ND
Carbon Tetrachloride	ug/l	0.5	P P	ND ND	ND ND	ND ND	ND ND	ND ND	ND ND	ND ND	ND ND	ND ND	ND ND	ND ND	ND ND
1,1-Dichloroethane 1,2-Dichloroethane	ug/l ug/l	0.5	P	ND ND	ND ND	ND ND	ND ND	ND ND	ND ND	ND ND	ND ND	ND ND	ND ND	ND ND	ND ND
Fluorotrichloromethane-Freon11	ug/l ug/l	150	P	ND ND	ND ND	ND ND	ND ND	ND ND	ND ND	ND ND	ND ND	ND ND	ND ND	ND ND	ND ND
Freon 113	ug/l	1200	P	ND ND	ND ND	ND ND	ND ND	ND	ND ND	ND ND	ND ND	ND ND	ND ND	ND ND	ND ND
Isopropylbenzene	ug/l	770	N	ND	ND	ND	ND	ND	ND	ND	ND	ND	ND	ND ND	ND ND
Dichlorodifluoromethane	ug/l	1000	N	ND ND	ND	ND ND	ND	ND	ND ND	ND	ND ND	ND	ND ND	ND ND	ND ND
m,p-Xylenes	ug/l	1750	P	ND	ND	ND	ND	ND	ND	ND	ND	ND	ND	ND	ND
Methylene Chloride	ug/l	5	P	ND	ND	ND	ND	ND	ND	ND	ND	ND	ND	ND	ND
Toluene	ug/l	150	P	ND	ND	ND	ND	ND	ND	ND	ND	ND	ND	ND	ND
Ethylbenzene	ug/l	300	N	ND	ND	ND	ND	ND	ND	ND	ND	ND	ND	ND	ND
Benzene	ug/l	1	P	ND	ND	ND	ND	ND	ND	ND	ND	ND	ND	ND	ND
MTBE	ug/l	13	P	ND	ND	ND	ND	ND	ND	ND	ND	ND	ND	ND	ND

Page 14 of 30

							T uge 1		ong B	each #	‡2				
Constituents	Units	MCL	Type	Zor 04/18/11	ne 1 09/14/11	Zor 04/18/11	ne 2 09/14/11		ne 3		ne 4 09/14/11	Zoi 04/18/11	ne 5 09/14/11	Zoi 04/18/11	ne 6 09/14/11
General Minerals	ו	Z		04/16/11	09/14/11	04/16/11	09/14/11	04/18/11	09/14/11	04/18/11	09/14/11	04/16/11	09/14/11	04/16/11	09/14/11
Total Dissolved Solid (TDS)	mg/l	1000	S	410	420	260	260	230	230	340	340	1100	1100	1400	1400
Cation Sum	meq/l			6.8	6.9	4.4	4.5	3.6	4.2	5.4	5.7	17	18	21	20
Anion Sum	meq/l			7	6.8	4.6	4.5	3.8	3.7	5.5	5.6	17	18	21	21
Iron, Total, ICAP	mg/l	0.30	S	0.099	0.086	0.024	0.026	ND	ND	ND	ND	0.23	0.24	0.24	0.23
Manganese, Total, ICAP/MS	ug/l	50	S	15	14	16	15	6.4	7.7	27	31	180	190	350	360
Turbidity	NTU	5	S	2.2	0.16	0.17	0.4	0.18	0.14	0.45	0.29	1.3	1.3	1.7	1.3
Alkalinity	mg/l			320	300	200	190	150	140	150	150	320	300	320	310
Boron	mg/l	1	N	0.52	0.54	0.14	0.2	0.08	0.15	ND	0.098	0.22	0.3	0.29	0.34
Bicarbonate as HCO3,calculated	mg/l			380	370	240	230	180	180	180	180	390	360	390	380
Calcium, Total, ICAP	mg/l			7 4.3	6.9 3.4	15 2	ND	12 2.2	14 ND	46 ND	48 ND	180 ND	190 3.2	240 ND	3.2
Carbonate as CO3, Calculated Hardness (Total, as CaCO3)	mg/l mg/l			24	24	44	44	35	40	140	140	580	610	750	720
Chloride	mg/l	500	S	21	22	20	22	23	25	44	48	120	130	180	190
Fluoride	mg/l	2	P	0.62	0.63	0.43	0.44	0.54	0.54	0.28	0.29	0.15	0.16	0.27	0.28
Hydroxide as OH, Calculated	mg/l	_	•	ND	ND	ND	ND	ND	ND	ND	ND	ND	ND	ND	ND
Langelier Index - 25 degree	None			0.22	0.12	0.22	0.1	0.16	0.091	0.61	0.69	1.1	1.5	1.3	1.6
Magnesium, Total, ICAP	None			1.5	1.5	1.7	1.7	1.1	1.3	5.3	5.6	28	30	38	37
Mercury	ug/l	2	P	ND	ND	ND	ND	ND	ND	ND	ND	ND	ND	ND	ND
Nitrate-N by IC	mg/l	10	P	ND	ND	ND	ND	ND	ND	ND	ND	ND	ND	ND	ND
Nitrite, Nitrogen by IC	mg/l	1	P	ND	ND	ND	ND	ND	ND	ND	ND	ND	ND	ND	ND
Potassium, Total, ICAP	mg/l			2.5	2.4	1.8	1.7	1.2	1.3	2.9	3	5	5.3	6.3	6.1
Sodium, Total, ICAP	mg/l			140	150	79	82	66	77	59	63	120	120	130	130
Sulfate	mg/l	500	S	ND	ND	ND	ND	2.4	2.1	59	64	360	390	460	460
Surfactants	mg/l	0.5	S	ND	ND	ND	ND	ND	ND	0.054	0.055	0.073	0.088	0.11	0.13
Total Nitrate, Nitrite-N, CALC	mg/l	10	P	ND	ND	ND	ND	ND	ND	ND	ND	ND	ND	ND	ND
Total Organic Carbon	mg/l			13	8.9	3.9	3.8	2.2	2.2	1.4	1.3	1.6	1.3	1.6	1.4
Carbon Dioxide	mg/l			3.6	4.2	3.1	3.8	ND	2	2.2	ND	15	4.3	12	4.7
General Physical Properties	ACU	15	S	200	40	20	200	25	20	15	3	-	-	-	3
Apparent Color Lab pH	Units	15	3	<b>200</b> 8.2	8.2	30 8.1	<b>200</b> 8	35 8.3	30 8.2	15 8.1	8.2	5 7.6	5 8.1	5 7.7	8.1
Odor	TON	3	S	3	3	2	2	3	2	3	3	2	2	4	2
pH of CaCO3 saturation(25C)	Units	3	J.	8	8	7.9	7.9	8.1	8.1	7.5	7.5	6.6	6.6	6.5	6.5
pH of CaCO3 saturation(60C)	Units			7.6	7.6	7.4	7.5	7.7	7.6	7.1	7.1	6.1	6.2	6	6
Specific Conductance	umho/cm	1600	S	0.099	0.086	0.024	0.026	ND	ND	ND	ND	0.23	0.24	0.24	0.23
Metals															ı
Aluminum, Total, ICAP/MS	ug/l	1000	P	ND	ND	ND	ND	ND	ND	ND	ND	ND	ND	ND	ND
Antimony, Total, ICAP/MS	ug/l	6	P	ND	ND	ND	ND	ND	ND	ND	ND	ND	ND	ND	ND
Arsenic, Total, ICAP/MS	ug/l	10	P	ND	ND	ND	ND	ND	ND	1.2	1.2	5	4.8	6.7	6.1
Barium, Total, ICAP/MS	ug/l	1000	P	6.7	5.4	9.8	9.1	5.3	5.3	31	32	77	79	95	88
Beryllium, Total, ICAP/MS	ug/l	4	P	ND	ND	ND	ND	ND	ND	ND	ND	ND	ND	ND	ND
Cadmium, Total, ICAP/MS	ug/l	5	P	ND	ND	ND	ND	ND	ND	ND	ND	ND	ND	ND	ND
Copper, Total, ICAP/MS	ug/l	1300	P	ND	ND	ND	ND	ND	ND	ND	ND	ND	ND	ND	ND
Chromium, Total, ICAP/MS	ug/l	50	P	ND	ND	ND	ND	ND	ND	ND	ND	ND	1.2	1.1	ND
Hexavalent Chromium	ug/l			ND	ND	ND	ND	ND	ND	ND	ND	ND	ND	ND	ND
Lead, Total, ICAP/MS	ug/l	15	P	ND	ND	ND	ND	ND	ND	ND	ND	ND	ND	ND	ND
Nickel, Total, ICAP/MS	ug/l	100	P	ND	ND	ND	ND	ND	ND	ND	ND	ND	ND	ND	ND
Selenium, Total, ICAP/MS	ug/l	50	P	ND	ND	ND	ND	ND	ND	ND	ND	ND	ND	ND	ND
Silver, Total, ICAP/MS	ug/l	100	S	ND	ND	ND	ND	ND	ND	ND	ND	ND	ND	ND	ND
Thallium, Total, ICAP/MS	ug/l	2	P	ND	ND	ND	ND	ND	ND	ND	ND	ND	ND	ND	ND
Zinc, Total, ICAP/MS	ug/l	5000	S	ND	ND	ND	ND	ND	ND	ND	ND	ND	ND	ND	ND
Volatile Organic Compounds															
Trichloroethylene (TCE)	ug/l	5	P	ND	ND	ND	ND	ND	ND	ND	ND	ND	ND	ND	ND
Tetrachloroethylene (PCE)	ug/l	5	P	ND	ND	ND	ND	ND	ND	ND	ND	ND	ND	ND	ND
1,1-Dichloroethylene	ug/l	6	P	ND	ND	ND	ND	ND	ND	ND	ND	ND	ND	ND	ND
cis-1,2-Dichloroethylene	ug/l	6	P	ND	ND	ND	ND	ND	ND	ND	ND	ND	ND	3.5	3.4
trans-1,2-Dichloroethylene	ug/l	10	P	ND	ND	ND	ND	ND	ND	ND	ND	ND	ND	ND	ND
Chloroform (Trichloromethane)	ug/l			ND	ND	ND	ND	ND	ND	ND	ND	ND	ND	ND	ND
Carbon Tetrachloride	ug/l	0.5	P	ND	ND	ND	ND	ND	ND	ND	ND	ND	ND	ND	ND
1,1-Dichloroethane	ug/l	5	P	ND	ND	ND	ND	ND	ND	ND	ND	ND	ND	ND	ND
1,2-Dichloroethane	ug/l	0.5	P	ND	ND	ND	ND	ND	ND	ND	ND	ND	ND	ND	ND
Fluorotrichloromethane-Freon11	ug/l	150	P	ND	ND	ND	ND	ND	ND	ND	ND	ND	ND	ND	ND
Freon 113	ug/l	1200	P	ND	ND	ND	ND	ND	ND	ND	ND	ND	ND	ND	ND
Isopropylbenzene	ug/l	770	N	ND	ND	ND	ND	ND	ND	ND	ND	ND	ND	ND	ND
Dichlorodifluoromethane	ug/l	1000	N	ND	ND	ND	ND	ND	ND	ND	ND	ND	ND	ND	ND
m,p-Xylenes	ug/l	1750	P	ND	ND	ND	ND	ND	ND	ND	ND	ND	ND	ND	ND
Methylene Chloride	ug/l	5	P	ND	ND	ND	ND	ND	ND	ND	ND	ND	ND	ND	ND
Toluene	ug/l	150	P	ND	ND	ND	ND	ND	ND	ND	ND	ND	ND	ND	ND
Ethylbenzene	ug/l	300	N	ND	ND	ND	ND	ND	ND	ND	ND	ND	ND	ND	ND
Benzene	ug/l	1	P	ND	ND	ND	ND	ND	ND	ND	ND	ND	ND	ND	ND
MTBE	ug/l	13	P	ND	ND	ND	ND	ND	ND	ND	ND	ND	ND	8.8	12
Perchlorate	ug/l	6	P	ND	ND	ND	ND	ND	ND	ND	ND	ND	ND	ND	0.096
								-		-					

Page 15 of 30

Constituents							1 450 1	L	ong B	each #	<del>#</del> 6				
Constituents	Units	MCL	Type	Zor 04/07/11	ne 1 08/30/11	Zor 04/07/11	ne 2 08/30/11	Zor 04/07/11	ne 3 08/30/11	Zo 04/07/11	ne 4 08/30/11	Zo 04/07/11	ne 5 08/30/11	Zor 04/07/11	ne 6 08/30/11
General Minerals		Z		04/07/11	06/30/11	04/07/11	06/30/11	04/07/11	08/30/11	04/07/11	06/30/11	04/07/11	06/30/11	04/07/11	06/30/11
Total Dissolved Solid (TDS)	mg/l	1000	S	680	700	530	510	240	230	230	250	200	200	270	280
Cation Sum	meq/l			11	12	8.2	8.8	3.5	3.9	4.1	3.9	3.2	3.3	4.8	4.6
Anion Sum	meq/l			12	11	8.9	8.2	3.8	3.7	3.8	3.8	3.2	3.1	4.6	4.5
Iron, Total, ICAP	mg/l	0.30	S	0.085	0.091	0.076	0.083	0.023	0.033	ND	0.037	ND	ND 5.0	0.088	0.068
Manganese, Total, ICAP/MS	ug/l NTU	50	S	15	17	16	17	3.8 0.7	4.3	14 0.54	16 0.51	4.8 0.25	5.9 0.18	94 0.21	82 0.27
Turbidity Alkalinity	mg/l	3	3	3.8 550	1.6 540	3.8 420	380	160	0.26 160	160	160	120	120	130	130
Boron	mg/l	1	N	1.1	1.1	0.77	0.76	0.23	0.25	0.23	0.23	0.077	0.095	ND	ND
Bicarbonate as HCO3,calculated	mg/l			670	660	510	470	200	190	190	190	140	140	160	160
Calcium, Total, ICAP	mg/l			7.8	8.1	6	5.8	4.7	5	6.6	5.8	12	12	48	47
Carbonate as CO3, Calculated	mg/l			13	10	8.9	8.1	6.1	5.5	5.6	5.1	2.7	2.3	2	ND
Hardness (Total, as CaCO3)	mg/l			26	27	19	19	13	14	18	16	33	33	140	140
Chloride	mg/l	500	S	17	19	18	18	16	16	17	17	19	19	59	57
Fluoride	mg/l	2	P	0.7	0.7	0.7	0.67	0.62	0.64	0.64	0.66	0.56	0.58	0.2	0.23
Hydroxide as OH, Calculated	mg/l			ND 0.75	ND	ND 0.47	ND 0.42	ND 0.2	ND 0.10	ND 0.21	ND 0.22	ND 0.25	ND 0.10	ND 0.72	ND
Langelier Index - 25 degree Magnesium, Total, ICAP	None None			0.75	0.66	0.47	0.42	0.2	0.19	0.31	0.22	0.25 0.81	0.18 0.82	0.73 5.7	0.56 5.1
Mercury	ug/l	2	P	ND	ND	ND	ND	ND	0.26 ND	ND	ND	0.81 ND	0.82 ND	ND	ND
Nitrate-N by IC	mg/l	10	P	ND	ND	ND	ND	ND	ND	ND	ND ND	ND	ND	ND	ND ND
Nitrite, Nitrogen by IC	mg/l	1	P	ND	ND	ND	ND	ND	ND	ND	ND	ND	ND	ND	ND
Potassium, Total, ICAP	mg/l			1.7	ND	1.2	ND	ND	ND	ND	ND	1.1	1.1	2.5	2.2
Sodium, Total, ICAP	mg/l			240	260	180	190	75	83	85	83	59	59	43	41
Sulfate	mg/l	500	S	0.73	ND	ND	ND	ND	ND	3.9	2.5	9.5	9.6	15	15
Surfactants	mg/l	0.5	S	ND	ND	ND	ND	ND	ND	ND	ND	ND	ND	ND	ND
Total Nitrate, Nitrite-N, CALC	mg/l	10	P	ND	ND 22	ND	ND	ND	ND 5.1	ND 4.2	ND 5.0	ND	ND	ND 0.72	ND 0.70
Total Organic Carbon	mg/l			22	22	17	16	4.6	5.1	4.3	5.2	2.2	2.5	0.73	0.79
Carbon Dioxide General Physical Properties	mg/l			3.6	4.4	3.1	2.9	ND	ND	ND	ND	ND	ND	ND	ND
Apparent Color	ACU	15	S	250	300	200	150	150	100	150	130	40	50	5	ND
Lab pH	Units	13		8.5	8.4	8.4	8.4	8.7	8.6	8.7	8.6	8.5	8.4	8.3	8.1
Odor	TON	3	S	17	2	17	4	2	3	2	1	2	2	2	2
pH of CaCO3 saturation(25C)	Units			7.7	7.7	8	8	8.5	8.4	8.3	8.4	8.2	8.2	7.6	7.6
pH of CaCO3 saturation(60C)	Units			7.3	7.3	7.5	7.6	8	8	7.9	7.9	7.8	7.8	7.1	7.1
Specific Conductance	umho/cm	1600	S	0.085	0.091	0.076	0.083	0.023	0.033	ND	0.037	ND	ND	0.088	0.068
Metals															
Aluminum, Total, ICAP/MS	ug/l	1000	P	ND	ND	ND	ND	ND	ND	20	ND	ND	ND	ND	ND
Antimony, Total, ICAP/MS	ug/l	6	P	ND	ND	ND	ND	ND	ND	ND	ND	ND	ND	ND	ND
Arsenic, Total, ICAP/MS	ug/l	10	P	2.9	2.6	1.2	ND	ND	ND	ND	ND	ND	ND	3.3	2.4
Barium, Total, ICAP/MS	ug/l	1000	P	6.7	7	8	7.5	3.4	3.5	7.5	7.2	2.9	3.2	18	18
Beryllium, Total, ICAP/MS	ug/l	4	P	ND	ND	ND	ND	ND	ND	ND	ND	ND	ND	ND	ND
Cadmium, Total, ICAP/MS	ug/l	5	P	ND	ND	ND	ND	ND	ND	ND	ND	ND	ND	ND	ND
Copper, Total, ICAP/MS Chromium, Total, ICAP/MS	ug/l ug/l	1300 50	P P	ND ND	ND ND	ND ND	ND ND	ND 1	ND ND	ND ND	ND ND	ND ND	ND ND	ND ND	ND ND
Hexavalent Chromium	ug/l	30	r	ND ND	ND ND	ND ND	ND	ND	ND ND	ND ND	ND ND	ND ND	ND ND	ND ND	ND ND
Lead, Total, ICAP/MS	ug/l	15	P	ND ND	ND ND	ND	ND	ND ND	ND ND	ND ND	ND ND	ND ND	ND ND	ND ND	ND ND
Nickel, Total, ICAP/MS	ug/l	100	P	ND ND	ND ND	ND ND	ND ND	ND ND	ND ND	ND ND	ND ND	ND ND	ND	ND ND	ND
Selenium, Total, ICAP/MS	ug/l	50	P	ND	ND	ND	ND	ND ND	ND ND	ND	ND ND	ND ND	ND	ND ND	ND ND
Silver, Total, ICAP/MS	ug/l	100	S	ND	ND	ND	ND	ND	ND	ND	ND	ND	ND	ND	ND
Thallium, Total, ICAP/MS	ug/l	2	P	ND	ND	ND	ND	ND	ND	ND	ND	ND	ND	ND	ND
Zinc, Total, ICAP/MS	ug/l	5000	S	ND	ND	ND	ND	ND	ND	ND	ND	ND	ND	ND	ND
Volatile Organic Compounds															
Trichloroethylene (TCE)	ug/l	5	P	ND	ND	ND	ND	ND	ND	ND	ND	ND	ND	ND	ND
Tetrachloroethylene (PCE)	ug/l	5	P	ND	ND	ND	ND	ND	ND	ND	ND	ND	ND	ND	ND
1,1-Dichloroethylene	ug/l	6	P	ND	ND	ND	ND	ND	ND	ND	ND	ND	ND	ND	ND
cis-1,2-Dichloroethylene	ug/l	6	P	ND	ND	ND	ND	ND	ND	ND	ND	ND	ND	ND	ND
trans-1,2-Dichloroethylene	ug/l	10	P	ND	ND	ND	ND	ND	ND	ND	ND	ND	ND	ND	ND
Chloroform (Trichloromethane)	ug/l			ND	ND	ND	ND	ND	ND	ND	ND	ND	ND	ND	ND
Carbon Tetrachloride	ug/l	0.5	P	ND	ND	ND	ND	ND	ND	ND	ND	ND	ND	ND	ND
1,1-Dichloroethane	ug/l	5	P	ND	ND	ND	ND	ND	ND	ND	ND	ND	ND	ND	ND
1,2-Dichloroethane	ug/l	0.5	P	ND	ND	ND	ND	ND	ND	ND	ND	ND	ND	ND	ND
Fluorotrichloromethane-Freon11	ug/l	150	P	ND	ND	ND	ND	ND	ND	ND	ND	ND	ND	ND	ND
Freon 113	ug/l	1200	P	ND	ND	ND	ND	ND	ND	ND	ND	ND	ND	ND	ND
Isopropylbenzene	ug/l	770	N	ND	ND	ND	ND	ND	ND	ND	ND	ND	ND	ND	ND
Dichlorodifluoromethane	ug/l	1000	N	ND	ND	ND	ND	ND	ND	ND	ND	ND	ND	ND	ND
m,p-Xylenes	ug/l	1750	P	ND	ND	ND	ND	ND	ND	ND	ND	ND	ND	ND	ND
Methylene Chloride	ug/l	5	P	ND	ND	ND	ND	ND	ND	ND	ND	ND	ND	ND	ND
Toluene	ug/l	150	P	ND	ND	ND	ND	ND	ND	ND	ND	ND	ND	ND	ND
Ethylbenzene	ug/l	300	N	ND	ND	ND	ND	ND	ND	ND	ND ND	ND	ND ND	ND	ND
Benzene	ug/l	1 12	P	ND ND	ND ND	ND ND	ND ND	ND ND	ND ND	ND ND	ND ND	ND ND	ND ND	ND ND	ND
MTBE Parchlorate	ug/l	13	P P	ND ND	ND ND	ND ND	ND ND	ND ND	ND ND	ND 2.5	ND ND	ND ND	ND ND	ND ND	ND ND
Perchlorate	ug/l	0	ľ	ND	ND	ND Primary MCI	(S): Secondari	ND	ND	2.3	ND	ND	ND	ND	ND

Page 16 of 30

Constituents						14,	ge 10 01 30	Los An	geles #1				
Constituents	Units	MCL	Type	Zo 05/24/11	ne 1 09/28/11	Zoi 05/24/11	ne 2 09/28/11	Zo: 05/24/11	ne 3 09/28/11	Zoi 05/24/11	ne 4 09/28/11	Zor 05/24/11	ne 5 09/28/11
General Minerals				03/24/11	0)/20/11	03/24/11	07/20/11	03/24/11	0)/20/11	03/24/11	0)/20/11	03/24/11	07/20/11
Total Dissolved Solid (TDS)	mg/l	1000	S	340	340	350	350	350	350	640	620	630	650
Cation Sum	meq/l			5.3	6	5.5	6.4	5.3	6.5	10	10	9.4	11
Anion Sum	meq/l			5.4	5.9	5.4	6	5.8	6	9.6	10	9.4	10
Iron, Total, ICAP	mg/l	0.30	S	ND 45	ND 20	0.17	0.19	ND 12	ND 12	ND	ND	ND	ND
Manganese, Total, ICAP/MS	ug/l	50	S	45	38	58	58	13	13	ND 0.22	ND 0.27	ND 0.21	ND 0.16
Turbidity Alkalinity	NTU mg/l	5	S	0.071 170	0.079 180	0.86 160	0.99 180	0.1 180	0.14 180	0.22 190	0.37 210	0.21 180	0.16 210
Boron	mg/l	1	N	0.15	0.15	0.14	0.15	0.14	0.16	0.18	0.19	0.18	0.19
Bicarbonate as HCO3,calculated	mg/l			210	220	190	220	220	220	240	260	220	260
Calcium, Total, ICAP	mg/l			50	58	55	64	53	64	110	110	99	110
Carbonate as CO3, Calculated	mg/l			ND	2.1	ND	ND	ND	ND	ND	ND	ND	ND
Hardness (Total, as CaCO3)	mg/l			170	200	190	220	190	230	370	400	350	400
Chloride	mg/l	500	S	21	24	20	22	21	22	72	74	73	78
Fluoride	mg/l	2	P	0.29	0.29	0.46	0.45	0.4	0.39	0.41	0.4	0.42	0.41
Hydroxide as OH, Calculated	mg/l			ND 0.72	ND 0.02	ND	ND 0.72	ND 0.40	ND 0.71	ND 0.60	ND 0.02	ND 0.65	ND
Langelier Index - 25 degree	None None			0.73	0.82	0.46	0.72	0.49	0.71	0.69 27	0.93	0.65 25	1 29
Magnesium, Total, ICAP Mercury	ug/l	2	P	ND	13 ND	ND	16 ND	ND	16 ND	ND	ND	ND	ND
Nitrate-N by IC	mg/l	10	P	ND	ND	ND	ND	ND	ND	13	12	14	15
Nitrite, Nitrogen by IC	mg/l	1	P	ND	ND	ND	ND	ND	ND	ND	ND	ND	ND
Potassium, Total, ICAP	mg/l			3.7	4.1	3.1	3.6	2.9	3.5	4.3	4.4	4	4.5
Sodium, Total, ICAP	mg/l			40	45	35	41	35	42	54	58	51	58
Sulfate	mg/l	500	S	69	78	78	84	79	84	130	140	130	130
Surfactants	mg/l	0.5	S	ND	ND	ND	ND	ND	ND	ND	ND	ND	ND
Total Nitrate, Nitrite-N, CALC	mg/l	10	P	ND 0.46	ND 0.62	ND	ND 0.20	ND	ND 0.26	13	12	14	15
Total Organic Carbon	mg/l			0.46	0.62 2.5	ND	0.39	ND	0.36	0.47 7	0.61	0.43	0.58
Carbon Dioxide General Physical Properties	mg/l			2.3	2.5	4.3	3.5	4.8	3.5	/	5.1	6.5	4.2
Apparent Color	ACU	15	S	5	ND	5	ND	ND	ND	10	5	15	15
Lab pH	Units	10	, i	8.2	8.2	7.9	8	7.9	8	7.7	7.9	7.8	8
Odor	TON	3	S	ND	ND	1	1	ND	ND	ND	1	ND	1
pH of CaCO3 saturation(25C)	Units			7.4	7.3	7.4	7.3	7.4	7.3	7.1	7	7.1	7
pH of CaCO3 saturation(60C)	Units			7	6.9	7	6.8	6.9	6.8	6.6	6.5	6.7	6.5
Specific Conductance	umho/cm	1600	S	550	570	570	570	570	570	1000	990	1000	1000
Metals					ı		ı		ı	ı	ı	1	
Aluminum, Total, ICAP/MS	ug/l	1000	P	ND	ND	ND	ND	ND	ND	ND	ND	ND	ND
Antimony, Total, ICAP/MS	ug/l	6	P	ND	ND	ND	ND	ND	ND	ND	ND	ND	ND
Arsenic, Total, ICAP/MS	ug/l	10	P	ND	ND 20	ND	ND 47	ND	ND	ND	ND	ND	ND
Barium, Total, ICAP/MS	ug/l	1000	P P	27 ND	29 ND	46	47 ND	66 ND	69 ND	150	150	150	150
Beryllium, Total, ICAP/MS Cadmium, Total, ICAP/MS	ug/l	5	P	ND ND	ND ND	ND ND	ND ND	ND ND	ND ND	ND ND	ND ND	ND ND	ND ND
Copper, Total, ICAP/MS	ug/l ug/l	1300	P	ND	ND ND	ND ND	ND ND	ND ND	ND ND	ND ND	ND ND	ND ND	ND ND
Chromium, Total, ICAP/MS	ug/l	50	P	1.2	ND	1	ND	1.3	ND	420	380	610	640
Hexavalent Chromium	ug/l	50	1	ND	ND	ND	ND	0.21	0.21	410	360	620	640
Lead, Total, ICAP/MS	ug/l	15	P	ND	ND	ND	ND	ND	ND	ND	ND	ND	ND
Nickel, Total, ICAP/MS	ug/l	100	P	ND	ND	ND	ND	ND	ND	ND	ND	ND	ND
Selenium, Total, ICAP/MS	ug/l	50	P	ND	ND	ND	ND	ND	ND	ND	ND	ND	ND
Silver, Total, ICAP/MS	ug/l	100	S	ND	ND	ND	ND	ND	ND	ND	ND	ND	ND
Thallium, Total, ICAP/MS	ug/l	2	P	ND	ND	ND	ND	ND	ND	ND	ND	ND	ND
Zinc, Total, ICAP/MS	ug/l	5000	S	ND	ND	ND	ND	ND	ND	ND	ND	ND	ND
Volatile Organic Compounds													
Trichloroethylene (TCE)	ug/l	5	P	0.8	8	ND	ND	ND	ND	45	44	45	46
Tetrachloroethylene (PCE)	ug/l	5	P	ND	2.4	ND	ND	ND	ND	2.7	2.7	2.6	2.9
1,1-Dichloroethylene	ug/l	6	P	ND	ND	ND	ND	ND	ND	ND	ND	ND	ND
cis-1,2-Dichloroethylene	ug/l	6	P	ND	ND	ND	ND	ND	ND	ND	ND	ND	ND
trans-1,2-Dichloroethylene	ug/l	10	P	ND	ND	ND	ND	ND	ND	ND	ND	ND	ND
Chloroform (Trichloromethane)	ug/l			ND	ND	ND	ND	ND	ND	0.54	0.59	0.52	0.6
Carbon Tetrachloride	ug/l	0.5	P	ND	ND	ND	ND	ND	ND	0.84	0.82	1	1.1
1,1-Dichloroethane	ug/l	5	P	ND	ND	ND	ND	ND	ND	ND	ND	ND	ND
1,2-Dichloroethane	ug/l	0.5	P	ND	ND	ND	ND	ND	ND	ND	ND	ND	ND
Fluorotrichloromethane-Freon11	ug/l	1200	P	ND	ND	ND	ND ND	ND	ND	ND	ND	ND	ND
Freon 113	ug/l	1200	P N	ND ND	ND ND	ND ND	ND ND	ND ND	ND ND	ND ND	ND ND	ND ND	ND ND
Isopropylbenzene Dichlorodifluoromethane	ug/l	770 1000	N N	ND ND	ND ND	ND ND	ND ND	ND ND	ND ND	ND ND	ND ND	ND ND	ND ND
m,p-Xylenes	ug/l ug/l	1750	N P	ND ND	ND ND	ND ND	ND ND	ND ND	ND ND	ND ND	ND ND	ND ND	ND ND
Methylene Chloride	ug/l ug/l	5	P	ND ND	ND ND	ND ND	ND ND	ND ND	ND ND	ND ND	ND ND	ND ND	ND ND
Toluene	ug/l	150	P	ND	ND ND	ND	ND	ND	ND ND	ND	ND ND	ND ND	ND
Ethylbenzene	ug/l	300	N	ND	ND ND	ND ND	ND ND	ND ND	ND ND	ND ND	ND ND	ND ND	ND ND
Benzene	ug/l	1	P	ND	ND	ND	ND	ND	ND	ND	ND	ND	ND
MTBE	ug/l	13	P	ND	ND	ND	ND	ND	ND	ND	ND	ND	ND
Perchlorate	ug/l	6	P	ND	ND	ND	ND	ND	ND	4.6	4.5	4.8	5
MCI - Maximum Contaminant I aval					MCI (P): Primo			D: Notification I a	ral (ND): Not D				

Page 17 of 30

Constituents					Los Angeles #2	
	Units	MCL	Type	Zone 2	Zone 3	Zone 4
General Minerals	נ	2	I	06/01/11	06/01/11	06/01/11
Total Dissolved Solid (TDS)	mg/l	1000	S	1200	1200	1200
Cation Sum	meq/l			18	19	20
Anion Sum	meq/l			19	19	21
Iron, Total, ICAP	mg/l	0.30	S	0.19	1.2 170	1.8 130
Manganese, Total, ICAP/MS Turbidity	ug/l NTU	50	S	350 3.8	170	1.7
Alkalinity	mg/l	5	.5	310	320	340
Boron	mg/l	1	N	0.23	0.23	0.28
Bicarbonate as HCO3,calculated	mg/l			380	390	420
Calcium, Total, ICAP	mg/l			190	210	210
Carbonate as CO3, Calculated Hardness (Total, as CaCO3)	mg/l mg/l			2.3 690	2.5 730	2.4 750
Chloride	mg/l	500	S	220	260	330
Fluoride	mg/l	2	P	0.21	0.3	0.32
Hydroxide as OH, Calculated	mg/l			ND	ND	ND
Langelier Index - 25 degree	None			1.4	1.5	1.4
Magnesium, Total, ICAP	None	_	P	51 ND	52 ND	54
Mercury Nitrate-N by IC	ug/l mg/l	10	P P	ND ND	ND ND	ND ND
Nitrite, Nitrogen by IC	mg/l	10	P	ND ND	ND ND	ND ND
Potassium, Total, ICAP	mg/l			8.7	6.6	7.2
Sodium, Total, ICAP	mg/l			90	94	110
Sulfate	mg/l	500	S	310	260	240
Surfactants Total Nitrate, Nitrite-N, CALC	mg/l mg/l	0.5	S P	ND ND	ND ND	ND ND
Total Organic Carbon	mg/l mg/l	10	r	0.58	0.74	0.98
Carbon Dioxide	mg/l			6.9	6.4	7.6
General Physical Properties						
Apparent Color	ACU	15	S	5	15	10
Lab pH	Units TON	2	C	8	8 2	8
Odor pH of CaCO3 saturation(25C)	Units	3	S	6.6	6.5	6.5
pH of CaCO3 saturation(60C)	Units			6.1	6.1	6.1
Specific Conductance	umho/cm	1600	S	1700	1800	2000
Metals						
Aluminum, Total, ICAP/MS	ug/l	1000	P	ND	ND	ND
Antimony, Total, ICAP/MS  Arsenic, Total, ICAP/MS	ug/l	6	P P	ND 1.2	ND 1.3	ND 1.4
Barium, Total, ICAP/MS	ug/l ug/l	1000	P	67	1.5	210
Beryllium, Total, ICAP/MS	ug/l	4	P	ND	ND	ND
Cadmium, Total, ICAP/MS	ug/l	5	P	ND	ND	ND
Copper, Total, ICAP/MS	ug/l	1300	P	ND	ND	ND
Chromium, Total, ICAP/MS	ug/l	50	P	1.7	1.6	2.1
Hexavalent Chromium	ug/l			ND	ND	ND
Lead, Total, ICAP/MS	ug/l	15	P	ND ND	ND ND	ND ND
Nickel, Total, ICAP/MS Selenium, Total, ICAP/MS	ug/l ug/l	50	P	ND ND	ND ND	ND ND
Silver, Total, ICAP/MS	ug/l ug/l	100	S	ND ND	ND ND	ND ND
Thallium, Total, ICAP/MS	ug/l	2	P	ND	ND	ND
Zinc, Total, ICAP/MS	ug/l	5000	S	ND	ND	ND
Volatile Organic Compounds						
Trichloroethylene (TCE)	ug/l	5	P	ND	ND	ND
Tetrachloroethylene (PCE)	ug/l	5	P	ND ND	ND ND	ND ND
1,1-Dichloroethylene cis-1,2-Dichloroethylene	ug/l	6	P P	ND ND	ND ND	ND ND
rans-1,2-Dichloroethylene	ug/l ug/l	10	P	ND ND	ND ND	ND ND
Chloroform (Trichloromethane)	ug/l	.0	-	ND	ND	ND
Carbon Tetrachloride	ug/l	0.5	P	ND	ND	ND
1,1-Dichloroethane	ug/l	5	P	ND	ND	ND
1,2-Dichloroethane	ug/l	0.5	P	ND	ND	ND
Fluorotrichloromethane-Freon11	ug/l	150	P	ND	ND	ND
Freon 113	ug/l	1200	P	ND ND	ND ND	ND ND
	ug/l ug/l	770 1000	N N	ND ND	ND ND	ND ND
	ug/I	1750	P	ND ND	ND ND	ND ND
Dichlorodifluoromethane	no/l	1130		1412/		
Dichlorodifluoromethane m,p-Xylenes	ug/l ug/l	5	P	ND	ND	ND
Dichlorodifluoromethane n,p-Xylenes Methylene Chloride			P P	ND ND	ND ND	ND ND
Isopropylbenzene Dichlorodifluoromethane m,p-Xylenes Methylene Chloride Toluene Ethylbenzene	ug/l	5		i		i
Dichlorodifluoromethane m,p-Xylenes Methylene Chloride Foluene	ug/l ug/l	5 150	P	ND	ND	ND

Page 18 of 30

Constituents						Los Ar	ngeles #3		
Constituents	Units	MCL	Type	Zone 1 07/28/11	Zone 2 07/28/11	Zone 3 07/28/11	Zone 4 07/28/11	Zone 5 07/28/11	Zone 6 07/28/11
General Minerals									
Total Dissolved Solid (TDS)	mg/l	1000	S	390	360	360	400	550	710
Cation Sum	meq/l			6.1	5.8	6	6.7	9	11
Anion Sum	meq/l			6.4	5.8	6	6.7	9	11
Iron, Total, ICAP	mg/l	0.30	S	ND	0.033	ND	0.042	ND	ND
Manganese, Total, ICAP/MS	ug/l	50	S	19	56	47	62	ND	7.6
Turbidity	NTU	5	S	0.29	0.41	2	0.37	0.63	0.56
Alkalinity	mg/l			240	180	190	190	210	230
Boron	mg/l	1	N	0.34	0.15	0.15	0.16	0.19	0.21
Bicarbonate as HCO3,calculated	mg/l			290	220	230	240	260	280
Calcium, Total, ICAP	mg/l			14	44	50	66	80	120
Carbonate as CO3, Calculated	mg/l			3.8	ND	ND 100	ND	ND	ND 120
Hardness (Total, as CaCO3)	mg/l	500	C	56	160	180	230	290	420
Chloride	mg/l	500	S P	38 0.33	23	0.47	40 0.42	57 0.34	110 0.36
Fluoride Hydroxide as OH, Calculated	mg/l mg/l		Р	0.33 ND	0.36 ND	ND	ND	ND	0.36 ND
Langelier Index - 25 degree Magnesium, Total, ICAP	None None			0.47 5.2	0.66	0.58	0.73	0.76 21	0.99
Magnesium, Total, ICAP Mercury	ug/l	2	P	S.2 ND	ND	ND	ND	ND	ND
Nitrate-N by IC	mg/l	10	P	ND ND	ND ND	ND ND	ND ND	9	6 6
Nitrite, Nitrogen by IC	mg/l	10	P	ND ND	ND	ND ND	ND ND	ND	ND
Potassium, Total, ICAP	mg/l			3.9	3.5	3.9	4	4.6	4.5
Sodium, Total, ICAP	mg/l			110	59	54	45	73	70
Sulfate	mg/l	500	S	23	75	77	78	120	160
Surfactants	mg/l	0.5	S	ND	ND	ND	ND	ND	ND
Total Nitrate, Nitrite-N, CALC	mg/l	10	P	ND	ND	ND	ND	9	6
Total Organic Carbon	mg/l			2	0.56	0.39	ND	0.43	0.38
Carbon Dioxide	mg/l			2.4	2.7	4	4	5.4	5.5
General Physical Properties		•		•	•	•		•	
Apparent Color	ACU	15	S	25	5	3	ND	3	ND
Lab pH	Units			8.3	8.1	8	8	7.9	7.9
Odor	TON	3	S	1	1	1	ND	1	ND
pH of CaCO3 saturation(25C)	Units			7.8	7.5	7.4	7.3	7.1	6.9
pH of CaCO3 saturation(60C)	Units			7.4	7	6.9	6.8	6.7	6.5
Specific Conductance	umho/cm	1600	S	630	570	580	650	870	1100
Metals								•	
Aluminum, Total, ICAP/MS	ug/l	1000	P	ND	ND	ND	ND	ND	ND
Antimony, Total, ICAP/MS	ug/l	6	P	ND	ND	ND	ND	ND	ND
Arsenic, Total, ICAP/MS	ug/l	10	P	ND	ND	ND	ND	1.3	1.3
Barium, Total, ICAP/MS	ug/l	1000	P	7.4	16	39	66	68	100
Beryllium, Total, ICAP/MS	ug/l	4	P	ND	ND	ND	ND	ND	ND
Cadmium, Total, ICAP/MS	ug/l	5	P	ND	ND	ND	ND	ND	ND
Copper, Total, ICAP/MS	ug/l	1300	P	ND	ND	ND	ND	ND	ND
Chromium, Total, ICAP/MS	ug/l	50	P	ND	ND	ND	ND	5.5	5.4
Hexavalent Chromium	ug/l			ND	ND	ND	ND	1.3	5.2
Lead, Total, ICAP/MS	ug/l	15	P	ND	ND	ND	ND	ND	ND
Nickel, Total, ICAP/MS	ug/l	100	P	ND	ND	ND	ND	ND	ND
Selenium, Total, ICAP/MS	ug/l	50	P	ND	ND	ND	ND	ND	11
Silver, Total, ICAP/MS	ug/l	100	S	ND	ND	ND	ND	ND	ND
Thallium, Total, ICAP/MS	ug/l	2	P	ND	ND	ND	ND	ND	ND
Zinc, Total, ICAP/MS	ug/l	5000	S	ND	ND	ND	ND	ND	ND
Volatile Organic Compounds									
Trichloroethylene (TCE)	ug/l	5	P	ND	ND	ND	ND	0.53	ND
Tetrachloroethylene (PCE)	ug/l	5	P	ND	ND	ND	ND	ND	ND
1,1-Dichloroethylene	ug/l	6	P	ND	ND	ND	ND	ND	ND
cis-1,2-Dichloroethylene	ug/l	6	P	ND	ND	ND	ND	ND	ND
•	ت	10	P	ND	ND	ND	ND	ND	ND
trans-1,2-Dichloroethylene	ug/l	10							
	·	10	-	ND	ND	ND	ND	ND	ND
Chloroform (Trichloromethane)	ug/l			ND ND	ND ND	ND ND	ND ND	ND ND	ND ND
Chloroform (Trichloromethane) Carbon Tetrachloride	ug/l ug/l	0.5	P	ND	ND	ND	ND	ND	ND
Carbon Tetrachloride 1,1-Dichloroethane	ug/l ug/l ug/l	0.5	P P	ND ND	ND ND	ND ND	ND ND	ND ND	ND ND
Chloroform (Trichloromethane) Carbon Tetrachloride 1,1-Dichloroethane 1,2-Dichloroethane	ug/l ug/l ug/l ug/l	0.5 5 0.5	P P	ND ND ND	ND ND ND	ND ND ND	ND ND ND	ND ND ND	ND ND ND
Chloroform (Trichloromethane) Carbon Tetrachloride 1,1-Dichloroethane 1,2-Dichloroethane Fluorotrichloromethane-Freon11	ug/l ug/l ug/l ug/l ug/l	0.5 5 0.5 150	P P P	ND ND ND	ND ND ND	ND ND ND ND	ND ND ND	ND ND ND ND	ND ND ND ND
Chloroform (Trichloromethane) Carbon Tetrachloride 1,1-Dichloroethane 1,2-Dichloroethane Fluorotrichloromethane-Freon11 Freon 113	ug/l ug/l ug/l ug/l ug/l ug/l ug/l	0.5 5 0.5 150 1200	P P P P	ND ND ND ND ND	ND ND ND ND ND	ND ND ND ND	ND ND ND ND ND ND	ND ND ND ND ND	ND ND ND ND
Chloroform (Trichloromethane) Carbon Tetrachloride 1,1-Dichloroethane 1,2-Dichloroethane Fluorotrichloromethane-Freon11 Freon 113 Isopropylbenzene	ug/l ug/l ug/l ug/l ug/l ug/l ug/l ug/l	0.5 5 0.5 150 1200 770	P P P P N	ND ND ND ND ND ND ND ND	ND ND ND ND ND ND ND ND	ND ND ND ND ND ND ND	ND ND ND ND ND ND ND	ND ND ND ND ND ND ND	ND ND ND ND ND ND ND
Chloroform (Trichloromethane) Carbon Tetrachloride 1,1-Dichloroethane 1,2-Dichloroethane Fluorotrichloromethane-Freon11 Freon 113 Isopropylbenzene Dichlorodifluoromethane	ug/l ug/l ug/l ug/l ug/l ug/l ug/l ug/l	0.5 5 0.5 150 1200 770 1000	P P P P N N	ND	ND	ND	ND	ND ND ND ND ND ND ND ND ND	ND ND ND ND ND ND ND ND ND
Chloroform (Trichloromethane) Carbon Tetrachloride 1,1-Dichloroethane 1,2-Dichloroethane Fluorotrichloromethane-Freon11 Freon 113 Isopropylbenzene Dichlorodifluoromethane m,p-Xylenes	ug/l ug/l ug/l ug/l ug/l ug/l ug/l ug/l	0.5 5 0.5 150 1200 770 1000 1750	P P P P N N P	ND	ND	ND	ND	ND	ND
Chloroform (Trichloromethane) Carbon Tetrachloride 1,1-Dichloroethane 1,2-Dichloroethane Fluorotrichloromethane-Freon11 Freon 113 Isopropylbenzene Dichlorodifluoromethane m.p-Xylenes Methylene Chloride	ug/l ug/l ug/l ug/l ug/l ug/l ug/l ug/l	0.5 5 0.5 150 1200 770 1000 1750 5	P P P P P N N P P	ND N	ND N	ND N	ND N	ND N	ND N
Chloroform (Trichloromethane) Carbon Tetrachloride 1,1-Dichloroethane 1,2-Dichloroethane Fluorotrichloromethane-Freon11 Freon 113 Isopropylbenzene Dichlorodifluoromethane m.p-Xylenes Methylene Chloride Toluene	ug/l ug/l ug/l ug/l ug/l ug/l ug/l ug/l	0.5 5 0.5 150 1200 770 1000 1750 5	P P P P P N N P P	ND N	ND N	ND N	ND N	ND N	ND N
Chloroform (Trichloromethane) Carbon Tetrachloride 1,1-Dichloroethane 1,2-Dichloroethane Fluorotrichloromethane-Freon11 Freon 113 Isopropylbenzene Dichlorodifluoromethane m,p-Xylenes Methylene Chloride Toluene Ethylbenzene	ug/l ug/l ug/l ug/l ug/l ug/l ug/l ug/l	0.5 5 0.5 150 1200 770 1000 1750 5 150 300	P P P P N N P P P N N N N P P P N N	ND N	ND N	ND N	ND N	ND N	ND N
Chloroform (Trichloromethane) Carbon Tetrachloride 1,1-Dichloroethane 1,2-Dichloroethane Fluorotrichloromethane-Freon11 Freon 113 Isopropylbenzene Dichlorodifluoromethane m,p-Xylenes Methylene Chloride Toluene Ethylbenzene Benzene	ug/l ug/l ug/l ug/l ug/l ug/l ug/l ug/l	0.5 5 0.5 150 1200 770 1000 1750 5 150 300 1	P P P P N N P P P N N P P P	ND N	ND N	ND N	ND N	ND N	ND N
Chloroform (Trichloromethane) Carbon Tetrachloride 1,1-Dichloroethane 1,2-Dichloroethane Fluorotrichloromethane-Freon11 Freon 113 Isopropylbenzene Dichlorodifluoromethane m.p-Xylenes Methylene Chloride Toluene Ethylbenzene	ug/l ug/l ug/l ug/l ug/l ug/l ug/l ug/l	0.5 5 0.5 150 1200 770 1000 1750 5 150 300	P P P P N N P P P N N N N P P P N N	ND N	ND N	ND N	ND N	ND N	ND N

Page 19 of 30

						14,	ge 19 01 30	Montel	bello #1				
Constituents	Units	MCL	Type		ne 1		ne 2	Zor	ne 3		ne 4	Zor	
General Minerals	5	Z	Ţ	05/03/11	09/27/11	05/03/11	09/27/11	05/03/11	09/27/11	05/03/11	09/27/11	05/03/11	09/27/11
Total Dissolved Solid (TDS)	mg/l	1000	S	2100	2200	850	850	510	520	510	540	500	450
Cation Sum	meq/l			38	35	15	15	8.2	8.5	8.5	8.8	7.7	7.6
Anion Sum	meq/l			37	38	15	14	8.3	8.4	8.6	8.8	7.7	7.6
Iron, Total, ICAP	mg/l	0.30	S	0.17	0.15	0.2	0.19	0.035	0.04	0.028	0.06	ND	ND
Manganese, Total, ICAP/MS Turbidity	ug/l NTU	50	S	7.4 0.64	9	27 0.26	29 0.47	96 3.5	100 0.98	59 0.2	0.32	ND 0.26	ND 0.52
Alkalinity	mg/l	3	.5	910	900	580	560	190	180	190	190	180	170
Boron	mg/l	1	N	6.6	6.1	2.3	2.1	0.12	0.11	0.11	0.11	0.21	0.21
Bicarbonate as HCO3,calculated	mg/l			1100	1100	700	680	230	220	230	230	220	200
Calcium, Total, ICAP	mg/l			14	13	18	17	98	100	100	110	74	72
Carbonate as CO3, Calculated	mg/l			61	13 56	5.5 78	6 74	ND 310	ND 330	ND 330	ND 340	ND 250	ND 240
Hardness (Total, as CaCO3) Chloride	mg/l mg/l	500	S	660	700	120	120	61	63	64	67	65	70
Fluoride	mg/l	2	P	0.47	0.47	0.32	0.32	0.16	0.16	0.19	0.19	0.38	0.38
Hydroxide as OH, Calculated	mg/l			ND	ND	ND	ND	ND	ND	ND	ND	ND	ND
Langelier Index - 25 degree	None			0.96	0.96	0.75	0.75	0.79	0.94	0.8	0.95	0.42	0.47
Magnesium, Total, ICAP	None			6.5	5.9	7.8	7.4	17	17	17	18	15	14
Mercury	ug/l	2	P	ND	ND	ND	ND	ND	ND	ND	ND	ND	ND 2.0
Nitrate-N by IC	mg/l mg/l	10	P P	ND ND	ND ND	ND ND	ND ND	ND ND	ND ND	ND ND	ND ND	3 ND	2.8 ND
Nitrite, Nitrogen by IC Potassium, Total, ICAP	mg/l mg/l	1	r	ND 8.6	7.6	5.8	5.3	3.6	3.7	3.7	3.6	ND 3.4	3.2
Sodium, Total, ICAP	mg/l			840	780	310	300	42	43	42	44	61	62
Sulfate	mg/l	500	S	ND	ND	ND	ND	140	140	140	150	97	98
Surfactants	mg/l	0.5	S	ND	0.055	ND	ND	ND	ND	ND	ND	ND	ND
Total Nitrate, Nitrite-N, CALC	mg/l	10	P	ND	ND	ND	ND	ND	ND	ND	ND	3	2.8
Total Organic Carbon	mg/l			30	36	19	21	0.65	0.73	0.73	0.74	0.45	0.48
Carbon Dioxide General Physical Properties	mg/l			11	9.8	9.6	8.4	4.8	3.4	5.3	3.8	8.1	6
Apparent Color	ACU	15	S	180	400	150	150	5	ND	ND	3	ND	ND
Lab pH	Units			8.2	8.3	8.1	8.1	7.9	8	7.9	8	7.7	7.7
Odor	TON	3	S	4	40	40	3	1	3	1	2	1	2
pH of CaCO3 saturation(25C)	Units			7.3	7.3	7.3	7.4	7.1	7.1	7.1	7	7.2	7.3
pH of CaCO3 saturation(60C)	Units			6.8	6.8	6.9	6.9	6.7	6.6	6.6	6.6	6.8	6.8
Specific Conductance	umho/cm	1600	S	3300	3500	1300	1400	740	800	770	820	700	740
Metals Aluminum, Total, ICAP/MS	ug/l	1000	P	ND	ND	ND	ND	ND	ND	ND	ND	ND	ND
Antimony, Total, ICAP/MS	ug/l	6	P	ND	ND	ND	ND	ND	ND	ND	ND	ND	ND
Arsenic, Total, ICAP/MS	ug/l	10	P	2.9	2.7	ND	ND	ND	ND	ND	ND	1.6	1.6
Barium, Total, ICAP/MS	ug/l	1000	P	37	36	23	23	37	40	84	91	52	53
Beryllium, Total, ICAP/MS	ug/l	4	P	ND	ND	ND	ND	ND	ND	ND	ND	ND	ND
Cadmium, Total, ICAP/MS	ug/l	5	P	ND	ND	ND	ND	ND	ND	ND	ND	ND	ND
Copper, Total, ICAP/MS	ug/l	1300	P	ND	ND	ND	ND	ND	ND	ND	ND	ND	ND
Chromium, Total, ICAP/MS	ug/l	50	P	1.9	2	ND	ND	ND	ND	ND	ND	ND	ND
Hexavalent Chromium	ug/l		_	ND	0.05	ND	0.04	ND	ND	ND	ND	ND	0.06
Lead, Total, ICAP/MS Nickel, Total, ICAP/MS	ug/l	15	P P	ND ND	ND ND	ND ND	ND ND	ND ND	ND ND	ND ND	ND ND	ND ND	ND ND
Selenium, Total, ICAP/MS	ug/l ug/l	100 50	P	ND 16	ND 18	ND ND	ND ND	ND ND	ND ND	ND ND	ND ND	ND ND	ND ND
Silver, Total, ICAP/MS	ug/l	100	S	ND	ND	ND ND	ND ND	ND ND	ND ND	ND ND	ND ND	ND ND	ND ND
Thallium, Total, ICAP/MS	ug/l	2	P	ND	ND	ND	ND	ND	ND	ND	ND	ND	ND
Zinc, Total, ICAP/MS	ug/l	5000	S	ND	ND	ND	ND	ND	ND	ND	ND	ND	ND
Volatile Organic Compounds													
Trichloroethylene (TCE)	ug/l	5	P	ND	ND	ND	ND	ND	ND	ND	ND	ND	ND
Tetrachloroethylene (PCE)	ug/l	5	P	ND	ND	ND	ND	ND	ND	ND	ND	ND	ND
1,1-Dichloroethylene	ug/l	6	P	ND	ND	ND	ND	ND	ND	ND	ND	ND	ND
cis-1,2-Dichloroethylene	ug/l	6	P	ND	ND	ND	ND	ND	ND	ND	ND	ND	ND
trans-1,2-Dichloroethylene Chloroform (Trichloromethane)	ug/l	10	P	ND ND	ND ND	ND ND	ND ND	ND ND	ND ND	ND ND	ND ND	ND ND	ND
Carbon Tetrachloride	ug/l ug/l	0.5	P	ND ND	ND ND	ND ND	ND ND	ND ND	ND ND	ND ND	ND ND	ND ND	ND ND
1,1-Dichloroethane	ug/l ug/l	5	P	ND ND	ND ND	ND ND	ND ND	ND ND	ND ND	ND ND	ND ND	ND ND	ND ND
1,2-Dichloroethane	ug/l	0.5	P	ND	ND	ND	ND	ND	ND	ND	ND	ND	ND
Fluorotrichloromethane-Freon11	ug/l	150	P	ND	ND	ND	ND	ND	ND	ND	ND	ND	ND
Freon 113	ug/l	1200	P	ND	ND	ND	ND	ND	ND	ND	ND	ND	ND
Isopropylbenzene	ug/l	770	N	ND	ND	ND	ND	ND	ND	ND	ND	ND	ND
Dichlorodifluoromethane	ug/l	1000	N	ND	ND	ND	ND	ND	ND	ND	ND	ND	ND
m,p-Xylenes	ug/l	1750	P	ND	ND	ND	ND	ND	ND	ND	ND	ND	ND
Methylene Chloride	ug/l	5	P	ND	ND	ND	ND	ND	ND	ND	ND	ND	ND
Toluene	ug/l	150	P	ND	ND	ND	ND	ND	ND	ND	ND	ND	ND
Ethylbenzene	ug/l	300	N	ND ND	ND ND	ND ND	ND ND	ND ND	ND ND	ND ND	ND ND	ND ND	ND
Benzene MTBE	ug/l ug/l	1 13	P P	ND ND	ND ND	ND ND	ND ND	ND ND	ND ND	ND ND	ND ND	ND ND	ND ND
Perchlorate	ug/l ug/l	6	P	ND ND	ND ND	ND ND	ND ND	ND ND	ND ND	ND ND	ND ND	ND ND	ND ND
MCL: Maximum Contaminant Laval	ag/1				MCI (D): Primo			ND Notification Las	ND Not D	ND	1417	עוו	ND

Page 20 of 30

						14,	ge 20 01 30	Norw	alk #1				
Constituents	Units	MCL	Type	Zo	ne 1	Zor	ne 2		ne 3	Zoi	ne 4	Zor	ne 5
G INC I	C,	M	Ty	05/26/11	09/30/11	05/26/11	09/30/11	05/26/11	09/30/11	05/26/11	09/30/11	05/26/11	09/30/11
General Minerals Total Dissolved Solid (TDS)	mg/l	1000	S	520	510	320	310	250	230	210	200	460	440
Cation Sum	meq/l			8.5	8.6	4.2	5.1	5.2	3.9	3.4	3.5	8	7.4
Anion Sum	meq/l			8.2	8	5.1	5	4.1	3.8	3.4	3.3	8.2	7.2
Iron, Total, ICAP	mg/l	0.30	S	ND	ND	ND	ND	ND	ND	0.026	0.028	0.17	0.11
Manganese, Total, ICAP/MS	ug/l	50	S	2.4	ND 0.22	17	5.9	5.6	16	44	41	150	140
Turbidity Alkalinity	NTU mg/l	5	S	0.17 270	0.33 260	0.25 170	0.51 170	0.24 120	0.25 110	0.46 130	2.5 120	17 200	26 190
Boron	mg/l	1	N	0.37	0.4	ND	0.2	0.2	0.053	ND	0.054	0.08	0.083
Bicarbonate as HCO3,calculated	mg/l			320	310	210	200	150	140	160	150	240	230
Calcium, Total, ICAP	mg/l			13	14	26	8.9	9.2	24	27	28	71	66
Carbonate as CO3, Calculated	mg/l			3.1	2.2	4.2	3	ND	ND	ND	ND	ND	ND
Hardness (Total, as CaCO3)	mg/l	500	S	63 65	64	74 60	27 58	28 54	69 45	89 22	93 20	250 140	230 120
Chloride Fluoride	mg/l mg/l	500	P	0.47	65 0.49	0.58	0.59	0.29	0.32	0.3	0.31	0.26	0.3
Hydroxide as OH, Calculated	mg/l	_		ND	ND	ND	ND	ND	ND	ND	ND	ND	ND
Langelier Index - 25 degree	None			0.36	0.22	0.78	0.16	-0.072	0.26	0.34	0.3	0.75	0.72
Magnesium, Total, ICAP	None			7.4	7.3	2.2	1.2	1.3	2	5.4	5.7	17	16
Mercury	ug/l	2	P	ND	ND	ND	ND	ND	ND	ND	ND	ND	ND
Nitrate-N by IC	mg/l	10	P	ND	ND ND	ND	ND	ND ND	ND ND	ND ND	ND ND	ND ND	ND
Nitrite, Nitrogen by IC Potassium, Total, ICAP	mg/l mg/l	1	P	ND 2.5	ND 2.5	ND 2.2	ND 1.3	ND 1.3	ND 2	ND 1.7	ND 1.7	ND 3.6	ND 3.4
Sodium, Total, ICAP	mg/l			160	170	61	1.5	1.5	58	36	37	67	63
Sulfate	mg/l	500	S	50	51	ND	ND	9.3	10	8.5	9.3	5.6	5.4
Surfactants	mg/l	0.5	S	ND	ND	ND	ND	ND	ND	ND	ND	0.24	0.17
Total Nitrate, Nitrite-N, CALC	mg/l	10	P	ND	ND	ND	ND	ND	ND	ND	ND	ND	ND
Total Organic Carbon	mg/l			2.3	2.3	2.7	2.8	0.41	0.5	0.43	0.35	1.6	1.5
Carbon Dioxide General Physical Properties	mg/l			3.6	4.7	ND	ND	ND	ND	ND	ND	4.5	4
Apparent Color	ACU	15	S	20	20	35	35	3	ND	ND	3	5	10
Lab pH	Units		_	8.2	8	8.5	8.4	8.2	8.2	8.2	8.1	8	8
Odor	TON	3	S	100	200	1	3	1	1	ND	3	40	3
pH of CaCO3 saturation(25C)	Units			7.8	7.8	7.7	8.2	8.3	7.9	7.8	7.8	7.2	7.2
pH of CaCO3 saturation(60C)	Units			7.4	7.4	7.3	7.7	7.9	7.5	7.4	7.4	6.8	6.8
Specific Conductance  Metals	umho/cm	1600	S	840	830	520	510	420	390	340	330	800	750
Aluminum, Total, ICAP/MS	ug/l	1000	P	ND	ND	ND	ND	ND	ND	ND	ND	ND	ND
Antimony, Total, ICAP/MS	ug/l	6	P	ND	ND	ND	ND	ND	ND	ND	ND	ND	ND
Arsenic, Total, ICAP/MS	ug/l	10	P	ND	ND	5	ND	ND	4.7	15	16	12	11
Barium, Total, ICAP/MS	ug/l	1000	P	15	13	81	6.3	6.1	82	110	110	340	300
Beryllium, Total, ICAP/MS	ug/l	4	P	ND	ND	ND	ND	ND	ND	ND	ND	ND	ND
Cadmium, Total, ICAP/MS	ug/l	5	P	ND	ND	ND	ND	ND	ND	ND	ND	ND	ND
Copper, Total, ICAP/MS	ug/l	1300	P	ND	ND	ND	ND	ND	ND	ND	ND	ND	ND
Chromium, Total, ICAP/MS	ug/l	50	P	ND	ND 0.04	ND	ND 0.02	ND	ND	ND	ND	2.5	1.7
Hexavalent Chromium Lead, Total, ICAP/MS	ug/l	15	P	ND ND	0.04 ND	ND ND	0.02 ND	ND ND	ND ND	ND ND	ND ND	ND ND	ND ND
Nickel, Total, ICAP/MS	ug/l ug/l	100	P	ND ND	ND ND	ND ND	ND ND	ND ND	ND ND	ND ND	ND ND	ND ND	ND ND
Selenium, Total, ICAP/MS	ug/l	50	P	ND	ND	ND	ND	ND	ND	ND	ND	ND	ND
Silver, Total, ICAP/MS	ug/l	100	S	ND	ND	ND	ND	ND	ND	ND	ND	ND	ND
Thallium, Total, ICAP/MS	ug/l	2	P	ND	ND	ND	ND	ND	ND	ND	ND	ND	ND
Zinc, Total, ICAP/MS	ug/l	5000	S	ND	ND	ND	ND	ND	ND	ND	ND	ND	ND
Volatile Organic Compounds					1			1	1				
Trichloroethylene (TCE)	ug/l	5	P	ND	ND	ND	ND	ND	ND	ND	ND	ND	ND
Tetrachloroethylene (PCE)	ug/l	5	P	ND	ND	ND	ND	ND	ND	ND	ND	ND	ND
1,1-Dichloroethylene cis-1,2-Dichloroethylene	ug/l ug/l	6	P P	ND ND	ND ND	ND ND	ND ND	ND ND	ND ND	ND ND	ND ND	ND ND	ND ND
trans-1,2-Dichloroethylene	ug/l ug/l	10	P	ND ND	ND ND	ND ND	ND ND	ND ND	ND ND	ND ND	ND ND	ND ND	ND ND
Chloroform (Trichloromethane)	ug/l	10	_	ND	ND	ND	ND	ND	ND	ND	ND	ND	ND
Carbon Tetrachloride	ug/l	0.5	P	ND	ND	ND	ND	ND	ND	ND	ND	ND	ND
1,1-Dichloroethane	ug/l	5	P	ND	ND	ND	ND	ND	ND	ND	ND	ND	ND
1,2-Dichloroethane	ug/l	0.5	P	ND	ND	ND	ND	ND	ND	ND	ND	ND	ND
Fluorotrichloromethane-Freon11	ug/l	150	P	ND	ND	ND	ND	ND	ND	ND	ND	ND	ND
Freon 113	ug/l	1200	P	ND	ND	ND	ND	ND	ND	ND	ND	ND	ND
Isopropylbenzene	ug/l	770	N	ND	ND	ND	ND	ND	ND	ND	ND	ND	ND
Dichlorodifluoromethane	ug/l	1000	N	ND	ND	ND	ND	ND	ND	ND	ND	ND	ND
m,p-Xylenes Mothylana Chlorida	ug/l	1750	P P	ND ND	ND ND	ND ND	ND ND	ND ND	ND ND	ND ND	ND ND	ND ND	ND ND
Methylene Chloride Toluene	ug/l ug/l	5 150	P	ND ND	ND ND	ND ND	ND ND	ND ND	ND ND	ND ND	ND ND	ND ND	ND ND
Ethylbenzene	ug/l ug/l	300	N	ND ND	ND ND	ND ND	ND ND	ND ND	ND ND	ND ND	ND ND	ND ND	ND ND
Benzene	ug/l	1	P	ND	ND	ND	ND	ND	ND	ND	ND	ND	ND
MTBE	ug/l	13	P	ND	ND	ND	ND	ND	ND	ND	ND	ND	ND
Perchlorate	ug/l	6	P	ND	ND	ND	ND	ND	ND	ND	ND	ND	ND
MCI · Maximum Contaminant Laval			•		MCI (D): Prima			D: Notification Las	ual (ND): Not D				

Page 21 of 30

				ı			1 age 2	1 of 30							
Constituents									Norw	alk #2					
Constituents	Units	MCL	Type	Zoi		Zor			ne 3		ne 4		ne 5		ne 6
General Minerals	Ď	Σ	T	04/20/11	09/12/11	04/20/11	09/12/11	04/20/11	09/12/11	04/20/11	09/12/11	04/20/11	09/12/11	04/20/11	09/12/11
Total Dissolved Solid (TDS)	mg/l	1000	S	430	450	270	330	250	250	340	360	460	480	480	500
Cation Sum	meq/l			7.2	7	4.6	4.8	4	4.3	5.6	5.6	7.4	7.6	7.8	7.9
Anion Sum	meq/l	0.20	C	7.4	6.8	4.8	4.7	4.2	4.1	5.5	5.4	7.4	7.5	7.8	7.7
Iron, Total, ICAP Manganese, Total, ICAP/MS	mg/l ug/l	0.30 50	S	ND 13	ND 7.8	ND 12	ND 12	ND 23	ND 24	ND ND	ND ND	ND 15	ND 40	ND 2.9	ND ND
Turbidity	NTU	5	S	0.12	0.28	0.12	0.39	0.23	0.16	0.096	0.17	0.19	0.53	0.22	0.12
Alkalinity	mg/l			180	190	180	180	150	150	170	160	160	170	180	180
Boron	mg/l	1	N	0.14	0.27	0.17	0.24	ND	ND	ND	0.059	0.061	0.18	0.13	0.2
Bicarbonate as HCO3,calculated Calcium, Total, ICAP	mg/l mg/l			220 57	230 24	220 12	210 12	190 42	180 43	200 65	200 65	190 82	200 65	220 77	220 78
Carbonate as CO3, Calculated	mg/l			ND	ND	ND	ND	ND	ND	ND	ND	ND	ND	ND	ND
Hardness (Total, as CaCO3)	mg/l			190	81	38	39	130	130	210	210	270	220	260	260
Chloride	mg/l	500	S	71	66	31	32	13	13	24	23	68	72	61	62
Fluoride	mg/l	2	P	0.32	0.35	0.48	0.44	0.2	0.2	0.28	0.29	0.23	0.27	0.38	0.34
Hydroxide as OH, Calculated Langelier Index - 25 degree	mg/l None			ND 0.41	ND 0.23	ND 0.1	ND 0.034	ND 0.41	ND 0.47	ND 0.48	ND 0.58	ND 0.49	ND 0.65	ND 0.39	ND 0.55
Magnesium, Total, ICAP	None			12	4.8	2.3	2.3	5.1	5.3	11	11	17	13	16	16
Mercury	ug/l	2	P	ND	ND	ND	ND	ND	ND	ND	ND	ND	ND	ND	ND
Nitrate-N by IC	mg/l	10	P	ND	ND	ND	ND	ND	ND	1.2	1.2	2.6	2	2.3	2.2
Nitrite, Nitrogen by IC	mg/l	1	P	ND 3.7	ND 4.4	ND 2.3	ND 2.5	ND 2.5	ND 28	ND 3.3	ND 3.4	ND 3.9	ND 4.4	ND 3.9	ND 4
Potassium, Total, ICAP Sodium, Total, ICAP	mg/l mg/l			76	120	87	91	34	2.8 36	3.3	3.4	42	71	57	59
Sulfate	mg/l	500	S	85	54	12	11	36	34	69	67	100	94	110	110
Surfactants	mg/l	0.5	S	ND	ND	ND	ND	ND	ND	ND	ND	ND	ND	ND	ND
Total Nitrate, Nitrite-N, CALC	mg/l	10	P	ND	ND	ND	ND	ND	ND	1.2	1.2	2.6	2	2.3	2.2
Total Organic Carbon Carbon Dioxide	mg/l mg/l			6.2	1.6 4.7	2.6	1.3	0.35	0.42 2.8	ND 5.2	ND 4.1	0.43 5.9	0.78 3.6	0.45 8.8	0.5 6.1
General Physical Properties	Hig/I			0.2	4.7	2.0	3	3.3	2.0	3.2	4.1	3.9	5.0	0.0	0.1
Apparent Color	ACU	15	S	5	10	20	20	3	ND	ND	ND	ND	ND	ND	ND
Lab pH	Units			7.8	7.9	8.1	8.1	8	8	7.8	7.9	7.7	8	7.6	7.8
Odor	TON	3	S	7.3	7.7	8	1 8	7.6	2	ND	7.3	ND	2	ND 7.2	7.2
pH of CaCO3 saturation(25C) pH of CaCO3 saturation(60C)	Units Units			6.9	7.7	7.6	7.6	7.6	7.5 7.1	7.3 6.9	6.9	7.2 6.8	7.3 6.9	6.8	6.8
Specific Conductance	umho/cm	1600	S	740	690	460	460	400	400	540	530	750	750	780	760
Metals				•				•	•		•	•			•
Aluminum, Total, ICAP/MS	ug/l	1000	P	ND	ND	ND	ND	ND	ND	ND	ND	ND	ND	ND	ND
Antimony, Total, ICAP/MS	ug/l	6	P	ND	ND	ND	ND	ND	ND	ND	ND	ND	ND	ND	ND
Arsenic, Total, ICAP/MS Barium, Total, ICAP/MS	ug/l ug/l	1000	P P	2.7 66	3.8 55	ND 8.9	ND 8.9	ND 29	ND 29	1.9 150	2 140	2.1	4 81	1.4 51	1.6 50
Beryllium, Total, ICAP/MS	ug/l	4	P	ND	ND	ND	ND	ND	ND	ND	ND	ND	ND	ND	ND
Cadmium, Total, ICAP/MS	ug/l	5	P	ND	ND	ND	ND	ND	ND	ND	ND	ND	ND	ND	ND
Copper, Total, ICAP/MS	ug/l	1300	P	ND	ND	ND	ND	ND	ND	ND	ND	ND	ND	ND	ND
Chromium, Total, ICAP/MS	ug/l	50	P	ND	ND	ND	ND	ND	ND	3.1	3.2	1.1	ND	ND	1
Hexavalent Chromium	ug/l			ND	ND	ND	ND	ND	ND	3.2	3.2	1.1	0.6	0.66	0.57
Lead, Total, ICAP/MS	ug/l	15	P	ND	ND	ND	ND	ND	ND	ND	ND	ND	ND	ND	ND
Nickel, Total, ICAP/MS Selenium, Total, ICAP/MS	ug/l ug/l	100 50	P P	ND ND	ND ND	ND ND	ND ND	ND ND	ND ND	ND ND	ND ND	ND ND	ND ND	ND ND	ND ND
Silver, Total, ICAP/MS	ug/l ug/l	100	S	ND ND	ND ND	ND ND	ND ND	ND ND	ND ND	ND ND	ND ND	ND ND	ND ND	ND ND	ND ND
Thallium, Total, ICAP/MS	ug/l	2	P	ND	ND	ND	ND	ND	ND	ND	ND	ND	ND	ND	ND
Zinc, Total, ICAP/MS	ug/l	5000	S	ND	ND	ND	ND	ND	ND	ND	ND	ND	ND	ND	ND
Volatile Organic Compounds															
Trichloroethylene (TCE)	ug/l	5	P	ND	ND	ND	ND	ND	ND	ND	ND	ND	ND	ND	ND
Tetrachloroethylene (PCE)  1,1-Dichloroethylene	ug/l	5	P P	ND ND	ND ND	ND ND	ND ND	ND ND	ND ND	ND ND	ND ND	ND ND	ND ND	ND ND	ND ND
cis-1,2-Dichloroethylene	ug/l ug/l	6	P	ND ND	ND ND	ND ND	ND ND	ND ND	ND ND	ND ND	ND ND	ND ND	ND ND	ND ND	ND ND
trans-1,2-Dichloroethylene	ug/l	10	P	ND	ND	ND	ND	ND	ND	ND	ND	ND	ND	ND	ND
Chloroform (Trichloromethane)	ug/l			ND	ND	ND	ND	ND	ND	ND	ND	ND	ND	ND	ND
Carbon Tetrachloride	ug/l	0.5	P	ND	ND	ND	ND	ND	ND	ND	ND	ND	ND	ND	ND
1,1-Dichloroethane	ug/l	5	P	ND	ND	ND	ND	ND	ND	ND	ND	ND	ND	ND	ND
1,2-Dichloroethane	ug/l	0.5	P	ND ND	ND	ND	ND	ND ND	ND	ND	ND ND	ND	ND	ND	ND
Fluorotrichloromethane-Freon11 Freon 113	ug/l ug/l	150 1200	P P	ND ND	ND ND	ND ND	ND ND	ND ND	ND ND	ND ND	ND ND	ND ND	ND ND	ND ND	ND ND
Isopropylbenzene	ug/l	770	N	ND ND	ND ND	ND	ND ND	ND ND	ND ND	ND	ND ND	ND ND	ND	ND ND	ND
Dichlorodifluoromethane	ug/l	1000	N	ND	ND	ND	ND	ND	ND	ND	ND	ND	ND	ND	ND
m,p-Xylenes	ug/l	1750	P	ND	ND	ND	ND	ND	ND	ND	ND	ND	ND	ND	ND
Methylene Chloride	ug/l	5	P	ND	ND	ND	ND	ND	ND	ND	ND	ND	ND	ND	ND
Toluene	ug/l	150	P	ND	ND	ND	ND	ND	ND	ND	ND	ND	ND	ND	ND
Ethylbenzene	ug/l	300	N	ND	ND	ND	ND	ND	ND	ND	ND	ND	ND	ND	ND
Benzene MTBE	ug/l ug/l	1 13	P P	ND ND	ND ND	ND ND	ND ND	ND ND	ND ND	ND ND	ND ND	ND ND	ND ND	ND ND	ND ND
Perchlorate	ug/l	6	P	ND ND	ND ND	ND	ND ND	ND ND	ND ND	1.5	2.5	1.1	0.93	ND ND	ND
L			·		_	-	_								

Page 22 of 30

						uge 22 of 30	Pico #1			
Constituents	s	ı	9	Zone 1	701	ne 2	1	ne 3	70	ne 4
	Units	MCL	Туре	09/23/11	05/05/11	09/23/11	05/05/11	09/23/11	05/05/11	09/23/11
General Minerals				1					•	
Total Dissolved Solid (TDS)	mg/l	1000	S	360	330	350	430	610	620	610
Cation Sum Anion Sum	meq/l meq/l			6.2	5.1 5.3	5.5 5.4	6.7 7.1	9.5	9.3	10
Iron, Total, ICAP	mg/l	0.30	S	0.26	0.26	0.29	0.31	0.39	ND	ND
Manganese, Total, ICAP/MS	ug/l	50	S	46	22	25	13	18	ND	ND
Turbidity	NTU	5	S	11	1.7	2	3.6	1.2	0.14	0.067
Alkalinity	mg/l			310	170	160	170	170	170	170
Boron	mg/l	1	N	0.6	0.077	0.065	0.14	0.22	0.22	0.23
Bicarbonate as HCO3,calculated	mg/l			370	200	200	210	210	200	210
Calcium, Total, ICAP	mg/l			9.1 2.5	63 ND	68 ND	71 ND	82 ND	90 ND	100
Carbonate as CO3, Calculated Hardness (Total, as CaCO3)	mg/l mg/l			36	ND 200	ND 220	ND 240	ND 280	ND 300	ND 350
Chloride	mg/l	500	S	3	19	20	44	93	110	110
Fluoride	mg/l	2	P	0.26	0.28	0.27	0.26	0.23	0.3	0.28
Hydroxide as OH, Calculated	mg/l			ND	ND	ND	ND	ND	ND	ND
Langelier Index - 25 degree	None			0.1	0.58	0.44	0.48	0.16	0.57	0.46
Magnesium, Total, ICAP	None			3.4	12	12	15	18	18	20
Mercury	ug/l	2	P	ND	ND	ND	ND	ND	ND	ND
Nitrate-N by IC	mg/l	10	P	ND	ND	ND	ND	ND ND	1.7	1.6
Nitrite, Nitrogen by IC Potassium, Total, ICAP	mg/l	1	P	ND 3.7	ND 2.7	ND 2.9	ND 3.6	ND 4.7	ND 4.5	ND 5.2
Sodium, Total, ICAP	mg/l mg/l			120	2.7	2.9	3.6	77	67	75
Sulfate	mg/l	500	S	1.4	68	73	110	170	140	150
Surfactants	mg/l	0.5	S	ND	ND	ND	ND	ND	ND	ND
Total Nitrate, Nitrite-N, CALC	mg/l	10	P	ND	ND	ND	ND	ND	1.7	1.6
Total Organic Carbon	mg/l			2.8	ND	ND	0.31	0.53	0.62	0.54
Carbon Dioxide	mg/l			5.9	4	5.9	6.3	15	6	9.6
General Physical Properties			_		_		_			
Apparent Color	ACU	15	S	30	5	10	5	3	ND	ND
Lab pH Odor	Units TON	3	S	8 3	7.9	7.7	7.7	7.4	7.7 ND	7.6
pH of CaCO3 saturation(25C)	Units	3	S.	7.9	7.3	7.3	7.3	7.2	7.2	7.1
pH of CaCO3 saturation(60C)	Units			7.5	6.9	6.9	6.8	6.8	6.7	6.6
Specific Conductance	umho/cm	1600	S	590	460	530	610	930	840	970
Metals										
Aluminum, Total, ICAP/MS	ug/l	1000	P	160	ND	ND	ND	ND	ND	ND
Antimony, Total, ICAP/MS	ug/l	6	P	ND	ND	ND	ND	ND	ND	ND
Arsenic, Total, ICAP/MS	ug/l	10	P	6.5	ND	ND	ND	ND	2.7	2.8
Barium, Total, ICAP/MS	ug/l	1000	P	18	78	85	48	62	55	60
Beryllium, Total, ICAP/MS	ug/l	4	P	ND	ND	ND	ND	ND	ND	ND
Cadmium, Total, ICAP/MS	ug/l	5 1300	P	ND	ND	ND ND	ND ND	ND	ND	ND ND
Copper, Total, ICAP/MS Chromium, Total, ICAP/MS	ug/l ug/l	50	P P	ND ND	ND ND	ND ND	ND ND	ND ND	ND 1.1	1.4
Hexavalent Chromium	ug/l	30	г	ND ND	ND	ND	ND ND	ND ND	0.23	0.32
Lead, Total, ICAP/MS	ug/l	15	P	ND	ND	ND	ND	ND	ND	ND
Nickel, Total, ICAP/MS	ug/l	100		ND	ND	ND	ND	ND	ND	ND
Selenium, Total, ICAP/MS	ug/l	50	P	ND	ND	ND	ND	ND	ND	ND
Silver, Total, ICAP/MS	ug/l	100	S	ND	ND	ND	ND	ND	ND	ND
Thallium, Total, ICAP/MS	ug/l	2	P	ND	ND	ND	ND	ND	ND	ND
Zinc, Total, ICAP/MS	ug/l	5000	S	ND	ND	ND	ND	ND	ND	ND
Volatile Organic Compounds										
Trichloroethylene (TCE)	ug/l	5	P	ND	ND	ND	ND	ND	ND	ND
Tetrachloroethylene (PCE)	ug/l	5	P	ND	ND	ND	ND	ND	ND	ND
1,1-Dichloroethylene	ug/l	6	P	ND	ND	ND	ND	ND	ND	ND
cis-1,2-Dichloroethylene	ug/l	6	P	ND	ND	ND	ND	ND	ND	ND
trans-1,2-Dichloroethylene	ug/l	10	P	ND	ND	ND	ND	ND	ND	ND
Chloroform (Trichloromethane) Carbon Tetrachloride	ug/l	0.5	P	ND ND	ND ND	ND ND	ND ND	ND ND	ND ND	ND ND
1,1-Dichloroethane	ug/l ug/l	0.5	P	ND ND	ND ND	ND ND	ND ND	ND ND	ND ND	ND ND
1,2-Dichloroethane	ug/l	0.5	P	ND ND	ND ND	ND ND	ND ND	ND ND	ND ND	ND ND
Fluorotrichloromethane-Freon11	ug/l	150	P	ND	ND	ND	ND	ND	ND	ND
Freon 113	ug/l	1200	P	ND	ND	ND	ND	ND	ND	ND
Isopropylbenzene	ug/l	770	N	ND	ND	ND	ND	ND	ND	ND
Dichlorodifluoromethane	ug/l	1000	N	ND	ND	ND	ND	ND	ND	ND
m,p-Xylenes	ug/l	1750	P	ND	ND	ND	ND	ND	ND	ND
Methylene Chloride	ug/l	5	P	ND	ND	ND	ND	ND	ND	ND
Toluene	ug/l	150	P	ND	ND	ND	ND	ND	ND	ND
Ethylbenzene	ug/l	300	N	ND	ND	ND	ND	ND	ND	ND
Benzene	ug/l	1	P	ND	ND	ND	ND	ND	ND	ND
MTBE	ug/l	13	P	ND	ND	ND	ND	ND	ND	ND
Perchlorate	ug/l	6	P	ND	ND	ND	ND	ND	ND	ND

Page 23 of 30

							1 age 2	3 of 30							
Constituents									Pic	o #2					
	Units	MCL	Type	Zor		Zor			ne 3		ne 4		ne 5		ne 6
General Minerals	Ω	Z	I	05/18/11	09/27/11	05/18/11	09/27/11	05/18/11	09/27/11	05/18/11	09/27/11	05/18/11	09/27/11	05/18/11	09/27/11
Total Dissolved Solid (TDS)	mg/l	1000	S	560	560	610	640	530	560	520	530	480	510	290	470
Cation Sum	meq/l			8.9	9.2	9.9	9.9	8.7	9.1	8.1	7.8	7.6	7.6	4.8	7.3
Anion Sum	meq/l	0.20	C	8.7	9.1	9.6	10	8.6	8.9	8.2	8.1	7.5	7.8	4.9	7.3
Iron, Total, ICAP Manganese, Total, ICAP/MS	mg/l ug/l	0.30	S	ND ND	ND ND	ND 2.3	ND ND	ND ND	ND 5	ND ND	ND ND	ND 27	ND 26	ND ND	ND ND
Turbidity	NTU	5	S	0.22	0.61	0.31	0.24	0.89	0.86	0.4	0.14	0.12	0.066	1.3	0.38
Alkalinity	mg/l			200	210	220	220	190	190	140	140	130	130	100	120
Boron	mg/l	1	N	ND	0.057	0.13	0.14	0.13	0.16	0.22	0.22	0.22	0.22	0.093	0.17
Bicarbonate as HCO3,calculated Calcium, Total, ICAP	mg/l mg/l			250 120	260 120	270 120	270 120	230 100	240 100	170 69	160 66	160 57	160 58	130 30	140 58
Carbonate as CO3, Calculated	mg/l			ND	ND	ND	ND	ND	ND	ND	ND	ND	ND	ND	ND
Hardness (Total, as CaCO3)	mg/l			380	400	410	410	330	350	240	220	210	210	120	220
Chloride	mg/l	500	S	52	54	75	82	73	76	98	98	89	92	47	84
Fluoride	mg/l	2	P	0.24	0.24	0.28	0.27	0.3	0.31	0.33	0.33	0.43	0.39	0.37	0.27
Hydroxide as OH, Calculated Langelier Index - 25 degree	mg/l None			ND 0.97	ND 0.88	ND 0.94	ND 0.79	ND 0.77	ND 0.67	ND 0.29	ND 0.22	ND 0.079	ND 0.053	ND -0.14	ND -0.21
Magnesium, Total, ICAP	None			22	22	25	25	20	21	15	14	16	16	9.7	19
Mercury	ug/l	2	P	ND	ND	ND	ND	ND	ND	ND	ND	ND	ND	ND	ND
Nitrate-N by IC	mg/l	10	P	3.1	3.3	2.6	2.7	2.9	3	2.7	3.1	3	3	1.5	0.6
Nitrite, Nitrogen by IC Potassium, Total, ICAP	mg/l mg/l	1	P	ND 4.1	ND 3.9	ND 4	ND 4	ND 4.2	ND 4.4	ND 4	ND 3.9	ND 4.4	ND 4.2	ND 5.4	ND 7
Sodium, Total, ICAP	mg/l			26	26	37	38	4.2	4.4	75	74	76	76	54	63
Sulfate	mg/l	500	S	140	150	140	150	120	130	120	110	100	110	66	120
Surfactants	mg/l	0.5	S	ND	ND	ND	ND	ND	ND	ND	ND	ND	ND	ND	ND
Total Nitrate, Nitrite-N, CALC	mg/l	10	P	3.1	3.3	2.6	2.7	2.9	3	2.7	3.1	3	3	1.5	0.6
Total Organic Carbon Carbon Dioxide	mg/l mg/l			0.3 4.5	ND 6.4	0.42 5.9	0.39 8.3	0.34 5.2	0.36 7.2	0.63 5.9	0.63 6.3	0.78 6.9	0.92 7.7	1 4	1.2
General Physical Properties				1.0	0.1	5.5	0.5	0.2	7.2	3.5	0.5	0.5	, , , ,		- 11
Apparent Color	ACU	15	S	ND	ND	ND	ND	ND	ND	ND	ND	ND	ND	3	ND
Lab pH	Units	2		8	7.8	7.9	7.7	7.9	7.7	7.7	7.6	7.6	7.5	7.7	7.3
Odor pH of CaCO3 saturation(25C)	TON Units	3	S	ND 7	6.9	ND 6.9	6.9	7.1	ND 7	ND 7.4	7.4	ND 7.5	ND 7.5	7.9	ND 7.5
pH of CaCO3 saturation(60C)	Units			6.5	6.5	6.5	6.5	6.6	6.6	6.9	7	7	7	7.4	7.1
Specific Conductance	umho/cm	1600	S	780	840	890	940	800	840	770	810	720	780	470	730
Metals															
Aluminum, Total, ICAP/MS	ug/l	1000	P P	ND ND	ND ND	ND ND	ND ND	ND	ND ND	ND ND	ND ND	ND ND	ND ND	ND ND	ND
Antimony, Total, ICAP/MS Arsenic, Total, ICAP/MS	ug/l ug/l	6 10	P	1.8	1.5	2.8	2.1	ND 1.8	1.6	2.7	2.6	1.3	1.1	16	ND 10
Barium, Total, ICAP/MS	ug/l	1000	P	170	180	120	110	98	98	59	58	75	76	75	140
Beryllium, Total, ICAP/MS	ug/l	4	P	ND	ND	ND	ND	ND	ND	ND	ND	ND	ND	ND	ND
Cadmium, Total, ICAP/MS	ug/l	5	P	ND	ND	ND	ND	ND	ND	ND	ND	ND	ND	ND	ND
Copper, Total, ICAP/MS	ug/l	1300	P	ND	ND	ND	ND	ND	ND	ND	ND	ND	ND	ND	ND
Chromium, Total, ICAP/MS Hexavalent Chromium	ug/l	50	P	2.3	1.6	4.3 0.79	0.79	1.2	1.6 1.1	0.09	1.1 0.21	0.08	ND 0.09	1.1 0.34	0.27
Lead, Total, ICAP/MS	ug/l ug/l	15	P	ND	ND	0.79 ND	0.79 ND	ND							
Nickel, Total, ICAP/MS	ug/l	100	P	ND	ND	ND	ND	ND	ND	ND	ND	ND	ND	ND	ND
Selenium, Total, ICAP/MS	ug/l	50	P	ND	ND	ND	ND	ND	ND	ND	ND	ND	ND	ND	ND
Silver, Total, ICAP/MS	ug/l	100	S	ND	ND	ND	ND	ND	ND	ND	ND	ND	ND	ND	ND
Thallium, Total, ICAP/MS	ug/l	2	P	ND	ND	ND	ND	ND	ND	ND	ND	ND	ND	ND	ND
Zinc, Total, ICAP/MS  Volatile Organic Compounds	ug/l	5000	S	ND	ND	ND	ND	ND	ND	ND	ND	ND	ND	ND	ND
Trichloroethylene (TCE)	ug/l	5	P	ND	ND	ND	ND	ND	ND	ND	ND	ND	ND	ND	ND
Tetrachloroethylene (PCE)	ug/l	5	P	0.67	0.71	1.8	1.7	3.5	3.1	ND	ND	ND	ND	ND	ND
1,1-Dichloroethylene	ug/l	6	P	ND	ND	ND	ND	ND	ND	ND	ND	ND	ND	ND	ND
cis-1,2-Dichloroethylene	ug/l	6	P	ND	ND	ND	ND	ND	ND	ND	ND	ND	ND	ND	ND
trans-1,2-Dichloroethylene	ug/l	10	P	ND	ND	ND	ND	ND	ND	ND	ND	ND	ND	ND	ND
Chloroform (Trichloromethane) Carbon Tetrachloride	ug/l ug/l	0.5	P	ND ND	ND ND	ND ND	ND ND	ND ND	ND ND	ND ND	ND ND	ND ND	ND ND	ND ND	ND ND
1,1-Dichloroethane	ug/l	5	P	ND ND	ND ND	ND ND	ND	ND ND	ND ND	ND	ND	ND ND	ND	ND ND	ND ND
1,2-Dichloroethane	ug/l	0.5	P	ND	ND	ND	ND	ND	ND	ND	ND	ND	ND	ND	ND
Fluorotrichloromethane-Freon11	ug/l	150	P	ND	ND	ND	ND	ND	ND	ND	ND	ND	ND	ND	ND
Freon 113	ug/l	1200	P	ND	ND	ND	ND	ND	ND	ND	ND	ND	ND	ND	ND
Isopropylbenzene	ug/l	770	N	ND	ND	ND	ND	ND	ND	ND	ND	ND	ND	ND	ND
Dichlorodifluoromethane	ug/l	1000 1750	N P	ND ND	ND ND	ND ND	ND ND	ND ND	ND ND	ND ND	ND ND	ND ND	ND ND	ND ND	ND ND
m,p-Xylenes Methylene Chloride	ug/l ug/l	5	P	ND ND	ND ND	ND ND	ND ND	ND ND	ND ND	ND ND	ND ND	ND ND	ND ND	ND ND	ND ND
Toluene	ug/l	150	P	ND	ND	ND	ND	ND	ND	ND	ND	ND	ND	ND	ND
Ethylbenzene	ug/l	300	N	ND	ND	ND	ND	ND	ND	ND	ND	ND	ND	ND	ND
Benzene	ug/l	1	P	ND	ND	ND	ND	ND	ND	ND	ND	ND	ND	ND	ND
MTBE	ug/l	13	P	ND	ND	ND	ND	ND	ND	ND	ND	ND	ND	ND	ND
Perchlorate	ug/l	6	P	2.2	1.7	ND	0.55	0.8	0.85	ND	ND	ND	ND	ND	ND

Page 24 of 30

							rage 2	I	Rio Ha	ndo #	1				
Constituents	Units	MCL	Type	Zor		Zor		Zor	ne 3	Zo	ne 4		ne 5		ne 6
General Minerals	מ	2	T	04/28/11	09/28/11	04/28/11	09/28/11	04/28/11	09/28/11	04/28/11	09/28/11	04/28/11	09/28/11	04/28/11	09/28/11
Total Dissolved Solid (TDS)	mg/l	1000	S	270	260	490	450	490	480	420	400	290	300	260	190
Cation Sum	meq/l			4.5	4.4	7.4	7.2	8	7.9	6.7	6.4	4.8	4.6	4.1	3.3
Anion Sum	meq/l			4.4	4.5	7.4	7.5	8	8	6.6	6.5	4.7	4.7	4	3.3
Iron, Total, ICAP	mg/l	0.30	S	ND	ND	0.072	0.074	ND	ND	ND	ND	ND	ND	ND	ND
Manganese, Total, ICAP/MS	ug/l	50	S	33	39	33	35	ND	ND	ND	ND	ND	ND	ND	ND
Turbidity	NTU	5	S	0.42	0.98	1.5	0.67	0.56	0.18	1.2	0.27	1.1	2.6	0.64	0.4
Alkalinity	mg/l			150	150	170	170	190	180	130	130	100	95	81	78
Boron	mg/l	1	N	0.068	0.069	0.055	0.055	0.16	0.16	0.19	0.18	0.15	0.14	0.097	0.087
Bicarbonate as HCO3,calculated	mg/l			180	180	210	210	230	220	160	160	130	120	99	96
Calcium, Total, ICAP	mg/l			40	40	95	92	89	87	60	57	40	39	33	25
Carbonate as CO3, Calculated	mg/l			ND	ND	ND	ND	ND	ND	ND	ND	ND	ND	ND	ND
Hardness (Total, as CaCO3)	mg/l			130	130	310	300	290	280	200	190	140	130	120	92
Chloride	mg/l	500	S	17	18	47	50	64	67	71	68	42	46	39	28
Fluoride	mg/l	2	P	0.26	0.26	0.21	0.21	0.3	0.3	0.37	0.36	0.36	0.35	0.31	0.34
Hydroxide as OH, Calculated	mg/l			ND	ND	ND	ND	ND	ND	ND	ND	ND	ND	ND	ND
Langelier Index - 25 degree	None			0.6	0.6	0.85	0.98	0.9	0.97	0.53	0.59	0.029	0.12	-0.31	-0.22
Magnesium, Total, ICAP	None			8.4	8.2	17	17	17	16	12	11	9	8.6	9.3	7
Mercury	ug/l	2	P	ND	ND	ND	ND	ND	ND	ND	ND	ND	ND	ND	ND
Nitrate-N by IC	mg/l	10	P	ND	ND	ND	ND	1.8	1.9	2.1	2.2	1.8	1.7	1.4	0.99
Nitrite, Nitrogen by IC	mg/l	1	P	ND	ND	ND	ND	ND	ND	ND	ND	ND	ND	ND	ND
Potassium, Total, ICAP	mg/l			2.8	2.8	3.5	3.4	3.9	3.8	3.8	3.6	3.1	3	3.2	2.8
Sodium, Total, ICAP	mg/l		_	40	39	25	25	49	48	59	57	45	44	36	32
Sulfate	mg/l	500	S	46	48	120	130	110	110	89	88	65	67	58	40
Surfactants	mg/l	0.5	S	ND	ND	ND	ND	ND	ND 1.0	ND 2.1	ND 2.2	ND	ND	ND 1.4	ND 0.00
Total Nitrate, Nitrite-N, CALC	mg/l	10	P	ND 0.22	ND 0.2	ND	ND	1.8	1.9	2.1	2.2	1.8	1.7	1.4	0.99
Total Organic Carbon	mg/l			0.33	0.3	ND 2.4	ND 2.5	0.34	0.36	0.39	0.4	0.32	0.33	0.4	0.41
Carbon Dioxide	mg/l			ND	ND	3.4	2.5	3.4	2.8	2.6	2.1	3.5	2.3	4	2.3
General Physical Properties	A CIT	15	C	-	ND	2	ND	ND	NID	ND	ND	NID	ND	NID	ND
Apparent Color	ACU	15	S	5	ND 8.2	3	ND 0.1	ND	ND	ND	ND 8.1	ND 7.0	ND 7.0	ND 7.6	ND
Lab pH	Units	3	S	8.2	8.2	8	8.1	8	8.1	8 ND	8.1	7.8	7.9 ND	ND	7.8
Odor pH of CaCO3 saturation(25C)	Units	3	3	7.6	7.6	7.2	7.2	7.1	7.2	7.5	7.5	ND 7.7	7.8	7.9	8.1
pH of CaCO3 saturation(23C)	Units			7.0	7.0	6.7	6.7	6.7	6.7	7.3	7.3	7.7	7.3	7.5	7.6
Specific Conductance	umho/cm	1600	S	400	420	700	690	770	760	680	640	480	480	400	340
Metals	umno/em	1000	J	400	420	700	070	770	700	000	040	400	400	400	340
Aluminum, Total, ICAP/MS	ug/l	1000	P	ND	ND	ND	ND	ND	ND	ND	ND	ND	ND	ND	ND
Antimony, Total, ICAP/MS	ug/l	6	P	ND	ND	ND	ND	ND	ND	ND	ND	ND	ND	ND	ND
•	ug/1		P	ND	ND	ND	ND	2.1	2.1	2.6	2.5	1.8	1.8		
Amania Total ICAD/MC	no/1	10					ND								
Arsenic, Total, ICAP/MS	ug/l	1000					50							1.1	1
Barium, Total, ICAP/MS	ug/l	1000	P	22	22	54	52 ND	130	130	54	52	45	46	72	54
Barium, Total, ICAP/MS Beryllium, Total, ICAP/MS	ug/l ug/l	1000	P P	22 ND	22 ND	54 ND	ND	130 ND	130 ND	54 ND	52 ND	45 ND	46 ND	72 ND	54 ND
Barium, Total, ICAP/MS Beryllium, Total, ICAP/MS Cadmium, Total, ICAP/MS	ug/l ug/l ug/l	1000 4 5	P P P	22 ND ND	22 ND ND	54 ND ND	ND ND	130 ND ND	130 ND ND	54 ND ND	52 ND ND	45 ND ND	46 ND ND	72 ND ND	54 ND ND
Barium, Total, ICAP/MS Beryllium, Total, ICAP/MS Cadmium, Total, ICAP/MS Copper, Total, ICAP/MS	ug/l ug/l ug/l ug/l	1000 4 5 1300	P P P	22 ND ND ND	22 ND ND ND	54 ND ND ND	ND ND ND	ND ND ND ND	ND ND ND ND	54 ND ND ND	52 ND ND ND	45 ND ND ND	46 ND ND ND	72 ND ND ND	54 ND ND ND
Barium, Total, ICAP/MS Beryllium, Total, ICAP/MS Cadmium, Total, ICAP/MS Copper, Total, ICAP/MS Chromium, Total, ICAP/MS	ug/l ug/l ug/l ug/l ug/l	1000 4 5	P P P	22 ND ND ND ND	22 ND ND ND ND	54 ND ND ND ND	ND ND ND ND	ND ND ND ND ND	130 ND ND ND 1.1	54 ND ND ND ND	52 ND ND ND ND	45 ND ND ND ND	46 ND ND ND ND	72 ND ND ND ND	54 ND ND ND ND
Barium, Total, ICAP/MS Beryllium, Total, ICAP/MS Cadmium, Total, ICAP/MS Copper, Total, ICAP/MS Chromium, Total, ICAP/MS Hexavalent Chromium	ug/l ug/l ug/l ug/l ug/l ug/l ug/l	1000 4 5 1300 50	P P P P	22 ND ND ND ND ND	22 ND ND ND ND ND	54 ND ND ND ND ND	ND ND ND ND	130 ND ND ND ND ND 0.55	130 ND ND ND ND 1.1 0.52	54 ND ND ND ND ND 0.25	52 ND ND ND ND ND 0.30	45 ND ND ND ND ND 0.46	46 ND ND ND ND ND 0.51	72 ND ND ND ND ND	54 ND ND ND ND ND O.26
Barium, Total, ICAP/MS Beryllium, Total, ICAP/MS Cadmium, Total, ICAP/MS Copper, Total, ICAP/MS Chromium, Total, ICAP/MS Hexavalent Chromium Lead, Total, ICAP/MS	ug/l ug/l ug/l ug/l ug/l ug/l ug/l ug/l	1000 4 5 1300 50 15	P P P P	22 ND ND ND ND ND ND	22 ND ND ND ND ND ND	54 ND ND ND ND ND ND ND ND ND	ND ND ND ND ND ND ND	130 ND ND ND ND ND 0.55 ND	130 ND ND ND 1.1 0.52 ND	54 ND ND ND ND ND 0.25 ND	52 ND ND ND ND ND 0.30 ND	45 ND ND ND ND ND 0.46 ND	46 ND ND ND ND ND ND 0.51	72 ND ND ND ND ND 0.24 ND	54 ND ND ND ND ND 0.26 ND
Barium, Total, ICAP/MS Beryllium, Total, ICAP/MS Cadmium, Total, ICAP/MS Copper, Total, ICAP/MS Chromium, Total, ICAP/MS Hexavalent Chromium Lead, Total, ICAP/MS Nickel, Total, ICAP/MS	ug/l ug/l ug/l ug/l ug/l ug/l ug/l ug/l	1000 4 5 1300 50 15 100	P P P P P	22 ND	22 ND	54  ND  ND  ND  ND  ND  ND  ND  ND  ND  N	ND	130  ND  ND  ND  ND  ND  ND  0.55  ND  ND	130 ND ND ND 1.1 0.52 ND ND	54 ND ND ND ND 0.25 ND	52 ND ND ND ND 0.30 ND ND	45 ND ND ND ND ND 0.46 ND ND	46 ND ND ND ND 0.51 ND	72 ND ND ND ND O.24 ND	54 ND ND ND ND ND ND 0.26 ND
Barium, Total, ICAP/MS Beryllium, Total, ICAP/MS Cadmium, Total, ICAP/MS Copper, Total, ICAP/MS Chromium, Total, ICAP/MS Chromium, Total, ICAP/MS Lead, Total, ICAP/MS Nickel, Total, ICAP/MS Selenium, Total, ICAP/MS	ug/l ug/l ug/l ug/l ug/l ug/l ug/l ug/l	1000 4 5 1300 50 15 100 50	P P P P P P	22 ND	22 ND	54 ND	ND	130 ND	130 ND ND ND 1.1 0.52 ND ND ND ND	54 ND	52 ND ND ND ND 0.30 ND ND ND	45 ND ND ND ND 0.46 ND ND ND	46 ND	72 ND ND ND ND 0.24 ND ND	54 ND ND ND ND 0.26 ND ND ND
Barium, Total, ICAP/MS Beryllium, Total, ICAP/MS Cadmium, Total, ICAP/MS Copper, Total, ICAP/MS Chromium, Total, ICAP/MS Hexavalent Chromium Lead, Total, ICAP/MS Nickel, Total, ICAP/MS Selenium, Total, ICAP/MS Silver, Total, ICAP/MS	ug/l ug/l ug/l ug/l ug/l ug/l ug/l ug/l	1000 4 5 1300 50 15 100 50 100	P P P P P P S	22 ND	22 ND	54  ND  ND  ND  ND  ND  ND  ND  ND  ND  N	ND N	130  ND  ND  ND  ND  ND  ND  ND  ND  ND  N	130 ND ND ND 1.1 0.52 ND	54  ND  ND  ND  ND  ND  ND  ND  ND  ND  N	52 ND ND ND ND ND 0.30 ND ND ND ND	45 ND ND ND ND 0.46 ND ND ND ND	46 ND	72 ND ND ND ND ND 0.24 ND ND ND ND	54 ND
Barium, Total, ICAP/MS Beryllium, Total, ICAP/MS Cadmium, Total, ICAP/MS Copper, Total, ICAP/MS Chromium, Total, ICAP/MS Hexavalent Chromium Lead, Total, ICAP/MS Nickel, Total, ICAP/MS Selenium, Total, ICAP/MS Silver, Total, ICAP/MS Thallium, Total, ICAP/MS	ug/l ug/l ug/l ug/l ug/l ug/l ug/l ug/l	1000 4 5 1300 50 15 100 50 100 2	P P P P P P P P P P P P P P P P P P P	22 ND	22 ND	54  ND  ND  ND  ND  ND  ND  ND  ND  ND  N	ND N	130  ND  ND  ND  ND  ND  ND  ND  ND  ND  N	130  ND  ND  ND  1.1  0.52  ND  ND  ND  ND  ND  ND  ND  ND  ND  N	54  ND  ND  ND  ND  ND  ND  ND  ND  ND  N	52 ND ND ND ND ND 0.30 ND ND ND ND ND ND ND	45 ND	46 ND	72 ND ND ND ND ND 0.24 ND ND ND ND ND	54  ND  ND  ND  ND  ND  ND  ND  ND  ND  N
Barium, Total, ICAP/MS Beryllium, Total, ICAP/MS Cadmium, Total, ICAP/MS Copper, Total, ICAP/MS Chromium, Total, ICAP/MS Hexavalent Chromium Lead, Total, ICAP/MS Nickel, Total, ICAP/MS Selenium, Total, ICAP/MS Silver, Total, ICAP/MS Thallium, Total, ICAP/MS Zinc, Total, ICAP/MS	ug/l ug/l ug/l ug/l ug/l ug/l ug/l ug/l	1000 4 5 1300 50 15 100 50 100	P P P P P P S	22 ND	22 ND	54  ND  ND  ND  ND  ND  ND  ND  ND  ND  N	ND N	130  ND  ND  ND  ND  ND  ND  ND  ND  ND  N	130 ND ND ND 1.1 0.52 ND	54  ND  ND  ND  ND  ND  ND  ND  ND  ND  N	52 ND ND ND ND ND 0.30 ND ND ND ND	45 ND ND ND ND 0.46 ND ND ND ND	46 ND	72 ND ND ND ND ND 0.24 ND ND ND ND	54 ND
Barium, Total, ICAP/MS Beryllium, Total, ICAP/MS Cadmium, Total, ICAP/MS Copper, Total, ICAP/MS Chromium, Total, ICAP/MS Hexavalent Chromium Lead, Total, ICAP/MS Silver, Total, ICAP/MS Silver, Total, ICAP/MS Thallium, Total, ICAP/MS Zinc, Total, ICAP/MS Volatile Organic Compounds	ug/l ug/l ug/l ug/l ug/l ug/l ug/l ug/l	1000 4 5 1300 50 15 100 50 100 2 5000	P P P P P P S P S S	22 ND	22 ND	54 ND	ND N	130 ND	130 ND ND ND 1.1 0.52 ND	54 ND	52 ND ND ND ND 0.30 ND ND ND ND ND ND ND ND ND ND	45 ND ND ND ND 0.46 ND ND ND ND ND ND ND ND ND ND	46 ND	72 ND ND ND ND 0.24 ND ND ND ND ND ND	54 ND
Barium, Total, ICAP/MS Beryllium, Total, ICAP/MS Cadmium, Total, ICAP/MS Cadmium, Total, ICAP/MS Copper, Total, ICAP/MS Chromium, Total, ICAP/MS Hexavalent Chromium Lead, Total, ICAP/MS Nickel, Total, ICAP/MS Selenium, Total, ICAP/MS Silver, Total, ICAP/MS Thallium, Total, ICAP/MS Zinc, Total, ICAP/MS Volatile Organic Compounds Trichloroethylene (TCE)	ug/l ug/l ug/l ug/l ug/l ug/l ug/l ug/l	1000 4 5 1300 50 15 100 50 100 2	P P P P P P S P P	22 ND	22 ND	54  ND  ND  ND  ND  ND  ND  ND  ND  ND  N	ND N	130  ND  ND  ND  ND  ND  ND  ND  ND  ND  N	130  ND  ND  ND  1.1  0.52  ND  ND  ND  ND  ND  ND  ND  ND  ND  N	54  ND  ND  ND  ND  ND  ND  ND  ND  ND  N	52 ND ND ND ND ND 0.30 ND ND ND ND ND ND ND	45 ND	46 ND	72 ND ND ND ND ND 0.24 ND ND ND ND ND	54  ND  ND  ND  ND  ND  ND  ND  ND  ND  N
Barium, Total, ICAP/MS Beryllium, Total, ICAP/MS Cadmium, Total, ICAP/MS Cadmium, Total, ICAP/MS Copper, Total, ICAP/MS Chromium, Total, ICAP/MS Hexavalent Chromium Lead, Total, ICAP/MS Nickel, Total, ICAP/MS Selenium, Total, ICAP/MS Silver, Total, ICAP/MS Thallium, Total, ICAP/MS Zinc, Total, ICAP/MS Volatile Organic Compounds Trichloroethylene (TCE) Tetrachloroethylene (PCE)	ug/l ug/l ug/l ug/l ug/l ug/l ug/l ug/l	1000 4 5 1300 50 15 100 50 100 2 5000	P P P P P P S P S S	22 ND	22 ND	54 ND	ND N	130 ND	130 ND ND ND 1.1 0.52 ND	54 ND	52 ND ND ND ND 0.30 ND ND ND ND ND ND ND ND ND ND	45 ND ND ND ND 0.46 ND ND ND ND ND ND ND ND ND ND	46 ND	72 ND ND ND ND 0.24 ND ND ND ND ND ND	54 ND
Barium, Total, ICAP/MS Beryllium, Total, ICAP/MS Cadmium, Total, ICAP/MS Cadmium, Total, ICAP/MS Copper, Total, ICAP/MS Chromium, Total, ICAP/MS Hexavalent Chromium Lead, Total, ICAP/MS Nickel, Total, ICAP/MS Selenium, Total, ICAP/MS Silver, Total, ICAP/MS Thallium, Total, ICAP/MS Zinc, Total, ICAP/MS Volatile Organic Compounds Trichloroethylene (TCE)	ug/l ug/l ug/l ug/l ug/l ug/l ug/l ug/l	1000 4 5 1300 50 15 100 50 100 2 5000	P P P P P P S P P	22 ND ND ND ND ND ND ND ND ND ND	22 ND	54 ND	ND N	130 ND	130 ND ND ND 1.1 0.52 ND	54  ND  ND  ND  ND  ND  ND  ND  ND  ND  N	52 ND ND ND ND ND ND ND ND ND ND	45 ND ND ND ND 0.46 ND ND ND ND ND ND ND ND ND ND	46 ND	72 ND ND ND ND 0.24 ND ND ND ND ND ND ND	54  ND  ND  ND  ND  O.26  ND  ND  ND  ND  ND  ND  ND  ND  ND  N
Barium, Total, ICAP/MS Beryllium, Total, ICAP/MS Cadmium, Total, ICAP/MS Cadmium, Total, ICAP/MS Copper, Total, ICAP/MS Chromium, Total, ICAP/MS Hexavalent Chromium Lead, Total, ICAP/MS Nickel, Total, ICAP/MS Selenium, Total, ICAP/MS Silver, Total, ICAP/MS Thallium, Total, ICAP/MS Zinc, Total, ICAP/MS Volatile Organic Compounds Trichloroethylene (TCE) Tetrachloroethylene (PCE)	ug/l ug/l ug/l ug/l ug/l ug/l ug/l ug/l	1000 4 5 1300 50 15 100 50 100 2 5000	P P P P P P S P P P P P P P P P P P P P	22	22 ND	54 ND	ND N	130  ND  ND  ND  ND  ND  ND  ND  ND  ND  N	130 ND ND ND 1.1 0.52 ND	54  ND  ND  ND  ND  ND  ND  ND  ND  ND  N	52 ND ND ND ND ND ND ND ND ND ND	45 ND	46 ND	72 ND ND ND ND 0.24 ND ND ND ND ND ND ND ND	54  ND  ND  ND  ND  ND  ND  ND  ND  ND  N
Barium, Total, ICAP/MS Beryllium, Total, ICAP/MS Cadmium, Total, ICAP/MS Copper, Total, ICAP/MS Chromium, Total, ICAP/MS Chromium, Total, ICAP/MS Chromium, Total, ICAP/MS Nickel, Total, ICAP/MS Nickel, Total, ICAP/MS Selenium, Total, ICAP/MS Silver, Total, ICAP/MS Thallium, Total, ICAP/MS Thallium, Total, ICAP/MS Trotal, ICAP/MS Trotal, ICAP/MS Trotal, ICAP/MS Trotal, ICAP/MS Trotal, ICAP/MS Trichloroethylene (TCE) Tetrachloroethylene (PCE) 1,1-Dichloroethylene	ug/l ug/l ug/l ug/l ug/l ug/l ug/l ug/l	1000 4 5 1300 50 15 100 2 5000 50 6	P P P P P P P P P P P P P P P P P P P	22	22	54 ND	ND N	130 ND	130 ND ND ND ND 1.1 0.52 ND	54  ND  ND  ND  ND  ND  ND  ND  ND  ND  N	52  ND  ND  ND  ND  ND  ND  ND  ND  ND  N	45 ND	46 ND	72 ND	54  ND  ND  ND  ND  ND  ND  ND  ND  ND  N
Barium, Total, ICAP/MS Beryllium, Total, ICAP/MS Cadmium, Total, ICAP/MS Copper, Total, ICAP/MS Chromium, Total, ICAP/MS Chromium, Total, ICAP/MS Chromium, Total, ICAP/MS Nickel, Total, ICAP/MS Nickel, Total, ICAP/MS Selenium, Total, ICAP/MS Silver, Total, ICAP/MS Thallium, Total, ICAP/MS Zinc, Total, ICAP/MS Volatile Organic Compounds Trichloroethylene (TCE) Tetrachloroethylene (PCE) 1,1-Dichloroethylene cis-1,2-Dichloroethylene	ug/l ug/l ug/l ug/l ug/l ug/l ug/l ug/l	1000 4 5 1300 50 15 100 50 100 2 5000 5 6 6	P P P P P P P S P P S P P P P P P P P P	22	22	54 ND	ND N	130 ND	130 ND ND ND ND 1.1 1.0 0.52 ND	54 ND	52 ND	45 ND	46 ND	72 ND	54  ND  ND  ND  ND  ND  ND  ND  ND  ND  N
Barium, Total, ICAP/MS Beryllium, Total, ICAP/MS Cadmium, Total, ICAP/MS Cadmium, Total, ICAP/MS Copper, Total, ICAP/MS Chromium, Total, ICAP/MS Hexavalent Chromium Lead, Total, ICAP/MS Nickel, Total, ICAP/MS Selenium, Total, ICAP/MS Silver, Total, ICAP/MS Thallium, Total, ICAP/MS Zinc, Total, ICAP/MS Volatile Organic Compounds Trichloroethylene (TCE) 1,1-Dichloroethylene cis-1,2-Dichloroethylene trans-1,2-Dichloroethylene	ug/l ug/l ug/l ug/l ug/l ug/l ug/l ug/l	1000 4 5 1300 50 15 100 50 100 2 5000 5 6 6	P P P P P P P S P P S P P P P P P P P P	22	22	54 ND	ND N	130 ND	130 ND ND ND ND 1.1 0.52 ND	54 ND	52 ND	45 ND	46 ND	72 ND	54  ND  ND  ND  ND  ND  ND  ND  ND  ND  N
Barium, Total, ICAP/MS Beryllium, Total, ICAP/MS Cadmium, Total, ICAP/MS Cadmium, Total, ICAP/MS Copper, Total, ICAP/MS Chromium, Total, ICAP/MS Hexavalent Chromium Lead, Total, ICAP/MS Nickel, Total, ICAP/MS Selenium, Total, ICAP/MS Silver, Total, ICAP/MS Thallium, Total, ICAP/MS Zinc, Total, ICAP/MS Zinc, Total, ICAP/MS Trichloroethylene (TCE) 1,1-Dichloroethylene cis-1,2-Dichloroethylene trans-1,2-Dichloroethylene Chloroform (Trichloromethane)	ug/l ug/l ug/l ug/l ug/l ug/l ug/l ug/l	1000 4 5 1300 50 15 100 50 100 2 5000 5 6 6 10	P P P P P P P P P P P P P P P P P P P	22	22	54 ND	ND N	130 ND	130 ND ND ND ND 1.1 0.52 ND	54  ND  ND  ND  ND  ND  ND  ND  ND  ND  N	52 ND	45 ND	46   ND   ND   ND   ND   ND   ND   ND   N	72 ND	54  ND  ND  ND  ND  ND  ND  ND  ND  ND  N
Barium, Total, ICAP/MS Beryllium, Total, ICAP/MS Cadmium, Total, ICAP/MS Cadmium, Total, ICAP/MS Copper, Total, ICAP/MS Chromium, Total, ICAP/MS Hexavalent Chromium Lead, Total, ICAP/MS Nickel, Total, ICAP/MS Selenium, Total, ICAP/MS Silver, Total, ICAP/MS Thallium, Total, ICAP/MS Thallium, Total, ICAP/MS Zinc, Total, ICAP/MS Trichloroethylene (TCE) Tetrachloroethylene (PCE) 1,1-Dichloroethylene trans-1,2-Dichloroethylene Chloroform (Trichloromethane) Carbon Tetrachloride	ug/l ug/l ug/l ug/l ug/l ug/l ug/l ug/l	1000 4 5 1300 50 15 100 50 100 2 5000 5 6 6 10 0.5	P P P P P P P P P P P P P P P P P P P	22	22	54 ND	ND N	130 ND	130 ND ND ND ND 1.1 0.52 ND	54  ND  ND  ND  ND  ND  ND  ND  ND  ND  N	52 ND	45 ND	46   ND   ND   ND   ND   ND   ND   ND   N	72 ND	54  ND  ND  ND  ND  ND  ND  ND  ND  ND  N
Barium, Total, ICAP/MS Beryllium, Total, ICAP/MS Cadmium, Total, ICAP/MS Cadmium, Total, ICAP/MS Copper, Total, ICAP/MS Chromium, Total, ICAP/MS Hexavalent Chromium Lead, Total, ICAP/MS Nickel, Total, ICAP/MS Selenium, Total, ICAP/MS Silver, Total, ICAP/MS Thallium, Total, ICAP/MS Thallium, Total, ICAP/MS Volatile Organic Compounds Trichloroethylene (TCE) Tetrachloroethylene (PCE) 1,1-Dichloroethylene trans-1,2-Dichloroethylene Chloroform (Trichloromethane) Carbon Tetrachloride 1,1-Dichloroethylene	ug/l ug/l ug/l ug/l ug/l ug/l ug/l ug/l	1000 4 5 1300 50 15 100 50 100 2 5000 5 6 6 10 0.5 5	P P P P P P P P P P P P P P P P P P P	22	22	54 ND	ND N	130 ND	130   ND   ND   ND   ND   ND   ND   ND   N	54  ND  ND  ND  ND  ND  ND  ND  ND  ND  N	52 ND	45 ND	46   ND   ND   ND   ND   ND   ND   ND   N	72 ND	54  ND  ND  ND  ND  ND  ND  ND  ND  ND  N
Barium, Total, ICAP/MS Beryllium, Total, ICAP/MS Cadmium, Total, ICAP/MS Cadmium, Total, ICAP/MS Copper, Total, ICAP/MS Chromium, Total, ICAP/MS Chromium, Total, ICAP/MS Lead, Total, ICAP/MS Nickel, Total, ICAP/MS Nickel, Total, ICAP/MS Silver, Total, ICAP/MS Silver, Total, ICAP/MS Thallium, Total, ICAP/MS Thallium, Total, ICAP/MS Trichloroethylene (TCE) Tetrachloroethylene (PCE) 1,1-Dichloroethylene cis-1,2-Dichloroethylene trans-1,2-Dichloroethylene Chloroform (Trichloromethane) Carbon Tetrachloride 1,1-Dichloroethane 1,2-Dichloroethane 1,2-Dichloroethane 1,2-Dichloroethane 1,2-Dichloroethane 1,2-Dichloroethane 1,2-Dichloroethane 1,2-Dichloroethane	ug/l ug/l ug/l ug/l ug/l ug/l ug/l ug/l	1000 4 5 1300 50 15 100 2 5000 5 6 6 10 0.5 5 0.5 100	P P P P P P P P P P P P P P P P P P P	22	22	54 ND	ND N	130 ND	130 ND ND ND ND 1.1 0.52 ND	54  ND  ND  ND  ND  ND  ND  ND  ND  ND  N	52 ND	45 ND	46   ND   ND   ND   ND   ND   ND   ND   N	72 ND	54  ND  ND  ND  ND  ND  ND  ND  ND  ND  N
Barium, Total, ICAP/MS Beryllium, Total, ICAP/MS Cadmium, Total, ICAP/MS Cadmium, Total, ICAP/MS Copper, Total, ICAP/MS Chromium, Total, ICAP/MS Chromium, Total, ICAP/MS Lead, Total, ICAP/MS Nickel, Total, ICAP/MS Nickel, Total, ICAP/MS Silver, Total, ICAP/MS Silver, Total, ICAP/MS Thallium, Total, ICAP/MS Thallium, Total, ICAP/MS Trotal, ICAP/MS Trichloroethylene (TCE) Tetrachloroethylene (PCE) 1,1-Dichloroethylene trans-1,2-Dichloroethylene trans-1,2-Dichloroethylene Carbon Tetrachloride 1,1-Dichloroethane 1,2-Dichloroethane	ug/l ug/l ug/l ug/l ug/l ug/l ug/l ug/l	1000 4 5 1300 50 15 100 50 100 2 5000 5 6 6 10 0.5 5 0.5 100 100 100 100 100 100 100 10	P P P P P P P P P P P P P P P P P P P	22 ND	22 ND	54 ND	ND N	130   ND   ND   ND   ND   ND   ND   ND   N	130 ND ND ND ND 1.1 0.52 ND	54 ND	52 ND	45 ND	46 ND	72 ND	54  ND  ND  ND  ND  ND  ND  ND  ND  ND  N
Barium, Total, ICAP/MS Beryllium, Total, ICAP/MS Cadmium, Total, ICAP/MS Copper, Total, ICAP/MS Chromium, Total, ICAP/MS Chromium, Total, ICAP/MS Chromium, Total, ICAP/MS Chromium, Total, ICAP/MS Nickel, Total, ICAP/MS Nickel, Total, ICAP/MS Selenium, Total, ICAP/MS Silver, Total, ICAP/MS Thallium, Total, ICAP/MS Zinc, Total, ICAP/MS Zinc, Total, ICAP/MS Trichloroethylene (TCE) Tetrachloroethylene (PCE) 1,1-Dichloroethylene cis-1,2-Dichloroethylene trans-1,2-Dichloroethylene Chloroform (Trichloromethane) Carbon Tetrachloride 1,1-Dichloroethane 1,2-Dichloroethane Fluorotrichloromethane-Freon11 Freon 113 Isopropylbenzene	ug/l ug/l ug/l ug/l ug/l ug/l ug/l ug/l	1000 4 5 1300 50 15 100 2 5000 5 6 6 10 0.5 5 0.5 150 0.5 100 100 100 100 100 100 100 10	P P P P P P P N	22 ND	22	54 ND	ND N	130 ND	130 ND ND ND ND 1.1 1.0 0.52 ND	54 ND	52 ND	45 ND	46   ND   ND   ND   ND   ND   ND   ND   N	72 ND	54  ND  ND  ND  ND  ND  ND  ND  ND  ND  N
Barium, Total, ICAP/MS Beryllium, Total, ICAP/MS Beryllium, Total, ICAP/MS Cadmium, Total, ICAP/MS Copper, Total, ICAP/MS Chromium, Total, ICAP/MS Hexavalent Chromium Lead, Total, ICAP/MS Nickel, Total, ICAP/MS Silver, Total, ICAP/MS Silver, Total, ICAP/MS Silver, Total, ICAP/MS Thallium, Total, ICAP/MS Thallium, Total, ICAP/MS Trichloroethylene (TCE) Tetrachloroethylene (PCE) 1,1-Dichloroethylene trans-1,2-Dichloroethylene Chloroform (Trichloromethane) Carbon Tetrachloride 1,1-Dichloroethane 1,2-Dichloroethane Fluorotrichloromethane-Freon11 Freon 113 Isopropylbenzene Dichlorodifluoromethane	ug/l ug/l ug/l ug/l ug/l ug/l ug/l ug/l	1000 4 5 1300 50 15 100 2 5000 5 6 6 10 0.5 5 0.5 150 1200 770 1000	P P P P P P P P P P P P P P P P P P P	22 ND	22	54 ND	ND N	130 ND	130 ND ND ND ND 1.1 0.52 ND	54  ND  ND  ND  ND  ND  ND  ND  ND  ND  N	52 ND	45 ND	46   ND   ND   ND   ND   ND   ND   ND   N	72 ND	54  ND  ND  ND  ND  ND  ND  ND  ND  ND  N
Barium, Total, ICAP/MS Beryllium, Total, ICAP/MS Beryllium, Total, ICAP/MS Cadmium, Total, ICAP/MS Copper, Total, ICAP/MS Chromium, Total, ICAP/MS Chromium, Total, ICAP/MS Hexavalent Chromium Lead, Total, ICAP/MS Nickel, Total, ICAP/MS Silver, Total, ICAP/MS Silver, Total, ICAP/MS Thallium, Total, ICAP/MS Zinc, Total, ICAP/MS Zinc, Total, ICAP/MS Trichloroethylene (TCE) Tetrachloroethylene (PCE) 1,1-Dichloroethylene cis-1,2-Dichloroethylene trans-1,2-Dichloroethylene Chloroform (Trichloromethane) Carbon Tetrachloride 1,1-Dichloroethane 1,2-Dichloroethane 1,2-Dichloroethane 1,2-Dichloromethane Treon 113 Isopropylbenzene Dichlorodifluoromethane m,p-Xylenes	ug/l ug/l ug/l ug/l ug/l ug/l ug/l ug/l	1000 4 5 1300 50 100 2 5000 5 6 6 10 0.5 5 0.5 1500 0.5 1000	P P P P P P P P P P P P P P P P P P P	22 ND	22	54 ND	ND N	130 ND	130   ND   ND   ND   ND   ND   ND   ND   N	54 ND	52 ND	45 ND	46   ND   ND   ND   ND   ND   ND   ND   N	72 ND	54  ND  ND  ND  ND  ND  ND  ND  ND  ND  N
Barium, Total, ICAP/MS Beryllium, Total, ICAP/MS Beryllium, Total, ICAP/MS Cadmium, Total, ICAP/MS Copper, Total, ICAP/MS Chromium, Total, ICAP/MS Chromium, Total, ICAP/MS Hexavalent Chromium Lead, Total, ICAP/MS Nickel, Total, ICAP/MS Selenium, Total, ICAP/MS Silver, Total, ICAP/MS Thallium, Total, ICAP/MS Zinc, Total, ICAP/MS Trichloroethylene (TCE) Tetrachloroethylene (PCE) 1,1-Dichloroethylene cis-1,2-Dichloroethylene trans-1,2-Dichloroethylene Chloroform (Trichloromethane) 1,2-Dichloroethane 1,2-Dichloroethane 1,2-Dichloroethane Fluorotrichloromethane Fluorotrichloromethane Dichlorodifluoromethane Dichlorodifluoromethane Dichlorodifluoromethane Dichlorodifluoromethane m.p-Xylenes Methylene Chloride	ug/l ug/l ug/l ug/l ug/l ug/l ug/l ug/l	1000 4 5 1300 50 15 100 2 5000 5 6 6 10 0.5 5 0.5 15 0.5 5 0.5 10 0.5 5 0.5 0.5 0.5 0.5 0.5 0.5	P P P P P P P S S P P P P P P P P P P P	22 ND	22	54  ND  ND  ND  ND  ND  ND  ND  ND  ND  N	ND N	130	130   ND   ND   ND   ND   ND   ND   ND   N	54  ND  ND  ND  ND  ND  ND  ND  ND  ND  N	52 ND	45 ND	46   ND   ND   ND   ND   ND   ND   ND   N	72 ND	54  ND  ND  ND  ND  ND  ND  ND  ND  ND  N
Barium, Total, ICAP/MS Beryllium, Total, ICAP/MS Beryllium, Total, ICAP/MS Cadmium, Total, ICAP/MS Copper, Total, ICAP/MS Chromium, Total, ICAP/MS Chromium, Total, ICAP/MS Hexavalent Chromium Lead, Total, ICAP/MS Nickel, Total, ICAP/MS Selenium, Total, ICAP/MS Silver, Total, ICAP/MS Silver, Total, ICAP/MS Thallium, Total, ICAP/MS Thallium, Total, ICAP/MS Trichloroethylene (TCE) Tetrachloroethylene (PCE) 1,1-Dichloroethylene trans-1,2-Dichloroethylene Chloroform (Trichloromethane) 1,2-Dichloroethane 1,2-Dichloroethane Fluorotrichloromethane-Freon11 Freon 113 Isopropylbenzene Dichlorodifluoromethane m.p-Xylenes Methylene Chloride Toluene	ug/l ug/l ug/l ug/l ug/l ug/l ug/l ug/l	1000 4 5 1300 50 15 100 2 5000 5 5 6 6 6 10 0.5 5 0.5 150 1200 1700 1200 1750 1500 1500 1000 1	P P P P P P P S S P P P P P P P P P P P	22 ND	22	54 ND	ND N	130	130   ND   ND   ND   ND   ND   ND   ND   N	54  ND  ND  ND  ND  ND  ND  ND  ND  ND  N	52 ND	45 ND	46	72 ND	54  ND  ND  ND  ND  ND  ND  ND  ND  ND  N
Barium, Total, ICAP/MS Beryllium, Total, ICAP/MS Cadmium, Total, ICAP/MS Cadmium, Total, ICAP/MS Copper, Total, ICAP/MS Chromium, Total, ICAP/MS Chromium, Total, ICAP/MS Hexavalent Chromium Lead, Total, ICAP/MS Nickel, Total, ICAP/MS Selenium, Total, ICAP/MS Silver, Total, ICAP/MS Silver, Total, ICAP/MS Thallium, Total, ICAP/MS Thallium, Total, ICAP/MS Volatile Organic Compounds Trichloroethylene (TCE) Tetrachloroethylene (PCE) 1,1-Dichloroethylene trans-1,2-Dichloroethylene Chloroform (Trichloromethane) Carbon Tetrachloride 1,1-Dichloroethane 1,2-Dichloroethylene I,2-Dichloroethylene I,2-Dichloroethylene Chloroform (Trichloromethane) Dichlorodithuromethane Ilasopropylbenzene Dichlorodifluoromethane mp-Xylenes Methylene Chloride Toluene Ethylbenzene	ug/l ug/l ug/l ug/l ug/l ug/l ug/l ug/l	1000 4 5 1300 50 100 2 5000 5 5 6 6 6 10 0.5 5 0.5 150 1200 1750	P P P P P P P S S P P P P P P P P P P P	22	22	54 ND	ND	130 ND	130 ND	54  ND  ND  ND  ND  ND  ND  ND  ND  ND  N	52 ND	45 ND	46   ND   ND   ND   ND   ND   ND   ND   N	72 ND	54  ND  ND  ND  ND  ND  ND  ND  ND  ND  N
Barium, Total, ICAP/MS Beryllium, Total, ICAP/MS Cadmium, Total, ICAP/MS Copper, Total, ICAP/MS Chromium, Total, ICAP/MS Chromium, Total, ICAP/MS Chromium, Total, ICAP/MS Chromium, Total, ICAP/MS Nickel, Total, ICAP/MS Nickel, Total, ICAP/MS Silver, Total, ICAP/MS Silver, Total, ICAP/MS Thallium, Total, ICAP/MS Thallium, Total, ICAP/MS Thallium, Total, ICAP/MS Trichloroethylene (PCE) I,1-Dichloroethylene (PCE) I,1-Dichloroethylene trans-1,2-Dichloroethylene trans-1,2-Dichloroethylene I,2-Dichloroethylene I,1-Dichloroethylene I,1-Dichloroethylene I,2-Dichloroethylene Dichloroethane I,2-Dichloroethane I,2-Dichloroethane I,2-Dichloroethane Dichlorodifluoromethane-Freon11 Freon 113 Isopropylbenzene Dichlorodifluoromethane m,p-Xylenes Methylene Chloride Toluene Ethylbenzene Benzene	ug/l ug/l ug/l ug/l ug/l ug/l ug/l ug/l	1000 4 5 1300 50 100 2 5000 5 6 6 10 0.5 5 0.5 1200 770 1000 1750 1000	P P P P P P P P P P P P P P P P P P P	22 ND	22 ND	54 ND	ND N	130 ND	130 ND	54 ND	52 ND	45 ND	46 ND	72 ND	54  ND  ND  ND  ND  ND  ND  ND  ND  ND  N
Barium, Total, ICAP/MS Beryllium, Total, ICAP/MS Cadmium, Total, ICAP/MS Cadmium, Total, ICAP/MS Copper, Total, ICAP/MS Chromium, Total, ICAP/MS Chromium, Total, ICAP/MS Hexavalent Chromium Lead, Total, ICAP/MS Nickel, Total, ICAP/MS Selenium, Total, ICAP/MS Silver, Total, ICAP/MS Silver, Total, ICAP/MS Thallium, Total, ICAP/MS Thallium, Total, ICAP/MS Volatile Organic Compounds Trichloroethylene (TCE) Tetrachloroethylene (PCE) 1,1-Dichloroethylene trans-1,2-Dichloroethylene Chloroform (Trichloromethane) Carbon Tetrachloride 1,1-Dichloroethane 1,2-Dichloroethylene I,2-Dichloroethylene I,2-Dichloroethylene Chloroform (Trichloromethane) Dichlorodithuromethane I,2-Dichloroethylene I,2-Dichloroethylene Ly-Dichloroethylene Ly-Dichloroethylen	ug/l ug/l ug/l ug/l ug/l ug/l ug/l ug/l	1000 4 5 1300 50 100 2 5000 5 5 6 6 6 10 0.5 5 0.5 150 1200 1750	P P P P P P P S S P P P P P P P P P P P	22	22	54 ND	ND	130 ND	130 ND	54  ND  ND  ND  ND  ND  ND  ND  ND  ND  N	52 ND	45 ND	46   ND   ND   ND   ND   ND   ND   ND   N	72 ND	54  ND  ND  ND  ND  ND  ND  ND  ND  ND  N

Page 25 of 30

								uge 25		al R	each 7	<del></del>					
Constituents	sc.	د	a)	700	ne 1	701	ne 2	701	ne 3		ne 4		ne 5	700	ne 6	70	ne 7
	Units	MCL	Type	05/12/11	09/21/11	05/12/11	09/21/11	05/12/11	09/21/11	05/12/11	09/21/11	05/24/11	09/21/11	05/12/11	09/21/11	05/12/11	09/21/11
General Minerals																	
Total Dissolved Solid (TDS)	mg/l	1000	S	310	320	230	240	210	210	270	290	220	200	520	500	1700	2200
Cation Sum	meq/l			5 4.9	4.6 4.7	3.5	3.7	3.3	3.4	4.2	4.3	3.3	3.5	8.2 8.4	7.6	27 29	27 29
Anion Sum Iron, Total, ICAP	meq/l mg/l	0.30	S	0.045	0.046	3.8 0.026	3.6 0.024	3.6 0.022	ND	0.04	0.042	ND	3.4 ND	ND	7.7 ND	0.055	0.1
Manganese, Total, ICAP/MS	ug/l	50	S	7.7	9.2	3.5	4.3	2.4	2.6	7.6	9	7	7.7	93	94	ND	640
Turbidity	NTU	5	S	0.46	0.94	0.8	1	1.1	1.2	1.3	1.9	4.6	10	0.35	0.17	0.13	0.53
Alkalinity	mg/l			220	210	160	160	160	150	190	190	120	120	120	120	180	180
Boron	mg/l	1	N	0.24	0.22	0.14	0.14	0.19	0.18	0.24	0.23	0.083	0.068	0.14	0.13	0.16	0.12
Bicarbonate as HCO3,calculated Calcium, Total, ICAP	mg/l mg/l			260 4.7	260 4.6	200 3.1	190 3.6	190 2.7	180 3.2	230 5.2	230 5.5	150 8.9	150 9.8	150 68	140 62	210 260	220 260
Carbonate as CO3, Calculated	mg/l			5	4.1	6	4.6	5.8	4.6	2.4	2.8	3.4	ND	ND	ND	ND	ND
Hardness (Total, as CaCO3)	mg/l			15	14	9.2	11	8.9	9.6	16	17	26	28	220	200	880	880
Chloride	mg/l	500	S	18	17	16	15	15	14	20	19	20	13	89	84	760	760
Fluoride	mg/l	2	P	0.43	0.42	0.53	0.51	0.59	0.57	0.79	0.78	0.55	0.5	0.35	0.34	0.38	0.37
Hydroxide as OH, Calculated	mg/l			ND	ND 0.05	ND	ND	ND 0.055	ND	ND 0.15	ND	ND 0.22	ND 0.071	ND 0.70	ND 0.56	ND	ND
Langelier Index - 25 degree Magnesium, Total, ICAP	None None			0.1	-0.95 0.66	0.0068	-0.9 0.44	-0.055 0.49	-0.094 0.43	-0.15 0.68	-0.069 0.72	0.23	-0.071 0.85	0.79	0.56	1.3	1.2 57
Mercury	ug/l	2	P	ND	ND	ND	ND	ND	ND	ND	ND	ND	ND	ND	ND	ND	ND
Nitrate-N by IC	mg/l	10	P	ND	ND	ND	ND	ND	ND	ND	ND	ND	ND	ND	ND	ND	ND
Nitrite, Nitrogen by IC	mg/l	1	P	ND	ND	ND	ND	ND	ND	ND	ND	ND	ND	ND	ND	ND	ND
Potassium, Total, ICAP	mg/l			1.1	ND	ND	ND	ND	ND	1	ND	1.2	1.2	2.9	2.6	7.5	6.8
Sodium, Total, ICAP	mg/l	500	6	110	100	76	80	72 ND	74 ND	89	92 ND	64	68	85	79	220	220
Sulfate Surfactants	mg/l mg/l	500 0.5	S	ND ND	ND ND	1 ND	1 ND	ND ND	ND ND	1 ND	ND ND	31 ND	29 ND	160 ND	140 ND	180 ND	160 ND
Total Nitrate, Nitrite-N, CALC	mg/l	10	P	ND ND	ND ND	ND ND	ND ND	ND ND	ND ND	ND ND	ND ND	ND ND	ND ND	ND ND	ND ND	ND ND	ND ND
Total Organic Carbon	mg/l			7.8	14	4.4	3.8	3.7	4.1	6.1	8.6	1.3	1.3	1.6	1.7	1.4	0.74
Carbon Dioxide	mg/l			ND	ND	ND	ND	ND	ND	2.3	ND	ND	ND	ND	2.1	3.3	4.3
General Physical Properties			_											_		_	
Apparent Color	ACU Units	15	S	300 8.5	200 8.4	100 8.7	75 8.6	100 8.7	100 8.6	8.2	100 8.3	15 8.6	<b>20</b> 8.2	5 8.2	ND 8	5 8	ND 7.9
Lab pH Odor	TON	3	S	2	2	8.7	2	8.7	8.0	8.2	2	8.0	8.2	2	1	3	2
pH of CaCO3 saturation(25C)	Units	3		8.4	9.3	8.7	9.5	8.7	8.7	8.4	8.4	8.3	8.3	7.4	7.5	6.7	6.7
pH of CaCO3 saturation(60C)	Units			7.9	8.9	8.2	9	8.3	8.2	7.9	7.9	7.9	7.8	7	7	6.3	6.2
Specific Conductance	umho/cm	1600	S	450	450	340	350	320	340	400	410	350	340	820	770	3000	2800
Metals			_	l			l					l	l	l	l		
Aluminum, Total, ICAP/MS	ug/l	1000	P	33	33 ND	41 ND	38 ND	33	31	24 ND	26 ND	30	21	ND	ND	ND	ND
Antimony, Total, ICAP/MS Arsenic, Total, ICAP/MS	ug/l ug/l	6 10	P P	ND ND	ND ND	ND ND	ND ND	ND ND	ND ND	ND ND	ND ND	ND 2.9	ND 2	ND 2.9	ND 1.8	ND ND	ND 6
Barium, Total, ICAP/MS	ug/l	1000	P	7.3	6.8	3.4	3.6	3.9	3.6	5	5.2	12	13	79	89	ND ND	140
Beryllium, Total, ICAP/MS	ug/l	4	P	ND	ND	ND	ND	ND	ND	ND	ND	ND	ND	ND	ND	ND	ND
Cadmium, Total, ICAP/MS	ug/l	5	P	ND	ND	ND	ND	ND	ND	ND	ND	ND	ND	ND	ND	ND	ND
Copper, Total, ICAP/MS	ug/l	1300	P	ND	ND	ND	ND	ND	ND	ND	ND	ND	ND	ND	ND	ND	ND
Chromium, Total, ICAP/MS	ug/l	50	P	ND	ND	ND	ND	ND	ND	ND	ND	1.4	ND	2.1	ND	ND	4.8
Hexavalent Chromium	ug/l			ND	0.038	ND	0.029	ND	0.026	ND	0.048	0.1	ND	ND	ND	ND	ND
Lead, Total, ICAP/MS	ug/l	15	P	ND	ND	ND	ND	ND	ND	ND	ND	ND	ND	ND	ND	ND	ND
Nickel, Total, ICAP/MS	ug/l	100	P	ND	ND	ND	ND	ND	ND	ND	ND	ND	ND	ND	ND	ND	ND
Selenium, Total, ICAP/MS Silver, Total, ICAP/MS	ug/l	50	P	ND ND	ND ND	ND ND	ND ND	ND ND	ND ND	ND ND	ND ND	ND ND	ND ND	ND ND	ND ND	ND ND	ND ND
Thallium, Total, ICAP/MS	ug/l ug/l	100	P	ND ND	ND ND	ND ND	ND ND	ND ND	ND ND	ND ND	ND ND	ND ND	ND ND	ND ND	ND ND	ND ND	ND ND
Zinc, Total, ICAP/MS	ug/l	5000	S	ND	ND	ND	ND	ND	ND	ND	ND	ND	ND	ND	ND	ND	ND
Volatile Organic Compounds	-5.																
Trichloroethylene (TCE)	ug/l	5	P	ND	ND	ND	ND	ND	ND	ND	ND	ND	ND	ND	ND	ND	ND
Tetrachloroethylene (PCE)	ug/l	5	P	ND	ND	ND	ND	ND	ND	ND	ND	ND	ND	ND	ND	ND	ND
1,1-Dichloroethylene	ug/l	6	P	ND	ND	ND	ND	ND	ND	ND	ND	ND	ND	ND	ND	ND	ND
cis-1,2-Dichloroethylene	ug/l	6	P	ND	ND	ND	ND	ND	ND	ND	ND	ND	ND	ND	ND	ND	ND
trans-1,2-Dichloroethylene	ug/l	10	P	ND	ND	ND	ND	ND	ND	ND	ND	ND	ND	ND	ND	ND	ND
Chloroform (Trichloromethane)	ug/l	0.5	P	ND ND	ND ND	ND ND	ND ND	ND ND	ND ND	ND ND	ND ND	ND ND	ND ND	ND ND	ND ND	ND ND	ND
Carbon Tetrachloride 1,1-Dichloroethane	ug/l ug/l	0.5	P	ND ND	ND ND	ND ND	ND ND	ND ND	ND ND	ND ND	ND ND	ND ND	ND ND	ND ND	ND ND	ND ND	ND ND
1,2-Dichloroethane	ug/l	0.5	P	ND	ND ND	ND ND	ND ND	ND ND	ND ND	ND	ND ND	ND ND	ND ND	ND ND	ND ND	ND ND	ND ND
Fluorotrichloromethane-Freon11	ug/l	150	P	ND	ND	ND	ND	ND	ND	ND	ND	ND	ND	ND	ND	ND	ND
Freon 113	ug/l	1200	P	ND	ND	ND	ND	ND	ND	ND	ND	ND	ND	ND	ND	ND	ND
Isopropylbenzene	ug/l	770	N	ND	ND	ND	ND	ND	ND	ND	ND	ND	ND	ND	ND	ND	ND
Dichlorodifluoromethane	ug/l	1000	N	ND	ND	ND	ND	ND	ND	ND	ND	ND	ND	ND	ND	ND	ND
m,p-Xylenes	ug/l	1750	P	ND	ND	ND	ND	ND	ND	ND	ND	ND	ND	ND	ND	ND	ND
Methylene Chloride	ug/l	5	P	ND	ND	ND	ND	ND	ND	ND	ND	ND	ND	ND	ND	ND	ND
Toluene	ug/l	150	P	ND	ND	ND	ND	ND	ND	ND	ND	ND	ND	ND	ND	ND	ND
Ethylbenzene Benzene	ug/l	300	N P	ND ND	ND ND	ND ND	ND ND	ND ND	ND ND	ND ND	ND ND	ND ND	ND ND	ND ND	ND ND	ND ND	ND ND
Benzene MTBE	ug/l ug/l	1 13	P	ND ND	ND ND	ND ND	ND ND	ND ND	ND ND	ND ND	ND ND	ND ND	ND ND	ND ND	ND ND	ND ND	ND ND
Perchlorate	ug/l	6	P	ND	ND	ND	ND	ND	ND	ND	ND	ND ND	ND	ND ND	ND ND	ND ND	ND ND
- cremorate	ug/1	J		1417	עויו	1111	עויי	1111	1110	1110	1110	1110	עויי	1110	1410	1110	1410

Page 26 of 30

Constituents						1.	age 20 01 3		Gate #1				
Constituents	Units	MCL	Type	Zoi 05/19/11	ne 1 09/29/11	Zoi 05/19/11	ne 2 09/29/11	Zoi 05/19/11	ne 3 09/29/11	Zoi 05/19/11	ne 4 09/29/11	Zon 05/19/11	ne 5 09/29/11
General Minerals	_			05/17/11	0)/2)/11	05/17/11	0)/2)/11	05/17/11	0)/2)/11	00/19/11	0)/2)/11	05/15/11	0)/2)/11
Total Dissolved Solid (TDS)	mg/l	1000	S	300	300	410	390	420	410	470	430	570	550
Cation Sum	meq/l			5.1	5.3	6.7	6.8	6.8	7	6.8	7.5	9.4	9.6
Anion Sum	meq/l			5.1	5	6.6	6.6	6.6	6.9	7.2	7.3	9.4	9.3
Iron, Total, ICAP	mg/l	0.30	S	0.03	0.039	ND	ND	ND	ND	ND	ND	0.08	0.074
Manganese, Total, ICAP/MS	ug/l	50	S	45	44	ND	ND	ND	ND	ND	ND	120	120
Turbidity	NTU	5	S	0.11	0.24	0.32	0.52	0.71	1.1	0.84	1.5	0.46	0.66
Alkalinity	mg/l			170	160	140	140	150	150	160	150	200	190
Boron	mg/l	1	N	0.11	0.12	0.15	0.16	0.12	0.12	0.16	0.17	0.14	0.14
Bicarbonate as HCO3,calculated	mg/l			200	190	170	170	180	180	190	190	240	230
Calcium, Total, ICAP	mg/l			49	51	70	71	73	77	69	78	95	99
Carbonate as CO3, Calculated	mg/l			2.6	2	ND	ND	2	ND	ND	ND	ND	2.1
Hardness (Total, as CaCO3)	mg/l			150	160	230	230	250	260	230	260	350	350
Chloride	mg/l	500	S	21	22	52	54	48	49	60	62	110	100
Fluoride	mg/l	2	P	0.31	0.31	0.3	0.31	0.38	0.37	0.38	0.38	0.41	0.4
Hydroxide as OH, Calculated	mg/l			ND	ND	ND	ND	ND	ND	ND	ND	ND	ND
Langelier Index - 25 degree	None			0.84	0.75	0.8	0.71	0.91	0.84	0.83	0.8	0.99	1.1
Magnesium, Total, ICAP	None			7.9	8.1	13	13	16	16	14	15	26	26
Mercury	ug/l	2	P	ND	ND	ND	ND	ND	ND	ND	ND	ND	ND
Nitrate-N by IC	mg/l	10	P	ND	ND	2.1	2.2	2.3	2.4	2.1	2.2	ND	ND
Nitrite, Nitrogen by IC	mg/l	1	P	ND	ND	ND	ND	ND	ND	ND	ND	ND	ND
Potassium, Total, ICAP	mg/l			2.5	2.5	3.4	3.2	3	2.9	3	3.2	3.1	3
Sodium, Total, ICAP	mg/l			45	46	47	47	40	40	48	52	55	55
Sulfate	mg/l	500	S	54	55	100	100	100	110	110	110	110	120
Surfactants	mg/l	0.5	S	ND	ND	ND	ND	ND	ND	ND	ND	ND	ND
Total Nitrate, Nitrite-N, CALC	mg/l	10	P	ND	ND	2.1	2.2	2.3	2.4	2.1	2.2	ND	ND
Total Organic Carbon	mg/l			0.3	ND	ND	1.3	ND	ND	ND	0.31	0.67	0.65
Carbon Dioxide	mg/l			ND	2	ND	2.3	ND	2.3	2.2	2.6	3.3	2.7
General Physical Properties				ı	ı		ı	ı	1		ı		
Apparent Color	ACU	15	S	3	ND	ND	ND	ND	ND	ND	ND	ND	ND
Lab pH	Units			8.3	8.2	8.2	8.1	8.2	8.1	8.2	8.1	8.1	8.1
Odor	TON	3	S	1	1	1	1	1	2	2	1	1	1
pH of CaCO3 saturation(25C)	Units			7.4	7.4	7.4	7.4	7.3	7.3	7.3	7.3	7.1	7.1
pH of CaCO3 saturation(60C)	Units			7	7	6.9	6.9	6.9	6.8	6.9	6.8	6.6	6.6
Specific Conductance	umho/cm	1600	S	440	490	600	640	590	660	650	700	850	910
Metals	_		_										
Aluminum, Total, ICAP/MS	ug/l	1000	P	ND	ND	ND	ND	ND	ND	ND	ND	ND	ND
Antimony, Total, ICAP/MS	ug/l	6	P	ND	ND	ND	ND	ND	ND	ND	ND	ND	ND
Arsenic, Total, ICAP/MS	ug/l	10	P	2.4	2.2	2.7	2.7	2.6	2.6	2	2	2.3	2.3
Barium, Total, ICAP/MS		1000	P	130	120	89	87	150	140	70	68	230	220
, ,	ug/l	1000											ND
Beryllium, Total, ICAP/MS	ug/l ug/l	4	P	ND	ND	ND	ND	ND ND	ND	ND	ND	ND	
, ,			P P	ND ND		ND ND	ND ND		ND ND	ND ND		ND ND	ND
Beryllium, Total, ICAP/MS	ug/l	4	_		ND			ND			ND		
Beryllium, Total, ICAP/MS Cadmium, Total, ICAP/MS	ug/l ug/l	5	P	ND	ND ND	ND	ND	ND ND	ND	ND	ND ND	ND	ND
Beryllium, Total, ICAP/MS Cadmium, Total, ICAP/MS Copper, Total, ICAP/MS	ug/l ug/l ug/l	4 5 1300	P P	ND ND	ND ND ND	ND ND	ND ND	ND ND ND	ND ND	ND ND	ND ND ND	ND ND	ND ND
Beryllium, Total, ICAP/MS Cadmium, Total, ICAP/MS Copper, Total, ICAP/MS Chromium, Total, ICAP/MS	ug/l ug/l ug/l ug/l	4 5 1300	P P	ND ND ND	ND ND ND	ND ND ND	ND ND ND	ND ND ND 1.3	ND ND 1.5	ND ND 1.0	ND ND ND 1.3	ND ND ND	ND ND ND
Beryllium, Total, ICAP/MS Cadmium, Total, ICAP/MS Copper, Total, ICAP/MS Chromium, Total, ICAP/MS Hexavalent Chromium	ug/l ug/l ug/l ug/l ug/l ug/l ug/l	4 5 1300 50	P P P	ND ND ND	ND ND ND ND	ND ND ND 0.14	ND ND ND 0.12	ND ND ND 1.3 0.96	ND ND 1.5 1.0	ND ND 1.0 0.56	ND ND ND 1.3 0.54	ND ND ND ND	ND ND ND ND
Beryllium, Total, ICAP/MS Cadmium, Total, ICAP/MS Copper, Total, ICAP/MS Chromium, Total, ICAP/MS Hexavalent Chromium Lead, Total, ICAP/MS	ug/l ug/l ug/l ug/l ug/l	4 5 1300 50	P P P	ND ND ND ND	ND ND ND ND ND ND ND	ND ND ND 0.14 ND	ND ND ND 0.12 ND	ND ND ND 1.3 0.96 ND	ND ND 1.5 1.0 ND	ND ND 1.0 0.56 ND	ND ND ND 1.3 0.54 ND	ND ND ND ND	ND ND ND ND
Beryllium, Total, ICAP/MS Cadmium, Total, ICAP/MS Copper, Total, ICAP/MS Chromium, Total, ICAP/MS Hexavalent Chromium Lead, Total, ICAP/MS Nickel, Total, ICAP/MS	ug/l ug/l ug/l ug/l ug/l ug/l ug/l ug/l	4 5 1300 50 15 100	P P P	ND ND ND ND ND ND ND	ND	ND ND ND O.14 ND ND	ND ND ND O.12 ND ND	ND ND ND 1.3 0.96 ND	ND ND 1.5 1.0 ND	ND ND 1.0 0.56 ND ND	ND ND ND 1.3 0.54 ND	ND ND ND ND ND ND ND ND ND	ND ND ND ND ND ND ND
Beryllium, Total, ICAP/MS Cadmium, Total, ICAP/MS Copper, Total, ICAP/MS Chromium, Total, ICAP/MS Hexavalent Chromium Lead, Total, ICAP/MS Nickel, Total, ICAP/MS Selenium, Total, ICAP/MS Silver, Total, ICAP/MS	ug/l ug/l ug/l ug/l ug/l ug/l ug/l ug/l	4 5 1300 50 15 100 50	P P P P P	ND N	ND N	ND ND ND O.14 ND ND ND ND ND ND ND ND	ND ND ND O.12 ND ND ND ND ND ND ND ND	ND ND ND 1.3 0.96 ND ND ND ND ND ND	ND ND 1.5 1.0 ND ND ND ND ND ND ND ND	ND ND 1.0 0.56 ND ND ND ND ND	ND ND ND 1.3 0.54 ND ND ND ND ND ND ND	ND N	ND
Beryllium, Total, ICAP/MS Cadmium, Total, ICAP/MS Copper, Total, ICAP/MS Chromium, Total, ICAP/MS Hexavalent Chromium Lead, Total, ICAP/MS Nickel, Total, ICAP/MS Selenium, Total, ICAP/MS	ug/l ug/l ug/l ug/l ug/l ug/l ug/l ug/l	4 5 1300 50 15 100 50	P P P P P P P P	ND N	ND N	ND ND ND O.14 ND ND ND ND ND ND ND ND ND	ND ND ND O.12 ND	ND ND ND 1.3 0.96 ND	ND ND 1.5 1.0 ND	ND	ND ND ND 1.3 0.54 ND	ND N	ND
Beryllium, Total, ICAP/MS Cadmium, Total, ICAP/MS Copper, Total, ICAP/MS Chromium, Total, ICAP/MS Hexavalent Chromium Lead, Total, ICAP/MS Nickel, Total, ICAP/MS Selenium, Total, ICAP/MS Silver, Total, ICAP/MS Thallium, Total, ICAP/MS	ug/l ug/l ug/l ug/l ug/l ug/l ug/l ug/l	4 5 1300 50 15 100 50 100 2	P P P P S	ND N	ND N	ND ND ND O.14 ND ND ND ND ND ND ND ND	ND ND ND O.12 ND ND ND ND ND ND ND ND	ND ND ND 1.3 0.96 ND ND ND ND ND ND	ND ND 1.5 1.0 ND ND ND ND ND ND ND ND	ND ND 1.0 0.56 ND ND ND ND ND	ND ND ND 1.3 0.54 ND ND ND ND ND ND ND	ND N	ND N
Beryllium, Total, ICAP/MS Cadmium, Total, ICAP/MS Copper, Total, ICAP/MS Chromium, Total, ICAP/MS Chromium, Total, ICAP/MS Hexavalent Chromium Lead, Total, ICAP/MS Nickel, Total, ICAP/MS Selenium, Total, ICAP/MS Silver, Total, ICAP/MS Thallium, Total, ICAP/MS Zinc, Total, ICAP/MS Volatile Organic Compounds	ug/l ug/l ug/l ug/l ug/l ug/l ug/l ug/l	4 5 1300 50 15 100 50 100 2 5000	P P P P P S S S	ND N	ND N	ND ND ND O.14 ND	ND ND ND O.12 ND	ND N	ND	ND ND 1.0 0.56 ND ND ND ND ND ND ND ND ND	ND N	ND N	ND N
Beryllium, Total, ICAP/MS Cadmium, Total, ICAP/MS Copper, Total, ICAP/MS Chromium, Total, ICAP/MS Chromium, Total, ICAP/MS Hexavalent Chromium Lead, Total, ICAP/MS Nickel, Total, ICAP/MS Selenium, Total, ICAP/MS Silver, Total, ICAP/MS Thallium, Total, ICAP/MS Zinc, Total, ICAP/MS Volatile Organic Compounds Trichloroethylene (TCE)	ug/l ug/l ug/l ug/l ug/l ug/l ug/l ug/l	4 5 1300 50 15 100 50 100 2 5000	P P P P P S P P	ND N	ND N	ND ND ND O.14 ND	ND ND ND O.12 ND	ND	ND   ND   1.5   1.0   ND   ND   ND   ND   ND   ND   ND   N	ND ND 1.0 0.56 ND	ND ND ND 1.3 0.54 ND ND ND ND ND ND	ND N	ND N
Beryllium, Total, ICAP/MS Cadmium, Total, ICAP/MS Copper, Total, ICAP/MS Chromium, Total, ICAP/MS Chromium, Total, ICAP/MS Hexavalent Chromium Lead, Total, ICAP/MS Nickel, Total, ICAP/MS Selenium, Total, ICAP/MS Silver, Total, ICAP/MS Thallium, Total, ICAP/MS Zinc, Total, ICAP/MS Volatile Organic Compounds Trichloroethylene (TCE) Tetrachloroethylene (PCE)	ug/l ug/l ug/l ug/l ug/l ug/l ug/l ug/l	4 5 1300 50 15 100 50 100 2 5000	P P P P P S P P S P P	ND N	ND N	ND N	ND N	ND ND ND 1.3 0.96 ND	ND   ND   ND   ND   ND   ND   ND   ND	ND ND 1.0 0.56 ND	ND N	ND N	ND N
Beryllium, Total, ICAP/MS Cadmium, Total, ICAP/MS Copper, Total, ICAP/MS Chromium, Total, ICAP/MS Chromium, Total, ICAP/MS Hexavalent Chromium Lead, Total, ICAP/MS Nickel, Total, ICAP/MS Selenium, Total, ICAP/MS Silver, Total, ICAP/MS Thallium, Total, ICAP/MS Zinc, Total, ICAP/MS Volatile Organic Compounds Trichloroethylene (TCE) Tetrachloroethylene [PCE] 1,1-Dichloroethylene	ug/l ug/l ug/l ug/l ug/l ug/l ug/l ug/l	1300 50 15 100 50 100 2 5000 5 5 5 6	P P P P P S P S P P S	ND N	ND N	ND N	ND N	ND N	ND	ND ND 1.0 0.56 ND	ND N	ND N	ND N
Beryllium, Total, ICAP/MS Cadmium, Total, ICAP/MS Copper, Total, ICAP/MS Chromium, Total, ICAP/MS Chromium, Total, ICAP/MS Hexavalent Chromium Lead, Total, ICAP/MS Nickel, Total, ICAP/MS Selenium, Total, ICAP/MS Silver, Total, ICAP/MS Thallium, Total, ICAP/MS Zinc, Total, ICAP/MS Volatile Organic Compounds Trichloroethylene (TCE) Tetrachloroethylene (PCE) 1,1-Dichloroethylene cis-1,2-Dichloroethylene	ug/l ug/l ug/l ug/l ug/l ug/l ug/l ug/l	1300 50 15 100 50 2 5000 5 5 5 6 6	P P P P P S P P S P P P P P P P P P P P	ND N	ND N	ND N	ND N	ND	ND	ND ND 1.0 0.56 ND	ND ND ND 1.3 0.54 ND	ND N	ND N
Beryllium, Total, ICAP/MS Cadmium, Total, ICAP/MS Copper, Total, ICAP/MS Chromium, Total, ICAP/MS Chromium, Total, ICAP/MS Hexavalent Chromium Lead, Total, ICAP/MS Nickel, Total, ICAP/MS Selenium, Total, ICAP/MS Silver, Total, ICAP/MS Thallium, Total, ICAP/MS Zinc, Total, ICAP/MS Zinc, Total, ICAP/MS Trichloroethylene (TCE) Tetrachloroethylene cis-1,2-Dichloroethylene trans-1,2-Dichloroethylene	ug/l ug/l ug/l ug/l ug/l ug/l ug/l ug/l	1300 50 15 100 50 100 2 5000 5 5 5 6	P P P P P S P S P P S	ND N	ND N	ND	ND N	ND   ND   ND   ND   ND   ND   ND   ND	ND	ND ND 1.0 0.56 ND	ND   ND   ND   ND   ND   ND   ND   ND	ND N	ND N
Beryllium, Total, ICAP/MS Cadmium, Total, ICAP/MS Copper, Total, ICAP/MS Chromium, Total, ICAP/MS Chromium, Total, ICAP/MS Hexavalent Chromium Lead, Total, ICAP/MS Nickel, Total, ICAP/MS Selenium, Total, ICAP/MS Silver, Total, ICAP/MS Thallium, Total, ICAP/MS Thallium, Total, ICAP/MS Zinc, Total, ICAP/MS Zinc, Total, ICAP/MS Trichloroethylene (TCE) 1,1-Dichloroethylene cis-1,2-Dichloroethylene trans-1,2-Dichloroethylene Chloroform (Trichloromethane)	ug/l ug/l ug/l ug/l ug/l ug/l ug/l ug/l	1300 50 15 100 50 100 2 5000 5 6 6 6	P P P P P S S P P P P P P P P P P P P P	ND N	ND N	ND N	ND N	ND	ND	ND ND 1.0 0.56 ND	ND   ND   ND   ND   ND   ND   ND   ND	ND N	ND N
Beryllium, Total, ICAP/MS Cadmium, Total, ICAP/MS Cadmium, Total, ICAP/MS Chromium, Total, ICAP/MS Chromium, Total, ICAP/MS Hexavalent Chromium Lead, Total, ICAP/MS Silver, Total, ICAP/MS Selenium, Total, ICAP/MS Silver, Total, ICAP/MS Thallium, Total, ICAP/MS Zinc, Total, ICAP/MS Volatile Organic Compounds Trichloroethylene (TCE) Tetrachloroethylene (PCE) 1,1-Dichloroethylene trans-1,2-Dichloroethylene Chloroform (Trichloromethane) Carbon Tetrachloride	ug/l ug/l ug/l ug/l ug/l ug/l ug/l ug/l	5 1300 50 15 100 50 100 2 5000 5 6 6 10	P P P P P P S P S P P P P P P P P P P P	ND N	ND N	ND N	ND N	ND	ND	ND ND 1.0 0.56 ND	ND ND ND 1.3 0.54 ND	ND N	ND N
Beryllium, Total, ICAP/MS Cadmium, Total, ICAP/MS Cadmium, Total, ICAP/MS Chromium, Total, ICAP/MS Chromium, Total, ICAP/MS Chromium, Total, ICAP/MS Hexavalent Chromium Lead, Total, ICAP/MS Nickel, Total, ICAP/MS Silver, Total, ICAP/MS Silver, Total, ICAP/MS Thallium, Total, ICAP/MS Zinc, Total, ICAP/MS Volatile Organic Compounds Trichloroethylene (TCE) Tetrachloroethylene (PCE) 1,1-Dichloroethylene cis-1,2-Dichloroethylene Chloroform (Trichloromethane) Carbon Tetrachloride 1,1-Dichloroethylene	ug/l ug/l ug/l ug/l ug/l ug/l ug/l ug/l	5 1300 50 15 100 50 100 2 5000 5 5 6 6 6 10	P P P P P P S P S P P P P P P P P P P	ND N	ND N	ND N	ND N	ND	ND	ND ND 1.0 0.56 ND	ND	ND N	ND N
Beryllium, Total, ICAP/MS Cadmium, Total, ICAP/MS Cadmium, Total, ICAP/MS Copper, Total, ICAP/MS Chromium, Total, ICAP/MS Chromium, Total, ICAP/MS Hexavalent Chromium Lead, Total, ICAP/MS Nickel, Total, ICAP/MS Selenium, Total, ICAP/MS Silver, Total, ICAP/MS Thallium, Total, ICAP/MS Thallium, Total, ICAP/MS Volatile Organic Compounds Trichloroethylene (TCE) Tetrachloroethylene (PCE) 1,1-Dichloroethylene cis-1,2-Dichloroethylene trans-1,2-Dichloroethylene Chloroform (Trichloromethane) Carbon Tetrachloride 1,1-Dichloroethylene 1,2-Dichloroethylene Carbon Tetrachloride 1,1-Dichloroethane 1,2-Dichloroethane	ug/l ug/l ug/l ug/l ug/l ug/l ug/l ug/l	5 1300 50 15 100 50 100 2 5000 5 6 6 6 10 0.5 5	P P P P P P P P P P P P P P P P P P P	ND N	ND N	ND N	ND N	ND	ND	ND	ND	ND N	ND N
Beryllium, Total, ICAP/MS Cadmium, Total, ICAP/MS Cadmium, Total, ICAP/MS Chromium, Total, ICAP/MS Chromium, Total, ICAP/MS Chromium, Total, ICAP/MS Hexavalent Chromium Lead, Total, ICAP/MS Nickel, Total, ICAP/MS Silver, Total, ICAP/MS Silver, Total, ICAP/MS Thallium, Total, ICAP/MS Zinc, Total, ICAP/MS Volatile Organic Compounds Trichloroethylene (TCE) Tetrachloroethylene (PCE) 1,1-Dichloroethylene cis-1,2-Dichloroethylene Chloroform (Trichloromethane) Carbon Tetrachloride 1,1-Dichloroethylene	ug/l ug/l ug/l ug/l ug/l ug/l ug/l ug/l	5 1300 50 15 100 50 100 2 5000 5 5 6 6 6 10	P P P P P P S P S P P P P P P P P P P	ND N	ND N	ND N	ND	ND	ND	ND ND 1.0 0.56 ND	ND   ND   ND   ND   ND   ND   ND   ND	ND N	ND N
Beryllium, Total, ICAP/MS Cadmium, Total, ICAP/MS Cadmium, Total, ICAP/MS Copper, Total, ICAP/MS Chromium, Total, ICAP/MS Chromium, Total, ICAP/MS Hexavalent Chromium Lead, Total, ICAP/MS Nickel, Total, ICAP/MS Selenium, Total, ICAP/MS Silver, Total, ICAP/MS Thallium, Total, ICAP/MS Thallium, Total, ICAP/MS Volatile Organic Compounds Trichloroethylene (TCE) Tetrachloroethylene (PCE) 1,1-Dichloroethylene cis-1,2-Dichloroethylene trans-1,2-Dichloroethylene Chloroform (Trichloromethane) Carbon Tetrachloride 1,1-Dichloroethylene 1,2-Dichloroethylene Carbon Tetrachloride 1,1-Dichloroethane 1,2-Dichloroethane	ug/l ug/l ug/l ug/l ug/l ug/l ug/l ug/l	5 1300 50 15 100 50 100 2 5000 5 6 6 6 10 0.5 5	P P P P P P P P P P P P P P P P P P P	ND N	ND N	ND N	ND N	ND	ND	ND	ND	ND N	ND N
Beryllium, Total, ICAP/MS Cadmium, Total, ICAP/MS Cadmium, Total, ICAP/MS Copper, Total, ICAP/MS Chromium, Total, ICAP/MS Chromium, Total, ICAP/MS Hexavalent Chromium Lead, Total, ICAP/MS Nickel, Total, ICAP/MS Silver, Total, ICAP/MS Silver, Total, ICAP/MS Thallium, Total, ICAP/MS Thallium, Total, ICAP/MS Volatile Organic Compounds Trichloroethylene (TCE) Tetrachloroethylene (PCE) 1,1-Dichloroethylene cis-1,2-Dichloroethylene trans-1,2-Dichloroethylene Carbon Tetrachloride 1,1-Dichloroethane 1,2-Dichloroethane	ug/l ug/l ug/l ug/l ug/l ug/l ug/l ug/l	\$\frac{4}{5}\$ \$1300 \$50 \$150 \$100 \$2 \$5000 \$\frac{5}{5}\$ \$6 \$6 \$10 \$0.5 \$5 \$150	P P P P P P P P P P P P P P P P P P P	ND N	ND N	ND	ND	ND	ND	ND	ND	ND N	ND N
Beryllium, Total, ICAP/MS Cadmium, Total, ICAP/MS Cadmium, Total, ICAP/MS Copper, Total, ICAP/MS Chromium, Total, ICAP/MS Chromium, Total, ICAP/MS Hexavalent Chromium Lead, Total, ICAP/MS Nickel, Total, ICAP/MS Silver, Total, ICAP/MS Silver, Total, ICAP/MS Thallium, Total, ICAP/MS Thallium, Total, ICAP/MS Volatile Organic Compounds Trichloroethylene (TCE) Tetrachloroethylene (PCE) 1,1-Dichloroethylene cis-1,2-Dichloroethylene trans-1,2-Dichloroethylene Chloroform (Trichloromethane) Carbon Tetrachloride 1,1-Dichloroethylene 1,1-Dichloroethylene 1,2-Dichloroethylene 1,2-Dichloroethylene 1,1-Dichloroethylene 1,2-Dichloroethylene 1,1-Dichloroethylene	ug/l ug/l ug/l ug/l ug/l ug/l ug/l ug/l	\$\frac{4}{5}\$ \$1300 \$50 \$150 \$100 \$2 \$5000 \$\frac{5}{5}\$ \$6 \$6 \$10 \$0.5 \$5 \$150 \$150 \$1200	P P P P P P P P P P P P P P P P P P P	ND N	ND N	ND	ND	ND	ND	ND	ND	ND N	ND N
Beryllium, Total, ICAP/MS Cadmium, Total, ICAP/MS Cadmium, Total, ICAP/MS Copper, Total, ICAP/MS Chromium, Total, ICAP/MS Hexavalent Chromium Lead, Total, ICAP/MS Nickel, Total, ICAP/MS Nickel, Total, ICAP/MS Silver, Total, ICAP/MS Silver, Total, ICAP/MS Thallium, Total, ICAP/MS Zinc, Total, ICAP/MS Zinc, Total, ICAP/MS Trichloroethylene (TCE) Tetrachloroethylene (PCE) 1,1-Dichloroethylene trans-1,2-Dichloroethylene Chloroform (Trichloromethane) Carbon Tetrachloride 1,1-Dichloroethane 1,2-Dichloroethane Fluorotrichloromethane-Freon11 Freon 113 Isopropylbenzene Dichlorodifluoromethane	ug/l ug/l ug/l ug/l ug/l ug/l ug/l ug/l	4 5 1300 50 15 100 50 100 2 5000 5 6 6 10 0.5 5 0.5 150 1200 770	P P P P P S P S P P P P P P N	ND N	ND N	ND	ND N	ND	ND	ND	ND	ND N	ND N
Beryllium, Total, ICAP/MS Cadmium, Total, ICAP/MS Cadmium, Total, ICAP/MS Copper, Total, ICAP/MS Chromium, Total, ICAP/MS Hexavalent Chromium Lead, Total, ICAP/MS Mickel, Total, ICAP/MS Selenium, Total, ICAP/MS Selenium, Total, ICAP/MS Silver, Total, ICAP/MS Thallium, Total, ICAP/MS Volatile Organic Compounds Trichloroethylene (TCE) Tetrachloroethylene (PCE) 1,1-Dichloroethylene cis-1,2-Dichloroethylene trans-1,2-Dichloroethylene Chloroform (Trichloromethane) Carbon Tetrachloride 1,1-Dichloroethane 1,2-Dichloroethane Fluorotrichloromethane-Freon11 Freon 113 Isopropylbenzene Dichlorodifluoromethane m,p-Xylenes	ug/l ug/l ug/l ug/l ug/l ug/l ug/l ug/l	4 5 1300 50 15 100 50 100 2 5000 5 6 6 10 0.5 5 5 0.5 150 1200 770 1000	P P P P P S P S P P P P P P P P P P P P	ND N	ND N	ND N	ND N	ND	ND	ND	ND	ND N	ND N
Beryllium, Total, ICAP/MS Cadmium, Total, ICAP/MS Cadmium, Total, ICAP/MS Copper, Total, ICAP/MS Chromium, Total, ICAP/MS Hexavalent Chromium Lead, Total, ICAP/MS Mickel, Total, ICAP/MS Selenium, Total, ICAP/MS Selenium, Total, ICAP/MS Silver, Total, ICAP/MS Thallium, Total, ICAP/MS Zinc, Total, ICAP/MS Volatile Organic Compounds Trichloroethylene (TCE) Tetrachloroethylene (PCE) 1,1-Dichloroethylene trans-1,2-Dichloroethylene trans-1,2-Dichloroethylene Chloroform (Trichloromethane) 1,2-Dichloroethane 1,2-Dichloroethane 1,2-Dichloroethane Fluorotrichloromethane-Freon11 Freon 113 Isopropylbenzene Dichlorodifluoromethane m,p-Xylenes Methylene Chloride	ug/l ug/l ug/l ug/l ug/l ug/l ug/l ug/l	4 5 1300 50 100 50 2 5000 5 5 6 6 6 10 0.5 5 5 0.5 1200 770 1000 1750 5	P P P P P S S P P P P P P P P P P P P P	ND N	ND N	ND N	ND N	ND	ND	ND	ND	ND N	ND N
Beryllium, Total, ICAP/MS Cadmium, Total, ICAP/MS Cadmium, Total, ICAP/MS Copper, Total, ICAP/MS Chromium, Total, ICAP/MS Chromium, Total, ICAP/MS Hexavalent Chromium Lead, Total, ICAP/MS Nickel, Total, ICAP/MS Silver, Total, ICAP/MS Silver, Total, ICAP/MS Thallium, Total, ICAP/MS Zinc, Total, ICAP/MS Volatile Organic Compounds Trichloroethylene (TCE) Tetrachloroethylene (PCE) 1,1-Dichloroethylene trans-1,2-Dichloroethylene Chloroform (Trichloromethane) Carbon Tetrachloride 1,1-Dichloroethane 1,2-Dichloroethane Fluorotrichloromethane Fluorotrichloromethane Fluorotrichloromethane Dichlorodifluoromethane m.p-Xylenes Methylene Chloride Toluene	ug/l ug/l ug/l ug/l ug/l ug/l ug/l ug/l	4 5 1300 50 100 2 5000 5 5 6 6 6 10 0.5 5 0.5 1500 1200 1700 1700 1750 5 150	P P P P P S S P P P P P P P P P P P P P	ND N	ND N	ND	ND	ND	ND	ND	ND	ND N	ND N
Beryllium, Total, ICAP/MS Cadmium, Total, ICAP/MS Cadmium, Total, ICAP/MS Chromium, Total, ICAP/MS Chromium, Total, ICAP/MS Chromium, Total, ICAP/MS Hexavalent Chromium Lead, Total, ICAP/MS Nickel, Total, ICAP/MS Silver, Total, ICAP/MS Silver, Total, ICAP/MS Thallium, Total, ICAP/MS Zinc, Total, ICAP/MS Zinc, Total, ICAP/MS Volatile Organic Compounds Trichloroethylene (TCE) Tetrachloroethylene (PCE) 1,1-Dichloroethylene cis-1,2-Dichloroethylene Chloroform (Trichloromethane) Carbon Tetrachloride 1,1-Dichloroethane 1,2-Dichloroethane Fluorotrichloromethane-Freon11 Freon 113 Isopropylbenzene Dichlorodifluoromethane mp-Xylenes Methylene Chloride Toluene Ethylbenzene	ug/l ug/l ug/l ug/l ug/l ug/l ug/l ug/l	4 5 1300 50 100 2 5000 5 5 6 6 6 10 0.5 5 0.5 150 1200 770 770 1000 1750 5 150	P P P P P S S P P P P P P P P P P P P P	ND N	ND N	ND	ND	ND	ND	ND	ND	ND N	ND N
Beryllium, Total, ICAP/MS Cadmium, Total, ICAP/MS Cadmium, Total, ICAP/MS Chromium, Total, ICAP/MS Chromium, Total, ICAP/MS Chromium, Total, ICAP/MS Hexavalent Chromium Lead, Total, ICAP/MS Nickel, Total, ICAP/MS Silver, Total, ICAP/MS Silver, Total, ICAP/MS Thallium, Total, ICAP/MS Thallium, Total, ICAP/MS Volatile Organic Compounds Trichloroethylene (TCE) Tetrachloroethylene (PCE) 1,1-Dichloroethylene cis-1,2-Dichloroethylene ctis-1,2-Dichloroethylene Chloroform (Trichloromethane) Carbon Tetrachloride 1,1-Dichloroethane 1,2-Dichloroethane Fluorotrichloromethane-Freon11 Freon 113 Isopropylbenzene Dichlorodifluoromethane m,P-Xylenes Methylene Chloride Toluene Ethylbenzene Benzene	ug/l ug/l ug/l ug/l ug/l ug/l ug/l ug/l	4 5 1300 50 100 2 5000 5 5 6 6 10 0.5 5 0.5 150 1200 770 1000 1000 5 150 150 150 100 100 100 10	P P P P P P P P P P P P P P P P P P P	ND N	ND N	ND	ND	ND	ND	ND	ND	ND N	ND N
Beryllium, Total, ICAP/MS Cadmium, Total, ICAP/MS Cadmium, Total, ICAP/MS Chromium, Total, ICAP/MS Chromium, Total, ICAP/MS Chromium, Total, ICAP/MS Hexavalent Chromium Lead, Total, ICAP/MS Selenium, Total, ICAP/MS Selenium, Total, ICAP/MS Silver, Total, ICAP/MS Thallium, Total, ICAP/MS Thallium, Total, ICAP/MS Zinc, Total, ICAP/MS Volatile Organic Compounds Trichloroethylene (TCE) Tetrachloroethylene (PCE) 1,1-Dichloroethylene cis-1,2-Dichloroethylene Chloroform (Trichloromethane) Carbon Tetrachloride 1,1-Dichloroethylene 1,2-Dichloroethane 1,2-Dichloroethane Fluorotrichloromethane-Freon11 Freon 113 Isopropylbenzene Dichlorodifluoromethane m,p-Xylenes Methylene Chloride Toluene Ethylbenzene	ug/l ug/l ug/l ug/l ug/l ug/l ug/l ug/l	4 5 1300 50 100 2 5000 5 5 6 6 6 10 0.5 5 0.5 150 1200 770 770 1000 1750 5 150	P P P P P S S P P P P P P P P P P P P P	ND N	ND N	ND	ND	ND	ND	ND	ND	ND N	ND N

Page 27 of 30

						1 4,	ge 27 01 30		.• Ш1				
Constituents	S	د	8	70	ne 1	700	ne 2		tier #1	701	ne 4	Zor	na 5
	Units	MCI	Туре	05/02/11	09/12/11	05/02/11	09/12/11	05/02/11	09/12/11	05/02/11	09/12/11	05/02/11	09/12/11
General Minerals Total Dissolved Solid (TDS)	mg/l	1000	S	2800	2800	2600	2600	1800	1900	720	720	700	740
Cation Sum	meq/l	1000		40	41	38	39	27	28	12	12	11	12
Anion Sum	meq/l			41	42	39	40	28	28	12	11	11	11
Iron, Total, ICAP	mg/l	0.30	S	0.58	0.6	0.44	0.47	0.31	0.31	ND	ND	ND	ND
Manganese, Total, ICAP/MS	ug/l	50	S	53	57	85	82	71	75	25	26	4.9	4.4
Turbidity Alkalinity	NTU mg/l	5	S	3.9 270	3.2 270	3.8 290	3.3 290	2.1 290	2.2	0.25 260	0.12 260	0.4 240	0.5 230
Boron	mg/l	1	N	0.85	0.9	0.92	0.97	0.61	0.63	0.2	0.21	0.16	0.17
Bicarbonate as HCO3,calculated	mg/l			330	320	360	350	360	360	320	310	290	280
Calcium, Total, ICAP	mg/l			190	200	190	200	160	160	80	83	80	84
Carbonate as CO3, Calculated	mg/l			ND	ND	ND	ND	ND	ND	ND	ND	ND	ND
Hardness (Total, as CaCO3)	mg/l	500	S	1000 280	1100 270	960 240	1000 230	760 190	790 180	350 78	360 74	360 82	380 78
Chloride Fluoride	mg/l mg/l	500	P	0.27	0.26	0.29	0.28	0.5	0.47	0.18	0.18	0.32	0.3
Hydroxide as OH, Calculated	mg/l	_		ND	ND	ND	ND	ND	ND	ND	ND	ND	ND
Langelier Index - 25 degree	None			0.99	0.98	0.95	1	0.94	0.99	0.49	0.58	0.44	0.54
Magnesium, Total, ICAP	None			130	140	120	130	89	94	35	38	39	41
Mercury	ug/l	2	P	ND	ND	ND	ND	ND	ND	ND	ND	ND 5	ND 5.1
Nitrate-N by IC Nitrite, Nitrogen by IC	mg/l mg/l	10	P P	ND ND	ND ND	ND ND	ND ND	ND ND	ND ND	4 ND	4 ND	5 ND	5.1 ND
Potassium, Total, ICAP	mg/l mg/l	1	r	ND 12	ND 12	ND 10	10	7.4	7.3	4.3	4.3	3.7	3.7
Sodium, Total, ICAP	mg/l			440	440	420	420	270	270	110	110	88	92
Sulfate	mg/l	500	S	1300	1400	1300	1300	780	820	190	180	170	170
Surfactants	mg/l	0.5	S	ND	ND	ND	ND	ND	ND	ND	ND	ND	ND
Total Nitrate, Nitrite-N, CALC Total Organic Carbon	mg/l mg/l	10	P	ND 2.7	ND 1.8	ND 2.2	ND 2.3	ND 1.4	ND 1.2	0.34	4 ND	5 0.3	5.1 ND
Carbon Dioxide	mg/l mg/l			12	1.8	16	13	1.4	1.2	15	ND 13	14	12
General Physical Properties	1116/1			12	13	10	15	14	12	13	13	14	12
Apparent Color	ACU	15	S	15	15	15	15	10	10	ND	ND	ND	ND
Lab pH	Units			7.6	7.6	7.6	7.6	7.6	7.7	7.5	7.6	7.5	7.6
Odor	TON	3	S	1	1	ND	ND	1	1	1	1	1	ND
pH of CaCO3 saturation(25C) pH of CaCO3 saturation(60C)	Units			6.6	6.6	6.6	6.6	6.7	6.7	7 6.6	6.6	7.1 6.6	7.1 6.6
Specific Conductance	umho/cm	1600	S	3500	3400	3400	3200	2300	2400	1100	1100	1100	1000
Metals													
Aluminum, Total, ICAP/MS	ug/l	1000	P	ND	ND	ND	ND	ND	ND	ND	ND	ND	ND
Antimony, Total, ICAP/MS	ug/l	6	P	ND	ND	ND	ND	ND	ND	ND	ND	ND	ND
Arsenic, Total, ICAP/MS	ug/l	10	P	ND	1.1	ND	1	ND	ND	1.4	1.5	ND	ND
Barium, Total, ICAP/MS	ug/l	1000	P	17	17	17	16	21	20	31	32	27	27
Beryllium, Total, ICAP/MS	ug/l	4	P	ND	ND	ND	ND	ND	ND	ND	ND	ND	ND
Cadmium, Total, ICAP/MS Copper, Total, ICAP/MS	ug/l ug/l	5 1300	P P	ND ND	ND ND	ND ND	ND ND	ND ND	ND ND	ND ND	ND ND	ND ND	ND ND
Chromium, Total, ICAP/MS	ug/l	50	P	ND	1.2	ND	1.1	ND	1	ND	ND	3.7	3.6
Hexavalent Chromium	ug/l	30		ND	ND	ND	ND	ND	ND	ND	ND	3.2	3.2
Lead, Total, ICAP/MS	ug/l	15	P	ND	ND	ND	ND	ND	ND	ND	ND	ND	ND
Nickel, Total, ICAP/MS	ug/l	100	P	ND	ND	ND	ND	ND	ND	ND	ND	ND	ND
Selenium, Total, ICAP/MS	ug/l	50	P	ND	ND	ND	ND	ND	ND	12	14	15	17
Silver, Total, ICAP/MS	ug/l	100	S	ND	ND	ND	ND	ND	ND	ND	ND	ND	ND
Thallium, Total, ICAP/MS	ug/l	2	P	ND	ND	ND	ND	ND	ND	ND	ND	ND	ND
Zinc, Total, ICAP/MS  Volatile Organic Compounds	ug/l	5000	S	ND	ND	ND	ND	ND	ND	ND	ND	ND	ND
Trichloroethylene (TCE)	ug/l	5	P	ND	ND	ND	ND	ND	ND	ND	ND	ND	ND
Tetrachloroethylene (PCE)	ug/l	5	P	ND	ND	ND ND	ND	ND ND	ND	ND ND	ND ND	ND ND	ND ND
1,1-Dichloroethylene	ug/l	6	P	ND	ND	ND	ND	ND	ND	ND	ND	ND	ND
cis-1,2-Dichloroethylene	ug/l	6	P	ND	ND	ND	ND	ND	ND	ND	ND	ND	ND
trans-1,2-Dichloroethylene	ug/l	10	P	ND	ND	ND	ND	ND	ND	ND	ND	ND	ND
Chloroform (Trichloromethane)	ug/l			ND	ND	ND	ND	ND	ND	ND	ND	ND	ND
Carbon Tetrachloride	ug/l	0.5	P	ND	ND	ND	ND	ND	ND	ND	ND	ND	ND
1,1-Dichloroethane	ug/l	5	P	ND	ND	ND	ND	ND	ND	ND	ND	ND	ND
1,2-Dichloroethane Fluorotrichloromethane-Freon11	ug/l	0.5	P P	ND ND	ND ND	ND ND	ND ND	ND ND	ND ND	ND ND	ND ND	ND ND	ND ND
Freon 113	ug/l ug/l	1200	P	ND ND	ND ND	ND ND	ND ND	ND ND	ND ND	ND ND	ND ND	ND ND	ND ND
Isopropylbenzene	ug/l	770	N	ND	ND	ND ND	ND	ND ND	ND	ND ND	ND ND	ND ND	ND
Dichlorodifluoromethane	ug/l	1000	N	ND	ND	ND	ND	ND	ND	ND	ND	ND	ND
m,p-Xylenes	ug/l	1750	P	ND	ND	ND	ND	ND	ND	ND	ND	ND	ND
Methylene Chloride	ug/l	5	P	ND	ND	ND	ND	ND	ND	ND	ND	ND	ND
Toluene	ug/l	150	P	ND	ND	ND	ND	ND	ND	ND	ND	ND	ND
Ethylbenzene	ug/l	300	N	ND	ND	ND	ND	ND	ND	ND	ND	ND	ND
Benzene	ug/l	1	P	ND	ND	ND	ND	ND	ND	ND	ND	ND	ND
MTBE Parablarata	ug/l	13	P	ND ND	ND ND	ND ND	ND ND	ND ND	ND ND	ND ND	ND 1.5	ND 1.0	ND 2.4
Perchlorate  MCL: Maximum Contaminant Lavel	ug/l	6	P	ND	ND MCI (P): Prima	ND ND	ND condary MCI (N	ND  Notification Le	ND Not D	ND	1.5	1.9	2.4

Page 28 of 30

Constituents							1 450 2	8 01 30	Whitt	tier #2					
Constituents	Units	MCL	Type	Zor 04/20/11	ne 1 09/12/11	Zor 04/20/11	ne 2 09/12/11	Zor 04/20/11	ne 3 09/12/11	Zor 04/20/11	ne 4 09/12/11	Zo 04/20/11	ne 5 09/12/11	Zor 04/20/11	ne 6 09/12/11
General Minerals	ר	4		04/20/11	09/12/11	04/20/11	09/12/11	04/20/11	09/12/11	04/20/11	09/12/11	04/20/11	09/12/11	04/20/11	09/12/11
Total Dissolved Solid (TDS)	mg/l	1000	S	830	920	220	250	730	800	1500	1700	800	660	960	970
Cation Sum	meq/l			13	15	3.9	4.2	12	13	24	27	13	11	15	16
Anion Sum	meq/l			14	14	4	3.9	12	12	24	27	13	11	14	15
Iron, Total, ICAP	mg/l	0.30	S	ND	ND	ND	ND	ND	ND	ND	ND	ND	ND	ND	ND
Manganese, Total, ICAP/MS	ug/l	50	S	37	37	39	40	37	40	160	170	ND	ND	ND	ND
Turbidity	NTU	5	S	0.13	1.1	0.098	0.3	0.1	0.32	0.12	0.25	1.5	0.3	0.12	1.2
Alkalinity	mg/l			230	240	170	170	200	200	320	380	250	210	280	340
Boron	mg/l	1	N	0.62	0.67	0.23	0.27	0.23	0.25	0.65	0.8	0.17	0.19	0.32	0.36
Bicarbonate as HCO3,calculated	mg/l			270	290	210	200	250	250	390	460	300	260	350	420
Calcium, Total, ICAP Carbonate as CO3, Calculated	mg/l mg/l			70 ND	90 ND	ND	24 ND	83 ND	89 ND	120 ND	130 ND	140 ND	120 ND	140 ND	150 ND
Hardness (Total, as CaCO3)	mg/l			270	340	75	80	350	380	600	680	470	400	510	530
Chloride	mg/l	500	S	250	230	11	9.7	130	120	200	220	140	110	100	99
Fluoride	mg/l	2	P	0.31	0.3	0.29	0.28	0.28	0.28	0.45	0.46	0.24	0.28	0.3	0.28
Hydroxide as OH, Calculated	mg/l			ND	ND	ND	ND	ND	ND	ND	ND	ND	ND	ND	ND
Langelier Index - 25 degree	None			0.55	0.58	0.17	0.12	0.69	0.71	0.81	0.88	0.91	0.8	0.84	0.95
Magnesium, Total, ICAP	None			23	28	4.4	4.6	35	37	75	85	29	24	36	38
Mercury	ug/l	2	P	ND	ND	ND	ND	ND	ND	ND	ND	ND	ND	ND	ND
Nitrate-N by IC	mg/l	10	P	ND	ND	ND	ND	0.67	0.64	2.7	2.6	8.3	4.4	7.1	6.6
Nitrite, Nitrogen by IC	mg/l	1	P	ND	ND	ND	ND	ND	ND	ND	ND	ND	ND	ND	ND
Potassium, Total, ICAP	mg/l			4.3	4.5	2.3	2.6	3.9	4.2	4	4.3	4.8	4.7	4.5	4.8
Sodium, Total, ICAP	mg/l	50-	~	180	190	55	59	110	120	270	300	76	76	110	120
Sulfate	mg/l	500	S	120	160	15 ND	14 ND	220 ND	220	550	640	190	150	260	240
Surfactants Total Nitrate, Nitrite-N, CALC	mg/l	0.5	S P	ND ND	ND ND	ND ND	ND ND	ND 0.67	ND 0.64	ND 2.7	ND 2.6	ND 83	ND 4.4	7.1	ND 6.6
Total Organic Carbon	mg/l mg/l	10	ľ	0.8	0.85	0.48	0.54	0.67	0.64	0.53	2.6 0.55	8.3 0.39	0.37	0.49	0.54
Carbon Dioxide	mg/l			8.8	12	3.9	4.5	5.9	6.4	17	22	9.2	7.2	15	17
General Physical Properties	IIIg/I	l		0.0	12	3.7	4.5	3.7	0.4	17	22	7.2	1.2	13	17
Apparent Color	ACU	15	S	ND	ND	5	5	ND	ND	ND	ND	ND	ND	ND	ND
Lab pH	Units			7.7	7.6	7.9	7.9	7.8	7.8	7.6	7.5	7.7	7.8	7.6	7.6
Odor	TON	3	S	2	2	1	1	ND	2	ND	1	ND	1	1	2
pH of CaCO3 saturation(25C)	Units			7.2	7	7.8	7.8	7.1	7.1	6.8	6.7	6.8	7	6.7	6.6
pH of CaCO3 saturation(60C)	Units			6.7	6.6	7.3	7.3	6.7	6.6	6.3	6.2	6.4	6.5	6.3	6.2
Specific Conductance	umho/cm	1600	S	1500	1500	370	380	1200	1200	2100	2400	1300	1000	1400	1400
Metals															
Aluminum, Total, ICAP/MS	ug/l	1000	P	ND	ND	ND	ND	ND	ND	ND	ND	ND	ND	ND	ND
Antimony, Total, ICAP/MS	ug/l	6	P	ND	ND	ND	ND	ND	ND	ND	ND	ND	ND	ND	ND
Arsenic, Total, ICAP/MS	ug/l	10	P	1.3	1.2	ND	ND	1.7	1.8	1.2	1.3	1.3	1.5	1.4	1.7
Barium, Total, ICAP/MS	ug/l	1000	P	22	23	22	21	48	49	12	13	96	77	31	32
Beryllium, Total, ICAP/MS	ug/l	4	P	ND	ND	ND	ND	ND	ND	ND	ND	ND	ND	ND	ND
Cadmium, Total, ICAP/MS	ug/l	5	P	ND	ND	ND	ND	ND	ND	ND	ND	ND	ND	ND	ND
Copper, Total, ICAP/MS	ug/l	1300	P	ND	ND	ND	ND	ND	ND	ND	ND	ND	ND	ND	ND
Chromium, Total, ICAP/MS	ug/l	50	P	ND	1.6	ND	ND	3.3	3.8	ND	1.7	3.4	3.1	4.2	4.9
Hexavalent Chromium	ug/l			ND	ND	ND	ND	3.3	3.1	0.72	0.28	ND	2.4	4.5	4
Lead, Total, ICAP/MS	ug/l	15	P	ND	ND	ND	ND	ND	ND	ND	ND	ND	ND	ND	ND
Nickel, Total, ICAP/MS	ug/l	100	P	ND	ND	ND	ND	ND	ND	ND	ND	ND	ND	ND	ND
Selenium, Total, ICAP/MS	ug/l	50	P	ND	ND	ND	ND	ND	ND	5	6.7	ND	ND	ND	ND
Silver, Total, ICAP/MS	ug/l	100	S	ND	ND	ND	ND	ND	ND	ND	ND	ND	ND	ND	ND
Thallium, Total, ICAP/MS	ug/l	2	P	ND	ND	ND	ND	ND	ND	ND	ND	ND	ND ND	ND	ND
Zinc, Total, ICAP/MS Volatile Organic Compounds	ug/l	5000	S	ND	ND	ND	ND	ND	ND	ND	ND	ND	ND	ND	ND
Trichloroethylene (TCE)	ug/l	5	P	ND	ND	ND	ND	ND	ND	ND	ND	1.1	2	ND	ND
Tetrachloroethylene (PCE)	ug/l ug/l	5	P	ND ND	ND ND	ND ND	ND	ND ND	ND ND	ND ND	ND ND	ND	ND	ND ND	ND ND
1,1-Dichloroethylene	ug/l ug/l	6	P	ND ND	ND ND	ND ND	ND ND	ND ND	ND ND	ND ND	ND ND	ND ND	ND ND	ND ND	ND ND
cis-1,2-Dichloroethylene	ug/l ug/l	6	P	ND ND	ND ND	ND ND	ND	ND ND	ND ND	ND ND	ND ND	ND ND	ND ND	ND ND	ND ND
trans-1,2-Dichloroethylene	ug/l ug/l	10	P	ND ND	ND ND	ND ND	ND ND	ND ND	ND ND	ND ND	ND ND	ND ND	ND ND	ND ND	ND ND
Chloroform (Trichloromethane)	ug/l ug/l	10	Г	ND ND	ND ND	ND ND	ND	ND ND	ND ND	ND ND	ND ND	ND ND	ND ND	ND ND	ND ND
Carbon Tetrachloride	ug/l ug/l	0.5	P	ND ND	ND ND	ND ND	ND ND	ND ND	ND ND	ND ND	ND ND	ND ND	ND ND	ND ND	ND ND
1,1-Dichloroethane	ug/l ug/l	5	P	ND ND	ND ND	ND ND	ND	ND ND	ND ND	ND ND	ND ND	ND ND	ND ND	ND ND	ND ND
1,2-Dichloroethane	ug/l	0.5	P	ND ND	ND ND	ND ND	ND	ND ND	ND ND	ND ND	ND ND	ND ND	ND ND	ND ND	ND
Fluorotrichloromethane-Freon11	ug/l	150	P	ND	ND	ND	ND	ND ND	ND	ND	ND	ND	ND	ND	ND
Freon 113	ug/l	1200	P	ND	ND	ND	ND	ND ND	ND ND	ND	ND ND	ND	ND	ND	ND
Isopropylbenzene	ug/l	770	N	ND	ND	ND	ND	ND ND	ND	ND	ND	ND	ND	ND	ND
Dichlorodifluoromethane	ug/l	1000	N	ND	ND	ND	ND	ND ND	ND ND	ND	ND ND	ND	ND	ND	ND ND
m,p-Xylenes	ug/l	1750	P	ND	ND	ND	ND	ND	ND	ND	ND	ND	ND	ND	ND
Methylene Chloride	ug/l	5	P	ND	ND	ND	ND	ND	ND	ND	ND	ND	ND	ND	ND
Toluene	ug/l	150	P	ND	ND	ND	ND	ND	ND	ND	ND	ND	ND	ND	ND
Ethylbenzene	ug/l	300	N	ND	ND	ND	ND	ND	ND	ND	ND	ND	ND	ND	ND
Benzene	ug/l	1	P	ND	ND	ND	ND	ND	ND	ND	ND	ND	ND	ND	ND
MTBE	ug/l	13	P	ND	ND	ND	ND	ND	ND	ND	ND	ND	ND	ND	ND
Perchlorate	ug/l	6	P	ND	ND	ND	ND	1.2	2.4	ND	1.7	5.1	2.6	1.5	2.1
MCI : Maximum Contaminant Laval	46/1	J		.,,,	le MCI (D):			MCI (N): 1	2.7	al (ND): Not	1 4.7	J.1	2.0	1.0	

Page 29 of 30

Constituents							Whitt	ier Narr	ows #1			
Constituents	Units	MCL	Type	Zone 1 09/14/11	Zone 2 09/14/11	Zone 3 09/14/11	Zone 4 09/14/11	Zone 5 09/14/11	Zone 6 09/14/11	Zone 7 09/14/11	Zone 8 09/14/11	Zone 9 09/14/11
General Minerals	_			3,72,72	0,7,5,11,21	0,,,,,,,,,,,,,,,,,,,,,,,,,,,,,,,,,,,,,,	***************************************	<i>\$2,72.0.22</i>	V,, 2 0, 2	0,710,110	3772 1122	0,7,2,7,2
Total Dissolved Solid (TDS)	mg/l	1000	S	1500	220	480	550	400	500	610	640	620
Cation Sum	meq/l			21	3.5	7.2	8.6	6.4	8.1	9.8	10	9.8
Anion Sum	meq/l	0.20		21	3.4	7.3	8.4	6.5	8	9.5	10	9.7
Iron, Total, ICAP	mg/l	0.30	S	10 690	0.038	ND ND	0.024	ND ND	ND 6.3	0.039	ND 18	ND 16
Manganese, Total, ICAP/MS Turbidity	ug/l NTU	50	S	32	2.6	0.2	6.8 0.32	0.36	0.22	0.18	0.15	0.2
Alkalinity	mg/l	,	i)	89	110	140	150	140	130	160	160	160
Boron	mg/l	1	N	1.2	0.16	0.061	0.081	0.085	0.23	0.28	0.29	0.27
Bicarbonate as HCO3,calculated	mg/l			110	130	170	180	160	160	190	200	200
Calcium, Total, ICAP	mg/l			67	11	98	110	82	71	84	87	80
Carbonate as CO3, Calculated	mg/l			ND								
Hardness (Total, as CaCO3)	mg/l	#00		220	30	290	340	260	240	270	280	270
Chloride Fluoride	mg/l mg/l	500	S P	<b>680</b> 0.8	36 0.4	73 0.23	93 0.24	65 0.24	98 0.22	110 0.24	0.24	120 0.28
Hydroxide as OH, Calculated	mg/l		r	ND	ND	ND	0.24 ND	ND	ND	ND	0.24 ND	ND
Langelier Index - 25 degree	None			-0.33	-0.34	0.73	0.93	0.78	0.7	0.88	0.83	0.8
Magnesium, Total, ICAP	None			14	0.48	9.8	14	12	15	16	16	17
Mercury	ug/l	2	P	ND								
Nitrate-N by IC	mg/l	10	P	ND	ND	1.3	1.4	0.82	ND	1.9	3.2	3
Nitrite, Nitrogen by IC	mg/l	1	P	ND	ND	ND	ND	ND	ND	0.41	0.32	ND
Potassium, Total, ICAP	mg/l			3.9	1.7	2.9	4.5	4.1	5.3	5.6	5.7	5.7
Sodium, Total, ICAP	mg/l	500	S	370	65	32	36	28	72	96	100	99
Sulfate Surfactants	mg/l mg/l	0.5	S	ND 0.072	8.9 0.056	0.12	0.072	90 ND	130 ND	0.07	0.1	0.081
Total Nitrate, Nitrite-N, CALC	mg/l	10	P	ND	0.036 ND	1.3	1.4	0.82	ND ND	2.3	3.5	3
Total Organic Carbon	mg/l			6.6	0.59	0.45	0.64	0.46	0.99	1.1	1.2	1.5
Carbon Dioxide	mg/l			9.9	2.6	3	2.7	2.1	2.1	2.4	2.9	2.8
General Physical Properties												
Apparent Color	ACU	15	S	200	ND							
Lab pH	Units	_	_	7.2	7.9	8	8	8.1	8.1	8.1	8	8
Odor	TON	3	S	4	4	1	1	1	2	7.2	3	7.2
pH of CaCO3 saturation(25C) pH of CaCO3 saturation(60C)	Units Units			7.6 7.1	8.3 7.8	7.2 6.8	7.1 6.7	7.3 6.9	7.4	6.8	7.2 6.8	6.8
Specific Conductance	umho/cm	1600	S	2300	340	700	820	630	800	940	1000	960
Metals												
Aluminum, Total, ICAP/MS	ug/l	1000	P	ND								
Antimony, Total, ICAP/MS	ug/l	6	P	ND								
Arsenic, Total, ICAP/MS	ug/l	10	P	8.2	1.6	1.2	1.8	1.5	1.7	2	1.8	1.5
Barium, Total, ICAP/MS	ug/l	1000	P	530	25	200	200	190	140	120	83	65
Beryllium, Total, ICAP/MS	ug/l	4	P	ND								
Cadmium, Total, ICAP/MS	ug/l	5	P	ND								
Copper, Total, ICAP/MS	ug/l	1300	P	ND	2.1	2.5						
Chromium, Total, ICAP/MS	ug/l	50	P	1.4	ND ND	3 1.7	1.8 0.34	1.6 0.51	1.3 ND	1.8 ND	1.5 ND	1.4 ND
Hexavalent Chromium Lead, Total, ICAP/MS	ug/l ug/l	15	P	ND ND	ND ND	ND	0.34 ND	ND	ND ND	ND ND	ND ND	ND ND
Nickel, Total, ICAP/MS	ug/l	100	P	ND ND	ND ND	6.3	5.1	ND ND	ND 27	8.2	37	13
Selenium, Total, ICAP/MS	ug/l	50	P	24	ND	ND	ND	ND ND	ND	ND	ND	ND
Silver, Total, ICAP/MS	ug/l	100	S	ND								
Thallium, Total, ICAP/MS	ug/l	2	P	ND								
Zinc, Total, ICAP/MS	ug/l	5000	S	ND	27	ND						
Volatile Organic Compounds												
Trichloroethylene (TCE)	ug/l	5	P	ND	ND	0.51	ND	ND	ND	ND	ND	ND
Tetrachloroethylene (PCE)	i . –	5	P	ND	ND	0.52	ND	ND	ND	ND	ND	ND
	ug/l						NID		ND	ND	ND	ND
1,1-Dichloroethylene	ug/l	6	P	ND	ND	ND	ND	ND				
cis-1,2-Dichloroethylene	ug/l ug/l	6	P	ND								
cis-1,2-Dichloroethylene trans-1,2-Dichloroethylene	ug/l ug/l ug/l			ND ND	ND ND	ND ND	ND ND	ND ND	ND ND	ND	ND	ND
cis-1,2-Dichloroethylene trans-1,2-Dichloroethylene Chloroform (Trichloromethane)	ug/l ug/l ug/l ug/l	6	P P	ND ND ND	ND ND ND	ND ND ND	ND ND ND	ND ND ND	ND ND ND	ND ND	ND ND	ND ND
cis-1,2-Dichloroethylene trans-1,2-Dichloroethylene Chloroform (Trichloromethane) Carbon Tetrachloride	ug/l ug/l ug/l ug/l ug/l	6 10 0.5	P P	ND ND ND	ND ND ND	ND ND ND ND	ND ND ND ND	ND ND ND ND	ND ND ND ND	ND ND ND	ND ND ND	ND ND ND
cis-1,2-Dichloroethylene trans-1,2-Dichloroethylene Chloroform (Trichloromethane) Carbon Tetrachloride 1,1-Dichloroethane	ug/l ug/l ug/l ug/l ug/l ug/l ug/l	6 10 0.5 5	P P P	ND ND ND ND ND ND	ND ND ND ND	ND ND ND ND	ND ND ND ND	ND ND ND ND	ND ND ND ND	ND ND ND	ND ND ND	ND ND ND ND
cis-1,2-Dichloroethylene trans-1,2-Dichloroethylene Chloroform (Trichloromethane) Carbon Tetrachloride 1,1-Dichloroethane 1,2-Dichloroethane	ug/l ug/l ug/l ug/l ug/l ug/l ug/l ug/l	6 10 0.5 5 0.5	P P P P	ND ND ND ND ND ND ND	ND ND ND ND ND ND ND ND	ND ND ND ND ND ND ND ND	ND ND ND ND ND ND ND ND	ND ND ND ND ND ND ND ND	ND ND ND ND ND ND ND ND	ND ND ND ND	ND ND ND ND	ND ND ND ND
cis-1,2-Dichloroethylene trans-1,2-Dichloroethylene Chloroform (Trichloromethane) Carbon Tetrachloride 1,1-Dichloroethane 1,2-Dichloroethane Fluorotrichloromethane-Freon11	ug/l ug/l ug/l ug/l ug/l ug/l ug/l ug/l	0.5 5 0.5 150	P P P P P	ND	ND	ND	ND	ND	ND	ND ND ND ND ND ND ND	ND ND ND ND ND ND ND	ND ND ND ND ND ND ND ND
cis-1,2-Dichloroethylene trans-1,2-Dichloroethylene Chloroform (Trichloromethane) Carbon Tetrachloride 1,1-Dichloroethane 1,2-Dichloroethane Fluorotrichloromethane-Freon11 Freon 113	ug/l ug/l ug/l ug/l ug/l ug/l ug/l ug/l	0.5 5 0.5 150 1200	P P P P P P	ND	ND N	ND	ND	ND	ND	ND	ND	ND
cis-1,2-Dichloroethylene trans-1,2-Dichloroethylene Chloroform (Trichloromethane) Carbon Tetrachloride 1,1-Dichloroethane 1,2-Dichloroethane Fluorotrichloromethane-Freon11 Freon 113 Isopropylbenzene	ug/l ug/l ug/l ug/l ug/l ug/l ug/l ug/l	6 10 0.5 5 0.5 150 1200 770	P P P P P	ND N	ND N	ND N	ND	ND	ND N	ND	ND N	ND
cis-1,2-Dichloroethylene trans-1,2-Dichloroethylene Chloroform (Trichloromethane) Carbon Tetrachloride 1,1-Dichloroethane 1,2-Dichloroethane Fluorotrichloromethane-Freon11 Freon 113 Isopropylbenzene Dichlorodifluoromethane	ug/l ug/l ug/l ug/l ug/l ug/l ug/l ug/l	0.5 5 0.5 150 1200	P P P P P P N	ND	ND N	ND	ND	ND	ND	ND	ND	ND
cis-1,2-Dichloroethylene trans-1,2-Dichloroethylene Chloroform (Trichloromethane) Carbon Tetrachloride 1,1-Dichloroethane 1,2-Dichloroethane Fluorotrichloromethane-Freon11 Freon 113 Isopropylbenzene	ug/l ug/l ug/l ug/l ug/l ug/l ug/l ug/l	6 10 0.5 5 0.5 150 1200 770 1000	P P P P P P N N	ND N	ND N	ND N	ND N	ND N	ND N	ND N	ND N	ND N
cis-1,2-Dichloroethylene trans-1,2-Dichloroethylene Chloroform (Trichloromethane) Carbon Tetrachloride 1,1-Dichloroethane 1,2-Dichloroethane Fluorotrichloromethane-Freon11 Freon 113 Isopropylbenzene Dichlorodifluoromethane m,p-Xylenes	ug/l ug/l ug/l ug/l ug/l ug/l ug/l ug/l	6 10 0.5 5 0.5 150 1200 770 1000 1750	P P P P P P N N P	ND N	ND N	ND N	ND N	ND N	ND N	ND N	ND N	ND N
cis-1,2-Dichloroethylene trans-1,2-Dichloroethylene Chloroform (Trichloromethane) Carbon Tetrachloride 1,1-Dichloroethane 1,2-Dichloroethane Fluorotrichloromethane-Freon11 Freon 113 Isopropylbenzene Dichlorodifluoromethane m.p-Xylenes Methylene Chloride	ug/l ug/l ug/l ug/l ug/l ug/l ug/l ug/l	6 10 0.5 5 0.5 150 1200 770 1000 1750 5	P P P P P P N N P P	ND N	ND N	ND N	ND N	ND N	ND N	ND N	ND N	ND N
cis-1,2-Dichloroethylene trans-1,2-Dichloroethylene Chloroform (Trichloromethane) Carbon Tetrachloride 1,1-Dichloroethane 1,2-Dichloroethane Fluorotrichloromethane-Freon11 Freon 113 Isopropylbenzene Dichlorodifluoromethane m,p-Xylenes Methylene Chloride Toluene	ug/l ug/l ug/l ug/l ug/l ug/l ug/l ug/l	6 10 0.5 5 0.5 150 1200 770 1000 1750 5 150	P P P P P P N N P P P	ND N	ND N	ND N	ND N	ND N	ND N	ND N	ND N	ND N
cis-1,2-Dichloroethylene trans-1,2-Dichloroethylene Chloroform (Trichloromethane) Carbon Tetrachloride 1,1-Dichloroethane 1,2-Dichloroethane Fluorotrichloromethane-Freon11 Freon 113 Isopropylbenzene Dichlorodifluoromethane m,p-Xylenes Methylene Chloride Toluene Ethylbenzene	ug/l ug/l ug/l ug/l ug/l ug/l ug/l ug/l	6 10 0.5 5 0.5 1200 770 1000 1750 5 150 300	P P P P P P N N P P P N N N P P N N	ND N	ND N	ND N	ND N	ND N	ND N	ND N	ND N	ND N

Page 30 of 30

Constituent						rage 30 01	Willowh	prook #1			
Constituents	Units	MCL	Type	Zor			one 2		ne 3		ne 4
General Minerals	_ ב	4	I	04/27/11	09/29/11	04/27/11	09/29/11	04/27/11	09/29/11	04/27/11	09/29/11
Total Dissolved Solid (TDS)	mg/l	1000	S	340	340	310	310	330	340	330	340
Cation Sum	meq/l			5.8	6.4	5.3	5.4	5.6	6.1	5.6	5.9
Anion Sum	meq/l			6.1	5.9	5.4	5.2	5.8	5.7	5.8	5.7
Iron, Total, ICAP	mg/l	0.30	S	0.064	0.067	ND	ND	0.081	0.089	ND	ND
Manganese, Total, ICAP/MS	ug/l	50	S	49	46	50	48	31	31	95	90
Turbidity	NTU	5	S	0.9	0.72	0.091	0.14	0.44	0.35	2	5.4
Alkalinity	mg/l		N	260	260	180	160	180	170	190	180
Boron Bicarbonate as HCO3,calculated	mg/l mg/l	1	N	0.2 310	0.23 310	0.11 210	0.12 200	0.11 220	0.13 210	0.12 230	0.13 210
Calcium, Total, ICAP	mg/l			35	35	53	55	57	61	57	59
Carbonate as CO3, Calculated	mg/l			2.3	3.7	ND	2.4	ND	ND	2.2	ND
Hardness (Total, as CaCO3)	mg/l			120	120	170	180	190	210	180	190
Chloride	mg/l	500	S	16	16	20	21	21	22	25	26
Fluoride	mg/l	2	P	0.26	0.26	0.29	0.3	0.4	0.41	0.37	0.37
Hydroxide as OH, Calculated	mg/l			ND	ND	ND	ND	ND	ND	ND	ND
Langelier Index - 25 degree	None			0.64	0.86	0.74	0.85	0.69	0.83	0.83	0.8
Magnesium, Total, ICAP	None			7.5	7.8	9.8	10	12	13	10	10
Mercury	ug/l	2	P	ND	ND	ND	ND	ND	ND	ND	ND
Nitrate-N by IC	mg/l	10	P	ND	ND	ND	ND	ND	ND	ND	ND
Nitrite, Nitrogen by IC Potassium, Total, ICAP	mg/l	1	P	ND 4.9	ND 5.3	ND 2.5	ND 2.6	ND 3.4	ND 3.5	ND 3	ND 3
Sodium, Total, ICAP	mg/l mg/l			4.9	5.3	40	2.6	3.4	3.5 42	43	45
Sulfate	mg/l mg/l	500	S	23	14	61	62	74	80	64	67
Surfactants	mg/l	0.5	S	ND	ND	ND	ND	ND	ND	ND	ND
Total Nitrate, Nitrite-N, CALC	mg/l	10	P	ND	ND	ND	ND	ND	ND	ND	ND
Total Organic Carbon	mg/l			2.2	2.6	0.32	0.41	ND	ND	ND	ND
Carbon Dioxide	mg/l			4.6	2.8	2.6	ND	3.4	2.3	2.5	2.5
General Physical Properties											
Apparent Color	ACU	15	S	25	20	ND	ND	3	ND	ND	3
Lab pH	Units			8.1	8.3	8.1	8.2	8	8.2	8.2	8.1
Odor	TON	3	S	2	2	2	1	2	1	2	1
pH of CaCO3 saturation(25C)	Units			7.4 7	7.4	7.4 6.9	7.4	7.3 6.9	7.3 6.9	7.3 6.9	7.3 6.9
pH of CaCO3 saturation(60C) Specific Conductance	Units umho/cm	1600	S	580	570	520	510	560	550	550	550
Metals	umno/em	1000	IJ	360	370	320	310	300	330	330	330
Aluminum, Total, ICAP/MS	ug/l	1000	P	ND	ND	ND	ND	ND	ND	ND	ND
Antimony, Total, ICAP/MS	ug/l	6	P	ND	ND	ND	ND	ND	ND	ND	ND
Arsenic, Total, ICAP/MS	ug/l	10	P	5.1	4.4	ND	ND	3.1	2.9	5	4.8
Barium, Total, ICAP/MS	ug/l	1000	P	43	38	54	50	80	74	140	140
Beryllium, Total, ICAP/MS	ug/l	4	P	ND	ND	ND	ND	ND	ND	ND	ND
Cadmium, Total, ICAP/MS	ug/l	5	P	ND	ND	ND	ND	ND	ND	ND	ND
Copper, Total, ICAP/MS	ug/l	1200	P	ND	ND	ND	NID				
Chromium, Total, ICAP/MS		1300	1	.,2	112		ND	ND	ND	ND	ND
Hexavalent Chromium	ug/l	50	P	ND	ND	ND	ND ND	ND ND	ND ND	ND ND	ND ND
	ug/l ug/l										
Lead, Total, ICAP/MS		50 15	P P	ND ND ND	ND 0.21 ND	ND ND ND	ND ND ND	ND ND ND	ND ND ND	ND ND ND	ND ND ND
Nickel, Total, ICAP/MS	ug/l	50 15 100	P P P	ND ND ND	ND 0.21 ND ND	ND ND ND ND	ND ND ND ND	ND ND	ND ND	ND ND ND	ND ND ND ND
Nickel, Total, ICAP/MS Selenium, Total, ICAP/MS	ug/l ug/l ug/l ug/l	50 15 100 50	P P P	ND ND ND ND ND ND	ND 0.21 ND ND	ND ND ND ND	ND ND ND ND ND ND	ND ND ND ND ND ND	ND ND ND ND ND	ND ND ND ND ND	ND ND ND ND ND ND
Nickel, Total, ICAP/MS Selenium, Total, ICAP/MS Silver, Total, ICAP/MS	ug/l ug/l ug/l ug/l ug/l	50 15 100 50 100	P P P S	ND ND ND ND ND ND ND	ND 0.21 ND ND ND ND ND	ND ND ND ND ND ND ND ND	ND ND ND ND ND ND ND ND	ND ND ND ND ND ND ND	ND ND ND ND ND ND ND ND	ND ND ND ND ND ND ND	ND ND ND ND ND ND ND ND
Nickel, Total, ICAP/MS Selenium, Total, ICAP/MS Silver, Total, ICAP/MS Thallium, Total, ICAP/MS	ug/l ug/l ug/l ug/l ug/l ug/l ug/l	50 15 100 50 100 2	P P P S P	ND	ND 0.21 ND ND ND ND ND ND ND ND ND	ND	ND	ND	ND	ND	ND
Nickel, Total, ICAP/MS Selenium, Total, ICAP/MS Silver, Total, ICAP/MS Thallium, Total, ICAP/MS Zinc, Total, ICAP/MS	ug/l ug/l ug/l ug/l ug/l	50 15 100 50 100	P P P S	ND ND ND ND ND ND ND	ND 0.21 ND ND ND ND ND	ND ND ND ND ND ND ND ND	ND ND ND ND ND ND ND ND	ND ND ND ND ND ND ND	ND ND ND ND ND ND ND ND	ND ND ND ND ND ND ND	ND ND ND ND ND ND ND ND
Nickel, Total, ICAP/MS Selenium, Total, ICAP/MS Silver, Total, ICAP/MS Thallium, Total, ICAP/MS Zinc, Total, ICAP/MS Volatile Organic Compounds	ug/l ug/l ug/l ug/l ug/l ug/l ug/l ug/l	50 15 100 50 100 2 5000	P P P S P	ND N	ND 0.21 ND	ND N	ND	ND	ND N	ND	ND
Nickel, Total, ICAP/MS Selenium, Total, ICAP/MS Silver, Total, ICAP/MS Thallium, Total, ICAP/MS Zinc, Total, ICAP/MS Volatile Organic Compounds Trichloroethylene (TCE)	ug/l ug/l ug/l ug/l ug/l ug/l ug/l ug/l	50 15 100 50 100 2 5000	P P P P S P S	ND N	ND 0.21 ND	ND N	ND N	ND N	ND N	ND N	ND N
Nickel, Total, ICAP/MS Selenium, Total, ICAP/MS Silver, Total, ICAP/MS Thallium, Total, ICAP/MS Zinc, Total, ICAP/MS Volatile Organic Compounds Trichloroethylene (TCE) Tetrachloroethylene (PCE)	ug/l ug/l ug/l ug/l ug/l ug/l ug/l ug/l	50 15 100 50 100 2 5000	P P P S P S P P	ND N	ND 0.21 ND	ND N	ND N	ND N	ND N	ND N	ND N
Nickel, Total, ICAP/MS Selenium, Total, ICAP/MS Silver, Total, ICAP/MS Thallium, Total, ICAP/MS Zinc, Total, ICAP/MS Zinc, Total, ICAP/MS Zinc, Total, ICAP/MS Totallie Organic Compounds Trichloroethylene (TCE) Tetrachloroethylene (PCE) 1,1-Dichloroethylene	ug/l ug/l ug/l ug/l ug/l ug/l ug/l ug/l	50 15 100 50 100 2 5000 5 5 6	P P P S P S P P P	ND N	ND 0.21 ND	ND N	ND N	ND N	ND N	ND N	ND N
Nickel, Total, ICAP/MS Selenium, Total, ICAP/MS Silver, Total, ICAP/MS Thallium, Total, ICAP/MS Zinc, Total, ICAP/MS Zinc, Total, ICAP/MS Zinc, Total, ICAP/MS Trichloroethylene (TCE) Tetrachloroethylene (PCE) 1,1-Dichloroethylene cis-1,2-Dichloroethylene	ug/l ug/l ug/l ug/l ug/l ug/l ug/l ug/l	50 15 100 50 100 2 5000 5 6 6	P P P S P S P P P P	ND N	ND 0.21 ND	ND N	ND N	ND N	ND N	ND N	ND N
Nickel, Total, ICAP/MS Selenium, Total, ICAP/MS Silver, Total, ICAP/MS Thallium, Total, ICAP/MS Zinc, Total, ICAP/MS Zinc, Total, ICAP/MS Volatile Organic Compounds Trichloroethylene (TCE) Tetrachloroethylene (PCE) 1,1-Dichloroethylene cis-1,2-Dichloroethylene trans-1,2-Dichloroethylene	ug/l ug/l ug/l ug/l ug/l ug/l ug/l ug/l	50 15 100 50 100 2 5000 5 5 6	P P P S P S P P P	ND N	ND 0.21 ND	ND N	ND N	ND N	ND N	ND N	ND N
Nickel, Total, ICAP/MS Selenium, Total, ICAP/MS Silver, Total, ICAP/MS Thallium, Total, ICAP/MS Zinc, Total, ICAP/MS Zinc, Total, ICAP/MS Zinc, Total, ICAP/MS Volatile Organic Compounds Trichloroethylene (TCE) Tetrachloroethylene (PCE) 1,1-Dichloroethylene cis-1,2-Dichloroethylene trans-1,2-Dichloroethylene Chloroform (Trichloromethane)	ug/l ug/l ug/l ug/l ug/l ug/l ug/l ug/l	50 15 100 50 100 2 5000 5 5 6 6 10	P P P S P S P P P P P P P P P P P P P	ND N	ND 0.21 ND	ND N	ND N	ND N	ND N	ND N	ND N
Nickel, Total, ICAP/MS Selenium, Total, ICAP/MS Silver, Total, ICAP/MS Thallium, Total, ICAP/MS Zinc, Total, ICAP/MS Zinc, Total, ICAP/MS Zinc, Total, ICAP/MS Volatile Organic Compounds Trichloroethylene (TCE) 1,1-Dichloroethylene cis-1,2-Dichloroethylene trans-1,2-Dichloroethylene Chloroform (Trichloromethane) Carbon Tetrachloride	ug/l ug/l ug/l ug/l ug/l ug/l ug/l ug/l	50 15 100 50 100 2 5000 5 5 6 6 6 10	P P P S P S P P P P P P P P P P P	ND N	ND 0.21 ND	ND N	ND N	ND N	ND N	ND N	ND N
Nickel, Total, ICAP/MS Selenium, Total, ICAP/MS Silver, Total, ICAP/MS Thallium, Total, ICAP/MS Zinc, Total, ICAP/MS Zinc, Total, ICAP/MS Zinc, Total, ICAP/MS Trichloroethylene (TCE) Tetrachloroethylene (PCE) 1,1-Dichloroethylene trans-1,2-Dichloroethylene trans-1,2-Dichloroethylene Chloroform (Trichloromethane) Carbon Tetrachloride 1,1-Dichloroethylene	ug/l ug/l ug/l ug/l ug/l ug/l ug/l ug/l	50 15 100 50 100 2 5000 5 5 6 6 10 0.5 5	P P P S P S P P P P P P P P P	ND N	ND 0.21 ND	ND N	ND N	ND N	ND N	ND N	ND N
Nickel, Total, ICAP/MS Selenium, Total, ICAP/MS Silver, Total, ICAP/MS Thallium, Total, ICAP/MS Zinc, Total, ICAP/MS Zinc, Total, ICAP/MS Volatile Organic Compounds Trichloroethylene (TCE) Tetrachloroethylene (PCE) 1,1-Dichloroethylene trans-1,2-Dichloroethylene Chloroform (Trichloromethane) Carbon Tetrachloride 1,1-Dichloroethylene 1,2-Dichloroethylene Lorbon Tetrachloride 1,1-Dichloroethane	ug/l ug/l ug/l ug/l ug/l ug/l ug/l ug/l	50 15 100 50 100 2 5000 5 5 6 6 6 10 0.5 5 0.5	P P P S P S P P P P P P P P P P	ND N	ND 0.21 ND	ND N	ND N	ND N	ND N	ND N	ND N
Nickel, Total, ICAP/MS Selenium, Total, ICAP/MS Silver, Total, ICAP/MS Thallium, Total, ICAP/MS Zinc, Total, ICAP/MS Zinc, Total, ICAP/MS Zinc, Total, ICAP/MS Trichloroethylene (TCE) Tetrachloroethylene (PCE) 1,1-Dichloroethylene trans-1,2-Dichloroethylene trans-1,2-Dichloroethylene Chloroform (Trichloromethane) Carbon Tetrachloride 1,1-Dichloroethylene	ug/l ug/l ug/l ug/l ug/l ug/l ug/l ug/l	50 15 100 50 100 2 5000 5 5 6 6 10 0.5 5	P P P P S P S P P P P P P P P P	ND N	ND 0.21 ND	ND N	ND N	ND N	ND N	ND N	ND N
Nickel, Total, ICAP/MS Selenium, Total, ICAP/MS Silver, Total, ICAP/MS Thallium, Total, ICAP/MS Zinc, Total, ICAP/MS Zinc, Total, ICAP/MS Zinc, Total, ICAP/MS Zinc, Total, ICAP/MS Volatile Organic Compounds Trichloroethylene (TCE) Tetrachloroethylene (PCE) 1,1-Dichloroethylene trans-1,2-Dichloroethylene Chloroform (Trichloromethane) Carbon Tetrachloride 1,1-Dichloroethane 1,2-Dichloroethane Fluorotrichloromethane-Freon11 Freon 113	ug/l ug/l ug/l ug/l ug/l ug/l ug/l ug/l	50 15 100 50 100 2 5000 5 5 6 6 10 0.5 5 0.5	P P P P S S P P P P P P P P P P P P	ND N	ND 0.21 ND	ND N	ND N	ND N	ND N	ND N	ND N
Nickel, Total, ICAP/MS Selenium, Total, ICAP/MS Silver, Total, ICAP/MS Thallium, Total, ICAP/MS Zinc, Total, ICAP/MS Zinc, Total, ICAP/MS Zinc, Total, ICAP/MS Zinc, Total, ICAP/MS Volatile Organic Compounds Trichloroethylene (TCE) Tetrachloroethylene (PCE) 1,1-Dichloroethylene cis-1,2-Dichloroethylene trans-1,2-Dichloroethylene Chloroform (Trichloromethane) Carbon Tetrachloride 1,1-Dichloroethane 1,2-Dichloroethane I,2-Dichloroethane I,2-Dichloroethane I,2-Dichloroethane I,2-Dichloroethane I,2-Dichloroethane	ug/l ug/l ug/l ug/l ug/l ug/l ug/l ug/l	50 15 100 50 100 2 5000 5 5 6 6 10 0.5 5 0.5 150 1200	P P P P S S P P P P P P P P P P P P P P	ND N	ND 0.21 ND	ND N	ND N	ND N	ND N	ND N	ND N
Nickel, Total, ICAP/MS Selenium, Total, ICAP/MS Silver, Total, ICAP/MS Thallium, Total, ICAP/MS Thallium, Total, ICAP/MS Zinc, Total, ICAP/MS Zinc, Total, ICAP/MS Zinc, Total, ICAP/MS Zinc, Total, ICAP/MS Trichloroethylene (TCE) Tetrachloroethylene (PCE) 1,1-Dichloroethylene trans-1,2-Dichloroethylene trans-1,2-Dichloroethylene Chloroform (Trichloromethane) Carbon Tetrachloride 1,1-Dichloroethane 1,2-Dichloroethane Fluorotrichloromethane-Freon11 Freon 113 Isopropylbenzene	ug/l ug/l ug/l ug/l ug/l ug/l ug/l ug/l	50 15 100 50 100 2 5000 5 6 6 10 0.5 5 0.5 150 1200 770	P P P P S S P P P P P P P P P P P P P P	ND N	ND	ND N	ND N	ND N	ND N	ND N	ND N
Nickel, Total, ICAP/MS Selenium, Total, ICAP/MS Silver, Total, ICAP/MS Thallium, Total, ICAP/MS Thallium, Total, ICAP/MS Zinc, Total, ICAP/MS Zinc, Total, ICAP/MS Zinc, Total, ICAP/MS Volatile Organic Compounds Trichloroethylene (TCE) Tetrachloroethylene (PCE) 1,1-Dichloroethylene cis-1,2-Dichloroethylene trans-1,2-Dichloroethylene Chloroform (Trichloromethane) Carbon Tetrachloride 1,1-Dichloroethane 1,2-Dichloroethane 1,2-Dichloroethane Fluorottrichloromethane-Freon11 Freon 113 Isopropylbenzene Dichlorodifluoromethane	ug/l ug/l ug/l ug/l ug/l ug/l ug/l ug/l	50 15 100 50 100 2 5000 5 6 6 10 0.5 5 0.5 150 1200 770 1000	P P P P S P S P P P P P P P P N N	ND N	ND 0.21 ND	ND N	ND N	ND N	ND N	ND N	ND N
Nickel, Total, ICAP/MS Selenium, Total, ICAP/MS Silver, Total, ICAP/MS Thallium, Total, ICAP/MS Thallium, Total, ICAP/MS Zinc, Total, ICAP/MS Trichloroethylene (TCE) Tetrachloroethylene (PCE) 1,1-Dichloroethylene trans-1,2-Dichloroethylene Chloroform (Trichloromethane) Carbon Tetrachloride 1,1-Dichloroethane 1,2-Dichloroethane Fluorotrichloromethane-Freon11 Freon113 Isopropylbenzene Dichlorodifluoromethane m,p-Xylenes	ug/l ug/l ug/l ug/l ug/l ug/l ug/l ug/l	50 15 100 50 100 2 5000 5 6 6 10 0.5 5 0.5 150 1200 770 1000 1750	P P P P S P S P P P P P P P P N N P	ND N	ND	ND N	ND N	ND N	ND N	ND N	ND N
Nickel, Total, ICAP/MS Selenium, Total, ICAP/MS Silver, Total, ICAP/MS Thallium, Total, ICAP/MS Thallium, Total, ICAP/MS Zinc, Total, ICAP/MS Zinc, Total, ICAP/MS Zinc, Total, ICAP/MS Zinc, Total, ICAP/MS Volatile Organic Compounds Trichloroethylene (TCE) Tetrachloroethylene (PCE) 1,1-Dichloroethylene trans-1,2-Dichloroethylene Chloroform (Trichloromethane) Carbon Tetrachloride 1,1-Dichloroethane 1,2-Dichloroethane Fluorotrichloromethane-Freon11 Freon 113 Isopropylbenzene Dichlorodifluoromethane m,p-Xylenes Methylene Chloride	ug/l ug/l ug/l ug/l ug/l ug/l ug/l ug/l	50 15 100 50 100 2 5000 5 6 6 10 0.5 5 0.5 150 1200 770 1000 1750 5	P P P P S P S P P P P P P P P P P P P P	ND N	ND	ND N	ND N	ND N	ND N	ND N	ND N
Nickel, Total, ICAP/MS Selenium, Total, ICAP/MS Silver, Total, ICAP/MS Thallium, Total, ICAP/MS Thallium, Total, ICAP/MS Zinc, Total, ICAP/MS Zinc, Total, ICAP/MS Zinc, Total, ICAP/MS Zinc, Total, ICAP/MS Trichloroethylene (TCE) Tetrachloroethylene (PCE) 1,1-Dichloroethylene cis-1,2-Dichloroethylene trans-1,2-Dichloroethylene Chloroform (Trichloromethane) Carbon Tetrachloride 1,1-Dichloroethane 1,2-Dichloroethane Fluorotrichloromethane-Freon11 Freon 113 Isopropylbenzene Dichlorodifluoromethane m.p-Xylenes Methylene Chloride Toluene	ug/l ug/l ug/l ug/l ug/l ug/l ug/l ug/l	50 15 100 50 100 2 5000 5 6 6 10 0.5 5 0.5 150 170 170 170 1750 5 150	P P P P S S P P P P P P P P P P P P P P	ND N	ND 0.21 ND	ND N	ND N	ND N	ND N	ND N	ND N
Nickel, Total, ICAP/MS Selenium, Total, ICAP/MS Silver, Total, ICAP/MS Thallium, Total, ICAP/MS Zinc, Total, ICAP/MS Trichloroethylene (TCE) Tetrachloroethylene (PCE) 1,1-Dichloroethylene cis-1,2-Dichloroethylene trans-1,2-Dichloroethylene Chloroform (Trichloromethane) Carbon Tetrachloride 1,1-Dichloroethane 1,2-Dichloroethane Fluorotrichloromethane-Freon11 Freon 113 Isopropylbenzene Dichlorodifluoromethane m,p-Xylenes Methylene Chloride Toluene Ethylbenzene	ug/l ug/l ug/l ug/l ug/l ug/l ug/l ug/l	50 15 100 50 100 2 5000 5 6 6 10 0.5 5 0.5 150 100 1750 5 150 300	P P P P S S P P P P P P P P P P P P P N N P P P N N P P P N N P P P P N N P P P P N N P P P P R N R P P P P	ND N	ND 0.21 ND	ND N	ND N	ND N	ND N	ND N	ND N

Page 1 of 19

						Page 1 01					
Constituents							Cars	on #1			
Committee	Units	MCL	Type	Zoi			ne 2		ne 3		ne 4
General Minerals	Þ	Z	Ĥ	04/05/11	08/26/11	04/05/11	08/26/11	04/05/11	08/26/11	04/05/11	08/26/11
Total Dissolved Solid (TDS)	mg/l	1000	S	190	200	230	230	290	310	360	370
Cation Sum	meq/l			3.4	3.6	4	4.1	5.1	5.1	6.3	6.4
Anion Sum	meq/l			3.5	3.4	4.1	4	5.2	5.2	6.3	6.3
Iron, Total, ICAP	mg/l	0.30	S	ND	ND	0.023	0.021	ND	ND	0.069	0.066
Manganese, Total, ICAP/MS	ug/l	50	S	22	21	15	14	29	30	95	93
Turbidity Alkalinity	NTU mg/l	5	S	0.61 150	1 140	0.21 170	0.65 170	0.069	0.097	0.39 180	0.5 180
Boron	mg/l	1	N	0.086	0.095	0.094	0.1	0.096	0.1	0.11	0.12
Bicarbonate as HCO3,calculated	mg/l			180	170	210	210	200	200	220	220
Calcium, Total, ICAP	mg/l			20	21	32	32	43	42	52	53
Carbonate as CO3, Calculated	mg/l			2.1	ND	2.2	ND	ND	ND	ND	ND
Hardness (Total, as CaCO3)	mg/l			66	69	110	110	160	160	190	190
Chloride	mg/l	500	S	20	20	21	21	22	26	42	42
Fluoride	mg/l	2	P	0.24	0.24	0.2	0.2	0.28	0.29	0.38	0.39
Hydroxide as OH, Calculated Langelier Index - 25 degree	mg/l None			ND 0.36	ND 0.22	ND 0.59	ND 0.54	ND 0.63	ND 0.28	ND 0.54	ND 0.52
Magnesium, Total, ICAP	None			4	4.2	6.9	7	12	12	15	15
Mercury	ug/l	2	P	ND	ND	ND	, ND	ND	ND	ND	ND
Nitrate-N by IC	mg/l	10	P	ND	ND	ND	ND	ND	ND	ND	ND
Nitrite, Nitrogen by IC	mg/l	1	P	ND	ND	ND	ND	ND	ND	ND	ND
Potassium, Total, ICAP	mg/l			2.7	2.7	2.4	2.4	2.8	2.8	3.5	3.6
Sodium, Total, ICAP	mg/l		_	47	49	41	42	44	43	55	56
Sulfate	mg/l	500	S	ND ND	ND ND	ND ND	ND	61 ND	61 ND	70	70 ND
Surfactants Total Nitrate, Nitrite-N, CALC	mg/l mg/l	0.5	S P	ND ND	ND ND	ND ND	ND ND	ND ND	ND ND	ND ND	ND ND
Total Organic Carbon	mg/l	10	Р	0.77	0.86	0.45	0.47	0.34	0.43	0.38	0.44
Carbon Dioxide	mg/l			ND	2.2	2.1	2.3	2.4	5	4.4	4.6
General Physical Properties											
Apparent Color	ACU	15	S	10	5	5	3	3	3	ND	ND
Lab pH	Units			8.3	8.1	8.2	8.2	8.1	7.8	7.9	7.9
Odor	TON	3	S	1	2	2	1	ND	2	3	2
pH of CaCO3 saturation(25C)	Units			7.9 7.4	7.9 7.4	7.6 7.2	7.6 7.2	7.5 7.1	7.5 7.1	7.4	7.4
pH of CaCO3 saturation(60C) Specific Conductance	Units umho/cm	1600	S	340	340	390	390	500	520	6.9	6.9
Metals	ummo/em	1000		340	340	370	370	300	320	030	020
Aluminum, Total, ICAP/MS	ug/l	1000	P	ND	ND	ND	ND	ND	ND	ND	ND
Antimony, Total, ICAP/MS	ug/l	6	P	ND	ND	ND	ND	ND	ND	ND	ND
Arsenic, Total, ICAP/MS	ug/l	10	P	ND	ND	ND	ND	ND	ND	ND	ND
Barium, Total, ICAP/MS	ug/l	1000	P	16	16	37	36	66	66	180	190
Beryllium, Total, ICAP/MS	ug/l	4	P	ND	ND	ND	ND	ND	ND	ND	ND
Cadmium, Total, ICAP/MS Copper, Total, ICAP/MS	ug/l ug/l	5 1300	P P	ND ND	ND ND	ND ND	ND ND	ND ND	ND ND	ND ND	ND ND
Chromium, Total, ICAP/MS	ug/l	50	P	ND	ND	ND	ND	ND	ND	ND	ND
Hexavalent Chromium	ug/l			ND	ND	ND	ND	ND	ND	ND	ND
Lead, Total, ICAP/MS	ug/l	15	P	ND	ND	ND	ND	ND	ND	ND	ND
Nickel, Total, ICAP/MS	ug/l	100	P	ND	ND	ND	ND	ND	ND	ND	ND
Selenium, Total, ICAP/MS	ug/l	50	P	ND	ND	ND	ND	ND	ND	ND	ND
Silver, Total, ICAP/MS	ug/l	100	S	ND	ND	ND	ND	ND	ND	ND	ND
Thallium, Total, ICAP/MS	ug/l	5000	P	ND ND	ND ND	ND ND	ND ND	ND ND	ND ND	ND ND	ND ND
Zinc, Total, ICAP/MS Volatile Organic Compounds	ug/l	5000	S	ND	ND	ND	ND	ND	ND	ND	ND
Trichloroethylene (TCE)	ug/l	5	P	ND	ND	ND	ND	ND	ND	ND	ND
Tetrachloroethylene (PCE)	ug/l	5	P	ND	ND	ND	ND	ND	ND	ND	ND
1,1-Dichloroethylene	ug/l	6	P	ND	ND	ND	ND	ND	ND	ND	ND
cis-1,2-Dichloroethylene	ug/l	6	P	ND ND	ND	ND	ND	ND	ND ND	ND ND	ND
trans-1,2-Dichloroethylene Chloroform (Trichloromethane)	ug/l ug/l	10	P	ND ND	ND ND	ND ND	ND ND	ND ND	ND ND	ND ND	ND ND
Carbon Tetrachloride	ug/l ug/l	0.5	P	ND ND	ND ND	ND ND	ND ND	ND ND	ND ND	ND ND	ND ND
1,1-Dichloroethane	ug/l	5	P	ND	ND	ND	ND	ND	ND	ND	ND
1,2-Dichloroethane	ug/l	0.5	P	ND	ND	ND	ND	ND	ND	ND	ND
Fluorotrichloromethane-Freon11	ug/l	150	P	ND	ND	ND	ND	ND	ND	ND	ND
Freon 113	ug/l	1200	P	ND ND	ND ND	ND ND	ND ND	ND ND	ND ND	ND ND	ND ND
Isopropylbenzene Dichlorodifluoromethane	ug/l ug/l	770 1000	N N	ND ND	ND ND	ND ND	ND ND	ND ND	ND ND	ND ND	ND ND
m,p-Xylenes	ug/l	1750	P	ND ND	ND	ND	ND	ND	ND ND	ND	ND
Methylene Chloride	ug/l	5	P	ND	ND	ND	ND	ND	ND	ND	ND
Toluene	ug/l	150	P	ND	ND	ND	ND	ND	ND	ND	ND
Ethyl benzene	ug/l	300	P	ND	ND	ND	ND	ND	ND	ND	ND
Benzene	ug/l	1 12	P	ND ND	ND ND	ND ND	ND	ND	ND ND	ND ND	ND ND
MTBE Perchlorate	ug/l ug/l	13	P P	ND ND	ND ND	ND ND	ND ND	ND ND	ND ND	ND ND	ND ND
MCI · Maximum Contaminan						(P): Primary MC				ND): Not Detected	מא

Page 2 of 19

							ige 2 01 19						
G								Cars	on #2				
Constituents	its	J.	be	Zo	ne 1	Zo	ne 2	Zo	ne 3	Zo	ne 4	Zor	ne 5
	Units	MCL	Туре	03/29/11	09/19/11	03/29/11	09/19/11	03/29/11	09/19/11	03/29/11	09/19/11	03/29/11	09/19/11
General Minerals Total Dissolved Solid (TDS)	mg/l	1000	S	220	240	250	260	280	280	230	240	260	270
Cation Sum	meq/l	1000	٥	3.8	3.9	4.5	4.7	4.8	5	4.4	4.6	4.7	4.8
Anion Sum	meq/l			4	3.8	4.6	4.5	4.9	4.9	4.3	4.3	4.6	4.6
Iron, Total, ICAP	mg/l	0.30	S	ND	ND	ND	ND	0.022	ND	ND	ND	0.062	0.063
Manganese, Total, ICAP/MS	ug/l	50	S	2.3	2	7.1	6.5	17	14	9.6	8.5	50	48
Turbidity	NTU	5	S	0.13	4.8	0.11	0.18	0.071	0.4	0.23	0.19	3.4	0.27
Alkalinity	mg/l			170	160	200	190	180	180	190	180	180	180
Boron	mg/l	1	N	0.13	0.13	0.13	0.12	0.12	0.12	0.1	0.11	0.1	0.1
Bicarbonate as HCO3,calculated Calcium, Total, ICAP	mg/l mg/l			200	200	240 11	230	220 30	220 30	220 32	220 34	220 42	220 43
Carbonate as CO3, Calculated	mg/l			10	3.9	5.5	2.7	3.1	ND	2.4	ND	2.1	ND
Hardness (Total, as CaCO3)	mg/l			8	8.1	42	43	120	120	130	130	140	150
Chloride	mg/l	500	S	19	19	21	22	22	23	22	22	21	21
Fluoride	mg/l	2	P	0.3	0.33	0.25	0.26	0.25	0.27	0.22	0.23	0.27	0.29
Hydroxide as OH, Calculated	mg/l			ND	ND	ND	ND	ND	ND	ND	ND	ND	ND
Langelier Index - 25 degree	None			0.14	-0.26	0.51	0.21	0.71	0.52	0.64	0.53	0.68	0.56
Magnesium, Total, ICAP	None			0.41	0.42	3.7	3.8	10	10	11	12	9.6	9.7
Mercury	ug/l	2	P	ND	ND	ND	ND	ND	ND	ND	ND	ND	ND
Nitrate-N by IC	mg/l	10	P	ND ND	ND ND	ND ND	ND ND	ND ND	ND ND	ND ND	ND ND	ND ND	ND ND
Nitrite, Nitrogen by IC Potassium, Total, ICAP	mg/l mg/l	1	P	ND 1.8	ND 1.8	ND 4	ND 4	ND 4.5	ND 4.5	ND 3.9	ND 4	ND 3.3	ND 3.3
Sodium, Total, ICAP	mg/l mg/l			83	86	81	85	55	59	40	41	3.3 40	40
Sulfate	mg/l	500	S	ND	ND	1	1	30	39	ND	ND	19	20
Surfactants	mg/l	0.5	S	ND	ND	ND	ND	ND	ND	ND	ND	ND	ND
Total Nitrate, Nitrite-N, CALC	mg/l	10	P	ND	ND	ND	ND	ND	ND	ND	ND	ND	ND
Total Organic Carbon	mg/l			1.8	1.9	1	1.1	0.57	0.64	0.52	0.49	0.32	0.42
Carbon Dioxide	mg/l			ND	ND	ND	2.1	ND	2.5	2.2	2.9	2.5	3.2
General Physical Properties				1	•	1	1	1	•	1	1		
Apparent Color	ACU	15	S	25	30	20	20	5	5	3	3	3	ND
Lab pH	Units	_	_	8.9	8.5	8.6	8.2	8.3	8.1	8.2	8.1	8.2	8
Odor	TON	3	S	1	1	1	3	1	1	1	1	1	2
pH of CaCO3 saturation(25C) pH of CaCO3 saturation(60C)	Units Units			8.7 8.3	8.7 8.3	7.6	7.6	7.6 7.2	7.6	7.6 7.1	7.6 7.1	7.5	7.5
Specific Conductance	umho/cm	1600	S	370	380	430	430	470	480	410	410	440	440
Metals	ummo, em	1000	J	3,0	300	150	130	170	100		110		110
Aluminum, Total, ICAP/MS	ug/l	1000	P	20	20	ND	ND	ND	ND	ND	ND	ND	ND
Antimony, Total, ICAP/MS	ug/l	6	P	ND	ND	ND	ND	ND	ND	ND	ND	ND	ND
Arsenic, Total, ICAP/MS	ug/l	10	P	ND	ND	ND	ND	ND	ND	ND	ND	ND	ND
Barium, Total, ICAP/MS	ug/l	1000	P	ND	ND	6	5.8	14	14	16	16	22	22
Beryllium, Total, ICAP/MS	ug/l	4	P	ND	ND	ND	ND	ND	ND	ND	ND	ND	ND
Cadmium, Total, ICAP/MS	ug/l	5	P	ND	ND	ND	ND	ND	ND	ND	ND	ND	ND
Copper, Total, ICAP/MS	ug/l	1300	P	ND	ND	ND	ND	ND	ND	ND	ND	ND	ND
Chromium, Total, ICAP/MS Hexavalent Chromium	ug/l ug/l	50	P	1.2 ND	ND 0.021	2.4 ND	ND ND	1.8 ND	ND ND	ND ND	ND ND	ND	ND ND
Lead, Total, ICAP/MS	ug/l ug/l	15	P	ND ND	0.021 ND	ND ND	ND ND	ND ND	ND ND	ND ND	ND ND	ND ND	ND ND
Nickel, Total, ICAP/MS	ug/l	100	P	ND	ND	ND	ND	ND	ND	ND	ND	ND	ND
Selenium, Total, ICAP/MS	ug/l	50	P	ND	ND	ND	ND	ND	ND	ND	ND	ND	ND
Silver, Total, ICAP/MS	ug/l	100	S	ND	ND	ND	ND	ND	ND	ND	ND	ND	ND
Thallium, Total, ICAP/MS	ug/l	2	P	ND	ND	ND	ND	ND	ND	ND	ND	ND	ND
Zinc, Total, ICAP/MS	ug/l	5000	S	ND	ND	ND	ND	ND	ND	ND	ND	ND	ND
Volatile Organic Compounds	-			170	1770	1770			170	1770	1770	1770	1770
Trichloroethylene (TCE) Tetrachloroethylene (PCE)	ug/l	5	P P	ND ND	ND ND	ND ND	ND ND	ND ND	ND ND	ND ND	ND ND	ND ND	ND ND
1,1-Dichloroethylene (PCE)	ug/l ug/l	6	P	ND ND	ND ND	ND ND	ND ND	ND ND	ND ND	ND ND	ND ND	ND ND	ND ND
cis-1,2-Dichloroethylene	ug/l	6	P	ND	ND	ND	ND	ND	ND	ND	ND	ND	ND
trans-1,2-Dichloroethylene	ug/l	10	P	ND	ND	ND	ND	ND	ND	ND	ND	ND	ND
Chloroform (Trichloromethane)	ug/l			ND	ND	ND	ND	ND	ND	ND	ND	ND	ND
Carbon Tetrachloride	ug/l	0.5	P	ND	ND	ND	ND	ND	ND	ND	ND	ND	ND
1,1-Dichloroethane	ug/l	5	P	ND	ND	ND	ND	ND	ND	ND	ND	ND	ND
1,2-Dichloroethane Fluorotrichloromethane-Freon11	ug/l ug/l	0.5 150	P P	ND ND	ND ND	ND ND	ND ND	ND ND	ND ND	ND ND	ND ND	ND ND	ND ND
Freon 113	ug/l ug/l	1200	P	ND ND	ND ND	ND ND	ND ND	ND ND	ND ND	ND ND	ND ND	ND ND	ND ND
Isopropylbenzene	ug/l	770	N	ND	ND	ND	ND	ND	ND	ND	ND	ND	ND
Dichlorodifluoromethane	ug/l	1000	N	ND	ND	ND	ND	ND	ND	ND	ND	ND	ND
m,p-Xylenes	ug/l	1750	P	ND	ND	ND	ND	ND	ND	ND	ND	ND	ND
Methylene Chloride	ug/l	5	P	ND	ND	ND	ND	ND	ND	ND	ND	ND	ND
Toluene	ug/l	150	P	ND	ND	ND	ND	ND	ND	ND	ND	ND	ND
Ethyl benzene	ug/l	300	P	ND	ND ND	ND ND	ND	ND ND	ND ND	ND ND	ND ND	ND ND	ND ND
Benzene MTBE	ug/l ug/l	1 13	P P	ND ND	ND ND	ND ND	ND ND	ND ND	ND ND	ND ND	ND ND	ND ND	ND ND
Perchlorate Perchlorate	ug/l ug/l	6	P	ND ND	ND ND	ND ND	ND ND	ND ND	ND ND	ND ND	ND ND	ND ND	ND ND
MCI : Maximum Contaminan									rv MCL (N):				

Page 3 of 19

							Page 3	01 17							
Constituents									Cars	on #3					
0.0-0.0-0.0	Units	MCL	Type	Zoi		Zor			ne 3		ne 4		ne 5		ne 6
General Minerals	נ	2	I	06/08/11	09/19/11	06/08/11	09/19/11	06/08/11	09/19/11	06/08/11	09/19/11	06/08/11	09/19/11	06/08/11	09/19/11
Total Dissolved Solid (TDS)	mg/l	1000	S	510	480	240	230	280	250	250	240	240	240	370	340
Cation Sum	meq/l			8.3	7.7	4	4.1	4.7	4.3	4.2	4.4	4.1	4.4	6.3	5.8
Anion Sum Iron, Total, ICAP	meq/l mg/l	0.30	S	8 0.062	7.6 0.056	4 ND	4 ND	4.7 0.02	4.3 ND	4.1 ND	4.1 ND	4.1 ND	4.2 ND	5.9 0.033	5.6 0.037
Manganese, Total, ICAP/MS	ug/l	50	S	20	19	18	16	16	17	23	22	22	20	30	30
Turbidity	NTU	5	S	1.4	0.78	0.95	0.33	2.5	0.57	0.79	0.37	0.46	1.2	3.5	2.6
Alkalinity	mg/l			360	350	150	150	180	170	170	170	170	180	180	180
Boron Bicarbonate as HCO3,calculated	mg/l mg/l	1	N	0.66	0.67 430	0.11	0.097 190	0.12 220	0.1 210	0.1 210	0.089 210	0.11 210	0.1 220	0.14	0.13
Calcium, Total, ICAP	mg/l			8.3	7.8	18	190	14	15	19	22	30	32	42	42
Carbonate as CO3, Calculated	mg/l			5	4.6	ND	ND	2.3	ND	2	ND	ND	ND	ND	ND
Hardness (Total, as CaCO3)	mg/l			31	29	61	64	47	49	69	79	110	120	150	150
Chloride Fluoride	mg/l mg/l	500	S P	17 0.6	13 0.57	0.26	0.24	26 0.36	0.33	0.33	0.29	0.27	0.25	0.43	0.41
Hydroxide as OH, Calculated	mg/l	2	r	ND	ND	ND	ND	ND	ND	ND	0.29 ND	ND	ND	ND	ND
Langelier Index - 25 degree	None			0.36	0.3	0.29	0.23	0.25	0.17	0.32	0.33	0.51	0.51	0.6	0.6
Magnesium, Total, ICAP	None			2.5	2.3	3.7	3.9	2.9	2.9	5.3	6	8	8.8	11	11
Mercury Nitroto N by IC	ug/l	2	P	ND ND	ND ND	ND ND	ND ND	ND ND	ND ND	ND ND	ND ND	ND ND	ND ND	ND ND	ND ND
Nitrate-N by IC Nitrite, Nitrogen by IC	mg/l mg/l	10	P P	ND ND	ND ND	ND ND	ND ND	ND ND	ND ND	ND ND	ND ND	ND ND	ND ND	ND ND	ND ND
Potassium, Total, ICAP	mg/l			3.4	3	3.2	3.3	3.6	3.5	3.9	4.1	2.9	3.1	3.9	3.8
Sodium, Total, ICAP	mg/l			170	160	63	63	85	75	62	62	42	46	73	64
Sulfate	mg/l	500	S	16	4	17 ND	15 ND	15 ND	6 ND	5 ND	3	1	ND	70 ND	60 ND
Surfactants Total Nitrate, Nitrite-N, CALC	mg/l mg/l	0.5	S P	ND ND	ND ND	ND ND	ND ND	ND ND	ND ND	ND ND	ND ND	ND ND	ND ND	ND ND	ND ND
Total Organic Carbon	mg/l	10		15	14	1.4	1.2	3	2	1.3	1.1	0.56	0.52	1.2	0.78
Carbon Dioxide	mg/l			4.1	4.3	ND	2.3	2.3	2.6	2.2	2.6	2.5	2.8	3.1	3.1
General Physical Properties	A CILI	1.5	a	120	100	-	10		1.7	-	-	2	1 2	MD	2
Apparent Color Lab pH	ACU Units	15	S	8.2	8.2	5 8.2	10 8.1	15 8.2	15 8.1	5 8.2	5 8.1	3 8.1	3 8.1	ND 8.1	3 8.1
Odor	TON	3	S	17	4	2	1	3	1	1	2	1	1	4	1
pH of CaCO3 saturation(25C)	Units			7.9	7.9	7.9	7.9	8	8	7.9	7.8	7.6	7.6	7.5	7.5
pH of CaCO3 saturation(60C)	Units	4.600		7.4	7.5	7.5	7.4	7.5	7.5	7.4	7.3	7.2	7.2	7	7
Specific Conductance  Metals	umho/cm	1600	S	770	710	400	400	460	420	410	400	400	400	580	540
Aluminum, Total, ICAP/MS	ug/l	1000	P	ND	ND	ND	ND	ND	ND	ND	ND	ND	ND	ND	ND
Antimony, Total, ICAP/MS	ug/l	6	P	ND	ND	ND	ND	ND	ND	ND	ND	ND	ND	ND	ND
Arsenic, Total, ICAP/MS	ug/l	10	P	ND 0.4	ND	ND 15	ND 15	ND	ND 12	ND 15	ND 15	ND 20	ND 20	1.2	1.4
Barium, Total, ICAP/MS Beryllium, Total, ICAP/MS	ug/l ug/l	1000	P P	8.4 ND	7 ND	15 ND	15 ND	14 ND	12 ND	15 ND	15 ND	29 ND	28 ND	54 ND	51 ND
Cadmium, Total, ICAP/MS	ug/l	5	P	ND	ND	ND	ND	ND	ND	ND	ND	ND	ND	ND	ND
Copper, Total, ICAP/MS	ug/l	1300	P	ND	ND	ND	ND	ND	ND	ND	ND	ND	ND	ND	ND
Chromium, Total, ICAP/MS	ug/l	50	P	ND	ND	ND	ND	ND	ND	ND	ND	ND	ND	ND	ND
Hexavalent Chromium Lead, Total, ICAP/MS	ug/l ug/l	15	P	0.04 ND	ND ND	ND ND	ND ND	ND ND	ND ND	ND ND	ND ND	ND ND	ND ND	ND ND	ND ND
Nickel, Total, ICAP/MS	ug/l	100	P	ND	ND	ND	ND	ND	ND	ND	ND	ND	ND	ND	ND
Selenium, Total, ICAP/MS	ug/l	50	P	ND	ND	ND	ND	ND	ND	ND	ND	ND	ND	ND	ND
Silver, Total, ICAP/MS	ug/l	100	S	ND	ND	ND	ND	ND	ND	ND	ND	ND	ND	ND	ND
Thallium, Total, ICAP/MS Zinc, Total, ICAP/MS	ug/l ug/l	5000	P S	ND ND	ND ND	ND ND	ND ND	ND ND	ND ND	ND ND	ND ND	ND ND	ND ND	ND ND	ND ND
Volatile Organic Compounds	ug/1	3000	J.	ND	ND	ND	ND	ND	ND	ND	ND	ND	ND	ND	ND
Trichloroethylene (TCE)	ug/l	5	P	ND	ND	ND	ND	ND	ND	ND	ND	ND	ND	ND	ND
Tetrachloroethylene (PCE) 1,1-Dichloroethylene	ug/l	5	P P	ND ND	ND ND	ND ND	ND ND	ND ND	ND ND	ND ND	ND ND	ND ND	ND ND	ND ND	ND ND
cis-1.2-Dichloroethylene	ug/l ug/l	6	P	ND ND	ND	ND	ND	ND ND	ND ND	ND ND	ND ND	ND ND	ND ND	ND ND	ND
trans-1,2-Dichloroethylene	ug/l	10	P	ND	ND	ND	ND	ND	ND	ND	ND	ND	ND	ND	ND
Chloroform (Trichloromethane)	ug/l	0.7	D	ND	ND	ND	ND	ND	ND	ND	ND	ND	ND	ND	ND
Carbon Tetrachloride  1,1-Dichloroethane	ug/l ug/l	0.5	P P	ND ND	ND ND	ND ND	ND ND	ND ND	ND ND	ND ND	ND ND	ND ND	ND ND	ND ND	ND ND
1,2-Dichloroethane	ug/l	0.5	P	ND	ND	ND	ND	ND	ND	ND	ND	ND	ND	ND	ND
Fluorotrichloromethane-Freon11	ug/l	150	P	ND	ND	ND	ND	ND	ND	ND	ND	ND	ND	ND	ND
Freon 113 Isopropylbenzene	ug/l ug/l	1200 770	P N	ND ND	ND ND	ND ND	ND ND	ND ND	ND ND	ND ND	ND ND	ND ND	ND ND	ND ND	ND ND
Dichlorodifluoromethane	ug/l	1000	N	ND ND	ND ND	ND ND	ND ND	ND ND	ND ND	ND ND	ND ND	ND ND	ND ND	ND ND	ND ND
m,p-Xylenes	ug/l	1750	P	ND	ND	ND	ND	ND	ND	ND	ND	ND	ND	ND	ND
Methylene Chloride	ug/l	5	P	ND	ND	ND ND	ND	ND	ND	ND ND	ND	ND	ND ND	ND	ND
Toluene Ethyl benzene	ug/l ug/l	150 300	P P	ND ND	ND ND	ND ND	ND ND	ND ND	ND ND	ND ND	ND ND	ND ND	ND ND	ND ND	ND ND
Benzene	ug/l	1	P	ND	ND	ND	ND	ND	ND	ND	ND	ND	ND	ND	ND
MTBE	ug/l	13	P	ND	ND	ND	ND	ND	ND	ND	ND	ND	ND	ND	ND
Perchlorate MCI : Maximum Contaminant	ug/l	6	P	ND 	ND	ND	(P): Primar	ND MGI (	ND S): Secondar	ND NO	ND Notification	ND	ND): Not De	ND	ND

Page 4 of 19

					Page 4 01 19		
Constituents					Chan	dler #3	
	Units	MCL	Type	Zoi 04/28/11	ne 1 09/22/11	Zor 04/28/11	e 2 09/22/11
General Minerals		4	I	04/28/11	09/22/11	04/28/11	09/22/11
Total Dissolved Solid (TDS)	mg/l	1000	S	620	640	1200	1100
Cation Sum	meq/l			11	11	20	19
Anion Sum	meq/l	0.00	-	11	11	19	19
Iron, Total, ICAP	mg/l	0.30	S	0.19	0.21	ND	0.076
Manganese, Total, ICAP/MS Turbidity	ug/l NTU	50	S	1.3	9.4	9.3 4.4	14 <b>6.4</b>
Alkalinity	mg/l	3		360	350	470	430
Boron	mg/l	1	N	0.22	0.23	0.46	0.47
Bicarbonate as HCO3,calculated	mg/l			440	430	570	520
Calcium, Total, ICAP	mg/l			77	77	180	170
Carbonate as CO3, Calculated	mg/l			ND	ND	ND	ND
Hardness (Total, as CaCO3)	mg/l	500		290	290	660	620
Chloride Fluoride	mg/l mg/l	500	S P	120 0.26	130 0.26	210 0.19	220 0.19
Hydroxide as OH, Calculated	mg/l		1	ND	ND	ND	ND
Langelier Index - 25 degree	None			0.86	0.84	1.2	1.1
Magnesium, Total, ICAP	None			23	23	49	48
Mercury	ug/l	2	P	ND	ND	ND	ND
Nitrate-N by IC	mg/l	10	P	ND	ND	18	19
Nitrite, Nitrogen by IC	mg/l	1	P	ND	ND	ND	ND
Potassium, Total, ICAP	mg/l			3.7	3.6	3.8	3.6
Sodium, Total, ICAP Sulfate	mg/l	500	S	130 16	130 18	150 120	140 120
Surfactants	mg/l mg/l	0.5	S	ND	ND	ND	ND
Total Nitrate, Nitrite-N, CALC	mg/l	10	P	ND	ND ND	18	19
Total Organic Carbon	mg/l			1.2	1.3	0.86	0.93
Carbon Dioxide	mg/l			12	12	23	22
General Physical Properties				T			
Apparent Color	ACU	15	S	5	15	ND	3
Lab pH	Units		-	7.8	7.8	7.6	7.6
Odor pH of CaCO3 saturation(25C)	TON Units	3	S	6.9	6.9	6.4	6.5
pH of CaCO3 saturation(23C)	Units			6.5	6.5	6	6
Specific Conductance	umho/cn	1600	S	1100	1100	1800	1800
Metals							
Aluminum, Total, ICAP/MS	ug/l	1000	P	ND	ND	ND	78
Antimony, Total, ICAP/MS	ug/l	6	P	ND	ND	ND	ND
Arsenic, Total, ICAP/MS	ug/l	10	P	3.5	2.7	3.1	3.4
Barium, Total, ICAP/MS	ug/l	1000	P	37	46	130	130
Beryllium, Total, ICAP/MS Cadmium, Total, ICAP/MS	ug/l	5	P P	ND ND	ND ND	ND ND	ND ND
Copper, Total, ICAP/MS	ug/l ug/l	1300	P	ND ND	ND ND	ND ND	ND ND
Chromium, Total, ICAP/MS	ug/l	50	P	1.7	1.8	5.7	6.5
Hexavalent Chromium	ug/l			ND	ND	4	3.2
Lead, Total, ICAP/MS	ug/l	15	P	ND	ND	ND	ND
Nickel, Total, ICAP/MS	ug/l	100	P	ND	ND	40	73
Selenium, Total, ICAP/MS	ug/l	50	P	ND	ND	6.7	8.4
Silver, Total, ICAP/MS	ug/l	100	S	ND ND	ND ND	ND ND	ND
Thallium, Total, ICAP/MS	ug/l	5000	P	ND ND	ND ND	ND ND	ND ND
Zinc, Total, ICAP/MS  Volatile Organic Compounds	ug/l	3000	3	ND	ND	ND	ND
Trichloroethylene (TCE)	ug/l	5	P	ND	ND	ND	ND
Tetrachloroethylene (PCE)	ug/l	5	P	ND	ND	ND	ND
1,1-Dichloroethylene	ug/l	6	P	ND	ND	ND	ND
cis-1,2-Dichloroethylene	ug/l	6	P	ND ND	ND ND	ND	ND
trans-1,2-Dichloroethylene Chloroform (Trichloromethane)	ug/l ug/l	10	P	ND ND	ND ND	ND ND	ND ND
Carbon Tetrachloride	ug/l ug/l	0.5	P	ND ND	ND ND	ND ND	ND ND
1,1-Dichloroethane	ug/l	5	P	ND	ND	ND ND	ND
1,2-Dichloroethane	ug/l	0.5	P	ND	ND	ND	ND
Fluorotrichloromethane-Freon11	ug/l	150	P	ND	ND	ND	ND
Freon 113	ug/l	1200	P	ND ND	ND ND	ND ND	ND ND
Isopropylbenzene Dichlorodifluoromethane	ug/l ug/l	770 1000	N N	ND ND	ND ND	ND ND	ND ND
m,p-Xylenes	ug/l ug/l	1750	P	ND ND	ND ND	ND ND	ND ND
Methylene Chloride	ug/l	5	P	ND ND	ND	ND ND	ND ND
Toluene	ug/l	150	P	ND	ND	ND	ND
Ethyl benzene	ug/l	300	P	ND	ND	ND	ND
Benzene	ug/l	1	P	ND ND	ND	ND	ND
MTBE Perchlorate	ug/l ug/l	13	P P	ND ND	ND ND	ND 3.9	ND 4.5
						arv MCL (N): Notification Level (N	

Page 5 of 19

		1				Page 3 01	.,				
Constituents							Gard	ena #1			
Constitutions	Units	MCL	Type		ne 1	Zoi			ne 3	Zor	
General Minerals	Œ	Z	Ĩ	04/14/11	08/29/11	04/14/11	08/29/11	04/14/11	08/29/11	04/14/11	08/29/11
Total Dissolved Solid (TDS)	mg/l	1000	S	350	330	330	330	340	330	3400	3300
Cation Sum	meq/l	1000		5.8	5.8	5.6	5.8	5.5	5.7	38	40
Anion Sum	meq/l			6.2	6	5.6	5.6	5.5	5.4	44	41
Iron, Total, ICAP	mg/l	0.30	S	0.26	0.21	ND	0.022	0.033	ND	ND	ND
Manganese, Total, ICAP/MS	ug/l	50	S	69	58	59	51	40	39	ND	ND
Turbidity	NTU	5	S	8.2	1.1	1.7	25	2.2	8.3	7.6	9.9
Alkalinity	mg/l			280	280	180	180	170	170	190	190
Boron	mg/l	1	N	0.3	0.35	0.086	0.13	0.078	0.12	0.094	0.14
Bicarbonate as HCO3,calculated	mg/l			350	340	220	220	210	210	230	230
Calcium, Total, ICAP	mg/l			19	17	54	56	55	56	440	450
Carbonate as CO3, Calculated	mg/l			3.1	2.7	ND	ND	2.8	ND	ND	ND
Hardness (Total, as CaCO3)	mg/l			79	74	190	190	180	190	1600	1700
Chloride	mg/l	500	S	18	17	29	34	23	23	1300	1200
Fluoride	mg/l	2	P	0.19	0.19	0.39	0.4	0.36	0.37	0.14	0.14
Hydroxide as OH, Calculated	mg/l			ND	ND	ND	ND	ND	ND	ND	ND
Langelier Index - 25 degree	None			0.51	0.42	0.76	0.57	0.92	0.6	0.93	-1.9
Magnesium, Total, ICAP	None		-	7.8	7.4	13	13	11	11	130	130
Mercury	ug/l	2	P	ND	ND	ND	ND	ND	ND	ND	ND 10
Nitrate-N by IC	mg/l	10	P	ND ND	ND ND	ND ND	ND ND	ND ND	ND ND	23	19 ND
Nitrite, Nitrogen by IC Potassium, Total, ICAP	mg/l	1	P	ND 0.5	ND 0.8	ND 3.5	ND 3.6	ND 3.1	ND	ND 7.6	7.6
, , , , , , , , , , , , , , , , , , , ,	mg/l			9.5 92	9.8 95	3.5	3.6 42	3.1 41	3.3 44		140
Sodium, Total, ICAP Sulfate	mg/l	500	S	92 ND	95 ND	40 52	42	66	67	140 44	41
Surfactants	mg/l mg/l	0.5	S	ND ND	ND ND	ND	ND	ND	ND	ND	ND
Total Nitrate, Nitrite-N, CALC	mg/l	10	P	ND ND	ND ND	ND ND	ND ND	ND ND	ND ND	23	19
Total Organic Carbon	mg/l mg/l	10	г	2.5	2.7	ND ND	0.36	ND ND	0.43	ND	0.33
Carbon Dioxide	mg/l			4.1	4.4	2.7	4.4	ND	3.5	16	13
General Physical Properties	IIIg/I		l	4.1	4.4	2.7	7.7	ND	3.3	10	13
Apparent Color	ACU	15	S	30	30	ND	6	3	3	5	5
Lab pH	Units	10		8.1	8.1	8.1	7.9	8.3	8	7.4	7.5
Odor	TON	3	S	3	ND	1	2	1	1	ND	1
pH of CaCO3 saturation(25C)	Units			7.6	7.7	7.4	7.4	7.4	7.4	6.4	9.4
pH of CaCO3 saturation(60C)	Units			7.2	7.2	6.9	6.9	6.9	6.9	6	8.9
Specific Conductance	umho/cn	1600	S	570	580	540	540	510	530	4200	4200
Metals											
Aluminum, Total, ICAP/MS	ug/l	1000	P	ND	ND	ND	ND	ND	ND	ND	ND
Antimony, Total, ICAP/MS	ug/l	6	P	ND	ND	ND	ND	ND	ND	ND	ND
Arsenic, Total, ICAP/MS	ug/l	10	P	200	130	ND	ND	ND	ND	6.4	3.7
Barium, Total, ICAP/MS	ug/l	1000	P	19	17	60	62	29	29	560	540
Beryllium, Total, ICAP/MS	ug/l	4	P	ND	ND	ND	ND	ND	ND	ND	ND
Cadmium, Total, ICAP/MS	ug/l	5	P	ND	ND	ND	ND	ND	ND	ND	ND
Copper, Total, ICAP/MS	ug/l	1300	P	ND	ND	ND	ND	ND	ND	ND	ND
Chromium, Total, ICAP/MS	ug/l	50	P	ND	ND	ND	ND	ND	ND	10	11
Hexavalent Chromium	ug/l			ND	ND	ND	ND	ND	ND	6.3	6.9
Lead, Total, ICAP/MS	ug/l	15	P	ND	ND	ND	ND	ND	ND	ND	ND
Nickel, Total, ICAP/MS	ug/l	100	P	ND	ND	ND	ND	ND	ND	ND	ND
Selenium, Total, ICAP/MS	ug/l	50	P	ND	ND	ND	ND	ND	ND	6.9	7.1
Silver, Total, ICAP/MS	ug/l	100	S	ND	ND	ND	ND	ND	ND	ND	ND
Thallium, Total, ICAP/MS	ug/l	2	P	ND	ND	ND	ND	ND	ND	ND	ND
Zinc, Total, ICAP/MS	ug/l	5000	S	ND	ND	ND	ND	ND	ND	ND	50
Volatile Organic Compounds		-	T.	NTS.	ND	NTS.	NTS.	ND.	ND.	ND.	110
Trichloroethylene (TCE)	ug/l	5	P	ND ND	ND ND	ND ND	ND ND	ND ND	ND ND	ND ND	ND ND
Tetrachloroethylene (PCE) 1,1-Dichloroethylene	ug/l ug/l	5	P P	ND ND	ND ND	ND ND	ND ND	ND ND	ND ND	ND ND	ND ND
cis-1,2-Dichloroethylene	ug/l ug/l	6	P	ND ND	ND ND	ND ND	ND ND	ND ND	ND ND	ND ND	ND ND
trans-1,2-Dichloroethylene	ug/l	10	P	ND ND	ND ND	ND ND	ND ND	ND ND	ND	ND ND	ND
Chloroform (Trichloromethane)	ug/l			ND	ND	ND	ND	ND	ND	ND	ND
Carbon Tetrachloride	ug/l	0.5	P	ND	ND	ND	ND	ND	ND	ND	ND
1,1-Dichloroethane	ug/l	5	P	ND	ND	ND	ND	ND	ND	ND	ND
1,2-Dichloroethane	ug/l	0.5	P	ND	ND	ND	ND	ND	ND	ND	ND
Fluorotrichloromethane-Freon11	ug/l	150	P	ND	ND	ND	ND	ND	ND	ND	ND
Freon 113	ug/l	1200		ND	ND	ND	ND	ND	ND	ND	ND
Isopropylbenzene	ug/l	770	N	ND	ND	ND	ND	ND	ND	ND	ND
Dichlorodifluoromethane	ug/l	1000	N	ND	ND	ND	ND	ND	ND	ND	ND
m,p-Xylenes	ug/l	1750	P	ND	ND	ND	ND	ND	ND	ND	ND
Methylene Chloride	ug/l	5	P	ND	ND	ND	ND	ND	ND	ND	ND
Toluene Eshyl hangana	ug/l	150	P	ND ND	ND	ND ND	ND ND	ND	ND ND	ND ND	ND
Ethyl benzene Benzene	ug/l ug/l	300	P P	ND ND	ND ND	ND ND	ND ND	ND ND	ND ND	ND ND	ND ND
MTBE	ug/l ug/l	13	P	ND ND	ND ND	ND ND	ND ND	ND ND	ND ND	ND ND	ND ND
Perchlorate	ug/l ug/l	6	P	ND	ND	ND	ND	ND	ND	10	11
MCI · Maximum Contaminan						(P): Primary MC				VD): Not Detected	

Page 6 of 19

							ige 0 01 19						
								Gard	ena #2				
Constituents	so.	د ا	a	70	ne 1	70	ne 2		ne 3	70	ne 4	701	ne 5
	Units	MCL	Type	04/05/11	08/28/11	04/05/11	08/28/11	04/05/11	08/28/11	04/05/11	08/28/11	04/05/11	08/28/11
General Minerals													
Total Dissolved Solid (TDS)	mg/l	1000	S	320	350	290	330	280	320	220	230	280	280
Cation Sum	meq/l			5.9	6	5.2	5.5	5.1	5.2	4.1	4.1	5.1	5.2
Anion Sum Iron, Total, ICAP	meq/l mg/l	0.30	S	6.1 0.025	6 0.026	5.8 0.04	5.3 0.038	5 0.054	5.1 0.049	4.1 0.038	0.043	5.2 0.045	5.1 0.04
Manganese, Total, ICAP/MS	ug/l	50	S	24	24	33	34	50	45	45	46	61	60
Turbidity	NTU	5	S	0.43	0.38	0.091	0.099	0.17	0.095	0.26	1.2	0.3	7.7
Alkalinity	mg/l			290	280	270	180	170	180	170	170	190	190
Boron	mg/l	1	N	0.3	0.32	0.15	0.16	0.12	0.13	0.083	0.097	0.11	0.12
Bicarbonate as HCO3,calculated	mg/l			350	340	330	220	210	220	210	210	240	230
Calcium, Total, ICAP Carbonate as CO3, Calculated	mg/l			16 4.5	16 3.7	37 4.3	37 ND	46 ND	47 ND	30 ND	30 ND	47 ND	48 ND
Hardness (Total, as CaCO3)	mg/l mg/l			66	66	140	140	160	170	110	110	160	160
Chloride	mg/l	500	S	13	13	13	21	23	23	21	21	39	39
Fluoride	mg/l	2	P	0.24	0.24	0.24	0.27	0.38	0.39	0.27	0.28	0.29	0.3
Hydroxide as OH, Calculated	mg/l			ND	ND	ND	ND	ND	ND	ND	ND	ND	ND
Langelier Index - 25 degree	None			0.6	0.52	0.94	0.49	0.56	0.59	0.43	0.45	0.67	0.7
Magnesium, Total, ICAP	None		-	6.3	6.3	12	12	12	12	9	9.1	11	11
Mercury Nitrata N by IC	ug/l	2	P P	ND ND	ND ND	ND ND	ND ND	ND ND	ND ND	ND ND	ND ND	ND ND	ND ND
Nitrate-N by IC Nitrite, Nitrogen by IC	mg/l mg/l	10	P	ND ND	ND ND	ND ND	ND ND	ND ND	ND ND	ND ND	ND ND	ND ND	ND ND
Potassium, Total, ICAP	mg/l	1	1	5.5	5.5	5.7	5.8	3.6	3.7	3.1	3.2	2.9	3
Sodium, Total, ICAP	mg/l			100	100	53	58	41	41	40	40	42	43
Sulfate	mg/l	500	S	ND	ND	ND	54	44	43	ND	ND	8	7
Surfactants	mg/l	0.5	S	ND	ND	ND	ND	ND	ND	ND	ND	ND	ND
Total Nitrate, Nitrite-N, CALC	mg/l	10	P	ND	ND	ND	ND	ND	ND	ND	ND	ND	ND
Total Organic Carbon	mg/l			3.2	3.4	0.5	0.6	0.43	0.42	0.54	0.65	ND	0.41
Carbon Dioxide	mg/l			2.8	3.3	2.7	3.3	3.2	3.4	3	2.7	3.3	3.1
General Physical Properties  Apparent Color	ACU	15	S	35	25	5	3	3	ND	5	ND	3	ND
Lab pH	Units	13		8.3	8.2	8.3	8	8	8	8.1	8.1	8.1	8.1
Odor	TON	3	S	3	1	1	2	3	2	1	1	3	2
pH of CaCO3 saturation(25C)	Units			7.7	7.7	7.4	7.5	7.5	7.4	7.6	7.6	7.4	7.4
pH of CaCO3 saturation(60C)	Units			7.3	7.3	6.9	7.1	7	7	7.2	7.2	7	6.9
Specific Conductance	umho/cn	1600	S	580	570	580	540	510	490	390	390	500	500
Metals Aluminum, Total, ICAP/MS	ug/l	1000	P	ND	ND	ND	ND	ND	ND	ND	ND	ND	ND
Antimony, Total, ICAP/MS	ug/l	6	P	ND ND	ND ND	ND ND	ND	ND	ND	ND ND	ND ND	ND ND	ND ND
Arsenic, Total, ICAP/MS	ug/l	10	P	ND	ND	ND	ND	ND	ND	ND	ND	ND	ND
Barium, Total, ICAP/MS	ug/l	1000	P	20	20	19	19	23	21	47	45	82	85
Beryllium, Total, ICAP/MS	ug/l	4	P	ND	ND	ND	ND	ND	ND	ND	ND	ND	ND
Cadmium, Total, ICAP/MS	ug/l	5	P	ND	ND	ND	ND	ND	ND	ND	ND	ND	ND
Copper, Total, ICAP/MS	ug/l	1300	P	ND	ND	ND	ND	ND	ND	ND	ND	ND	ND
Chromium, Total, ICAP/MS	ug/l	50	P	ND	ND	ND	1.6	ND	1	ND	ND	ND	ND
Hexavalent Chromium Lead, Total, ICAP/MS	ug/l ug/l	15	P	ND ND	ND ND	ND ND	ND ND	ND ND	ND ND	ND ND	ND ND	ND ND	ND ND
Nickel, Total, ICAP/MS	ug/l	100	P	ND	ND	ND	ND	ND	ND	ND	ND	ND	ND
Selenium, Total, ICAP/MS	ug/l	50	P	ND	ND	ND	ND	ND	ND	ND	ND	ND	15
Silver, Total, ICAP/MS	ug/l	100	S	ND	ND	ND	ND	ND	ND	ND	ND	ND	ND
Thallium, Total, ICAP/MS	ug/l	2	P	ND	ND	ND	ND	ND	ND	ND	ND	ND	ND
Zinc, Total, ICAP/MS	ug/l	5000	S	ND	ND	ND	ND	ND	ND	ND	ND	ND	ND
Volatile Organic Compounds Trichloroethylene (TCE)	ug/l	5	P	ND	ND	ND	ND	ND	ND	ND	ND	ND	ND
Tetrachloroethylene (PCE)	ug/l ug/l	5	P	ND ND	ND ND	ND ND	ND ND	ND ND	ND ND	ND ND	ND ND	ND ND	ND ND
1,1-Dichloroethylene	ug/l	6	P	ND	ND	ND	ND	ND	ND	ND	ND	ND	ND
cis-1,2-Dichloroethylene	ug/l	6	P	ND	ND	ND	ND	ND	ND	ND	ND	ND	ND
trans-1,2-Dichloroethylene	ug/l	10	P	ND	ND	ND	ND	ND	ND	ND	ND	ND	ND
Chloroform (Trichloromethane) Carbon Tetrachloride	ug/l	0.5	P	ND ND	ND ND	ND ND	ND ND	ND ND	ND ND	ND ND	ND ND	ND ND	ND ND
1,1-Dichloroethane	ug/l ug/l	5	P	ND ND	ND ND	ND ND	ND ND	ND ND	ND ND	ND ND	ND ND	ND ND	ND ND
1,2-Dichloroethane	ug/l	0.5	P	ND	ND	ND	ND	ND	ND	ND	ND	ND	ND
Fluorotrichloromethane-Freon11	ug/l	150	P	ND	ND	ND	ND	ND	ND	ND	ND	ND	ND
Freon 113	ug/l	1200	P	ND	ND	ND	ND	ND	ND	ND	ND	ND	ND
Isopropylbenzene Dishlorodifluoromethene	ug/l	770 1000	N	ND ND	ND ND	ND ND	ND ND	ND ND	ND ND	ND ND	ND ND	ND ND	ND ND
Dichlorodifluoromethane m,p-Xylenes	ug/l ug/l	1750	N P	ND ND	ND ND	ND ND	ND ND	ND ND	ND ND	ND ND	ND ND	ND ND	ND ND
Methylene Chloride	ug/l	5	P	ND	ND	ND	ND	ND	ND	ND	ND	ND	ND
Toluene	ug/l	150	P	ND	ND	ND	ND	ND	ND	ND	ND	ND	ND
Ethyl benzene	ug/l	300	P	ND	ND	ND	ND	ND	ND	ND	ND	ND	ND
Benzene	ug/l	1	P	ND	ND	ND	ND	ND	ND	ND	ND	ND	ND
MTBE Perchlorate	ug/l ug/l	13	P P	ND ND	ND ND	ND ND	ND ND	ND ND	ND ND	ND ND	ND ND	ND ND	ND ND
MCI · Maximum Contaminan									rv MCI (N):				מא

Page 7 of 19

Constituents								H	lawth	orne #	<sup>1</sup> 1				
Constituents	Units	MCL	Type	Zor		Zor			ne 3		ne 4		ne 5		ne 6
General Minerals	5	M	Ty	05/11/11	09/25/11	05/11/11	09/25/11	05/11/11	09/25/11	05/11/11	09/25/11	05/11/11	09/25/11	05/11/11	09/25/11
Total Dissolved Solid (TDS)	mg/l	1000	S	890	890	810	840	620	640	440	460	880	1000	1500	1600
Cation Sum	meq/l	1000	D	15	14	14	14	12	11	8.2	8.4	15	14	27	26
Anion Sum	meq/l			16	15	14	14	12	11	8.2	8.3	16	15	28	26
Iron, Total, ICAP	mg/l	0.30	S	0.14	0.14	0.14	0.14	0.2	0.19	0.022	0.026	0.029	0.022	0.045	0.061
Manganese, Total, ICAP/MS	ug/l	50	S	13	14	52	58	67	66	37	36	180	150	470	510
Turbidity	NTU	5	S	0.18	1.2	0.21	0.93	1.6	0.81	0.96	0.65	0.57	0.36	2.9	3.4
Alkalinity	mg/l			720	700	660	650	520	510	340	340	210	200	330	310
Boron	mg/l	1	N	1.3	1.3	1	0.99	0.69	0.68	0.39	0.37	0.16	0.13	0.32	0.3
Bicarbonate as HCO3,calculated	mg/l			870	840	790	790	630	620	410	410	260	250	400	380
Calcium, Total, ICAP Carbonate as CO3, Calculated	mg/l			15 10	7.4	12 15	12 8.8	38 8.7	37 7.2	38 5.7	38 4.5	130 4.2	120 2.9	220 3	210
Hardness (Total, as CaCO3)	mg/l mg/l			92	87	67	66	200	190	170	170	510	470	830	790
Chloride	mg/l	500	S	46	46	40	39	44	43	51	54	350	330	490	480
Fluoride	mg/l	2	P	0.096	0.12	0.22	0.25	0.2	0.23	0.36	0.37	0.27	0.32	0.22	0.23
Hydroxide as OH, Calculated	mg/l			ND	ND	ND	ND	ND	ND	ND	ND	ND	ND	ND	ND
Langelier Index - 25 degree	None			0.93	0.77	1	0.77	1.3	1.2	1.1	0.97	1.5	1.3	1.6	1.5
Magnesium, Total, ICAP	None			13	12	8.8	8.6	25	24	18	18	46	42	67	63
Mercury	ug/l	2	P	ND	ND	ND	ND	ND	ND	ND	ND	ND	ND	ND	ND
Nitrate-N by IC	mg/l	10	P	ND	ND	ND	ND	ND	ND	ND	ND	ND	ND	ND	ND
Nitrite, Nitrogen by IC	mg/l	1	P	ND 21	ND 10	ND	ND 12	ND	ND 14	ND	ND	ND	ND	ND 7	ND
Potassium, Total, ICAP Sodium, Total, ICAP	mg/l mg/l			21 300	19 280	14 290	13 280	15 170	14 170	9.8 110	9.9 110	7.7	6.9 97	7 240	6.5 230
Sulfate	mg/l mg/l	500	S	ND	ND	ND	ND	ND	ND	ND	ND	75	65	350	310
Surfactants	mg/l	0.5	S	ND	ND	ND	ND	ND	ND	ND	ND	ND	ND	0.073	0.067
Total Nitrate, Nitrite-N, CALC	mg/l	10	P	ND	ND	ND	ND	ND	ND	ND	ND	ND	ND	ND	ND
Total Organic Carbon	mg/l			14	14	14	15	6.3	6.8	2.6	2.9	0.97	1.1	1.6	1.8
Carbon Dioxide	mg/l			8	10	4.5	7.6	4.8	5.6	3.1	4	ND	2.3	5.7	5.2
General Physical Properties															
Apparent Color	ACU	15	S	150	150	200	200	50	50	20	25	5	ND	3	ND
Lab pH	Units			8.3	8.1	8.5	8.2	8.3	8.2	8.3	8.2	8.4	8.2	8.1	8.1
Odor	TON	3	S	2	3	1	3	2	2	1	2	1	3	17	2
pH of CaCO3 saturation(25C) pH of CaCO3 saturation(60C)	Units Units			7.3 6.9	7.4 6.9	7.4	7.5	7.1 6.6	7.1 6.6	7.3 6.8	7.2 6.8	6.9	6.5	6.5	6.5
Specific Conductance	umho/cm	1600	S	1400	1400	1300	1300	1000	1000	760	770	1500	1400	2600	2500
Metals	ummo/em	1000	Б	1400	1400	1500	1500	1000	1000	700	770	1300	1400	2000	2500
Aluminum, Total, ICAP/MS	ug/l	1000	P	ND	ND	ND	ND	ND	ND	ND	ND	ND	ND	ND	ND
Antimony, Total, ICAP/MS	ug/l	6	P	ND	ND	ND	ND	ND	ND	ND	ND	ND	ND	ND	ND
Arsenic, Total, ICAP/MS	ug/l	10	P	ND	ND	ND	ND	ND	ND	ND	ND	1.9	ND	3.1	3.5
Barium, Total, ICAP/MS	ug/l	1000	P	33	31	26	26	38	37	35	35	140	120	44	48
Beryllium, Total, ICAP/MS	ug/l	4	P	ND	ND	ND	ND	ND	ND	ND	ND	ND	ND	ND	ND
Cadmium, Total, ICAP/MS	ug/l	5	P	ND	ND	ND	ND	ND	ND	ND	ND	ND	ND	ND	ND
Copper, Total, ICAP/MS	ug/l	1300	P P	ND	ND	ND 1.3	ND	ND	ND	ND	ND	ND 2.0	ND	ND 2.4	ND 2.5
Chromium, Total, ICAP/MS Hexavalent Chromium	ug/l ug/l	30	P	ND ND	ND ND	ND	1.7 ND	1.5 ND	ND ND	1.6 ND	ND ND	2.9 ND	3.2 ND	2.4 ND	2.5 ND
Lead, Total, ICAP/MS	ug/l	15	P	ND	ND	ND	ND	ND	ND	ND	ND	ND	ND	ND	ND
Nickel, Total, ICAP/MS	ug/l	100	P	ND	ND	ND	ND	ND	ND	ND	ND	ND	ND	ND	ND
Selenium, Total, ICAP/MS	ug/l	50	P	ND	ND	ND	ND	ND	ND	ND	ND	ND	ND	ND	ND
Silver, Total, ICAP/MS	ug/l	100	S	ND	ND	ND	ND	ND	ND	ND	ND	ND	ND	ND	ND
Thallium, Total, ICAP/MS	ug/l	2	P	ND	ND	ND	ND	ND	ND	ND	ND	ND	ND	ND	ND
Zinc, Total, ICAP/MS	ug/l	5000	S	ND	ND	ND	ND	ND	ND	ND	ND	ND	ND	ND	ND
Volatile Organic Compounds Trichloroethylene (TCE)	ne/L	5	P	ND	ND	ND	ND	ND	ND	ND	ND	0.51	ND	24	18
Tetrachloroethylene (PCE)	ug/l ug/l	5	P	ND ND	ND ND	ND ND	ND ND	ND ND	ND ND	ND ND	ND ND	0.51 ND	ND ND	ND	ND
1,1-Dichloroethylene	ug/l	6	P	ND	ND	ND	ND	ND	ND	ND	ND	ND	ND	0.8	0.61
cis-1,2-Dichloroethylene	ug/l	6	P	ND	ND	ND	ND	ND	ND	ND	ND	ND	ND	0.71	0.67
trans-1,2-Dichloroethylene	ug/l	10	P	ND	ND	ND	ND	ND	ND	ND	ND	ND	ND	ND	ND
Chloroform (Trichloromethane)	ug/l	C -	_	ND	ND	ND	ND	ND	ND	ND	ND	ND	ND	5.1	3.9
Carbon Tetrachloride 1,1-Dichloroethane	ug/l ug/l	0.5	P P	ND ND	ND ND	ND ND	ND ND	ND ND	ND ND	ND ND	ND ND	ND ND	ND ND	ND ND	ND ND
1,2-Dichloroethane	ug/l ug/l	0.5	P	ND ND	ND ND	ND ND	ND ND	ND ND	ND ND	ND ND	ND ND	ND ND	ND ND	ND ND	ND ND
Fluorotrichloromethane-Freon11	ug/l	150	P	ND	ND	ND	ND	ND	ND	ND	ND	ND	ND	1.4	1.1
Freon 113	ug/l	1200	P	ND	ND	ND	ND	ND	ND	ND	ND	ND	ND	1	0.71
Isopropylbenzene	ug/l	770	N	ND	ND	ND	ND	ND	ND	ND	ND	ND	ND	ND	ND
Dichlorodifluoromethane	ug/l	1000	N	ND	ND	ND	ND	ND	ND	ND	ND	ND	ND	1.2	ND
m,p-Xylenes Methylene Chloride	ug/l	1750	P	ND ND	ND ND	ND ND	ND ND	ND ND	ND ND	ND ND	ND ND	ND ND	ND ND	ND ND	ND ND
Methylene Chloride Toluene	ug/l ug/l	5 150	P P	ND ND	ND ND	ND ND	ND ND	ND ND	ND ND	ND ND	ND ND	ND ND	ND ND	ND ND	ND ND
Ethyl benzene	ug/l	300	P	ND ND	ND ND	ND ND	ND ND	ND ND	ND ND	ND ND	ND	ND ND	ND ND	1.2	ND ND
Benzene	ug/l	1	P	ND	ND	ND	ND	ND	ND	ND	ND	ND	ND	ND	ND
MTBE	ug/l	13	P	ND	ND	ND	ND	ND	ND	ND	ND	ND	ND	2	1.9
Perchlorate	ug/l	6	P	ND	ND	ND	ND	ND	ND	ND	ND	ND	ND	ND	ND

Page 8 of 19

Teach Process   Content							Page 8 01		7 114			
Teach   Teac	Constituents		,									
Teach Process   Content		Units	MCL	Туре								
Cardon Sums	General Minerals	_		_								
Aman Same	` '		1000	S								
Managers Ford (ASS)		_										
Turketon	Iron, Total, ICAP	_	0.30	S								
Abstratory	Manganese, Total, ICAP/MS	ug/l	50	S	20	32	380	380	220	220	4.3	4.7
Note	Turbidity	NTU	5	S	2.8	5.7	2.4	3.4	2.1	2.5	0.21	0.93
	Alkalinity											
Colcins   Colc			1	N								
Caleman												
Hashener (Froz.) as CGO3)	, ,											
Collection		_										
	Chloride	_	500	S								
	Fluoride	mg/l	2	P	0.29	0.3	0.46	0.45	0.39	0.39	0.23	0.22
Magnetime   Tool   ACP   Nose	Hydroxide as OH, Calculated	mg/l			ND	ND	ND	ND	ND	ND	ND	ND
Memory	Langelier Index - 25 degree											
Nintes-N pic N pic	, ,			-								
Note: Notice   Noti	•	_										
Procession Field KAP	•	_	_	_								
Soliman Tools, ICAP   mg    sol	, , ,	_	1	r								
Solfine	Sodium, Total, ICAP				1							
Surfacemen   mg1   0.5   S   0.066   0.074   ND   ND   ND   ND   ND   ND   ND   N	Sulfate	_	500	S								
Tread Organic Carbon	Surfactants		_			0.074						ND
Carbon Disolate   Properties	Total Nitrate, Nitrite-N, CALC	mg/l	10	P	ND	ND	ND	ND	ND	ND	9	10
	Total Organic Carbon	mg/l										
Approx.   ACU   15   S   200   250   15   15   15   10   ND   ND   ND   Approx.   AcU   Lab pH   Units   79   8   8.2   7.8   7.9   7.7   7.7   7.7   8.2	Carbon Dioxide	mg/l			28	22	4.3	11	5.8	10	13	3.3
Lab pit				_								
Door	**		15	S								
Performance   Color			2	c								
Plant GLOGO Sautranion (OCC)			3	S								-
Metals	pH of CaCO3 saturation(60C)											
Alaminamy, Total, ICAPMS	Specific Conductance	umho/cm	1600	S	5000	5700	2000	2100	1300	1400	2000	2000
Antimony, Total, ICAPMS   ugl   6   P   ND   ND   ND   ND   ND   ND   ND	Metals										•	
Assenic, Total, ICAPMS	Aluminum, Total, ICAP/MS	ug/l	1000	P	ND	ND	ND	ND	ND	ND	ND	ND
Barium, Total, ICAPMS   ug1   100   P   320   420   49   51   120   120   240   240   240	Antimony, Total, ICAP/MS	ug/l	6	P			ND		ND	ND	ND	
Beryllium, Total, ICAPMS		_	_	_								
Cadmium_Total_ICAPMS												
Copper, Total, ICAPMS	•											
Chromium, Total, ICAPMS		_	_									
Hexavalent Chromitum	- * *		_									
Lead, Total, ICAP/MS	Hexavalent Chromium	_										
Nickel, Total, ICAPMS	Lead, Total, ICAP/MS		15	P								
Silver, Total, ICAPMS	Nickel, Total, ICAP/MS	ug/l	100	P			ND	ND	ND	ND	ND	
Thallium, Total, ICAP/MS	Selenium, Total, ICAP/MS	_	_									
Zinc, Total, ICAP/MS	Silver, Total, ICAP/MS		_									
Volatile Organic Compounds	, ,	_	_									
Trichloroethylene (TCE)		ug/l	5000	S	ND	ND	ND	ND	ND	ND	ND	ND
Tetrachlorocthylene (PCE)		no/l	5	Р	0.91	0.9	ND	ND	ND	ND	0.96	0.82
1,1-Dichloroethylene	Tetrachloroethylene (PCE)	_	_	_								
Trans-1,2-Dichloroethylene	1,1-Dichloroethylene	_										
Chloroform (Trichloromethane)   ug/l         ND   ND   ND   ND   ND   ND	cis-1,2-Dichloroethylene	_	_									
Carbon Tetrachloride         ug/l         0.5         P         ND         ND<	trans-1,2-Dichloroethylene	_	10	P								
1,1-Dichloroethane		_	0.5	D								
1,2-Dichloroethane		_										
Fluorotrichloromethane-Freon  1		_	_									
Sopropylbenzene   Ug/1   770   N   ND   ND   ND   ND   ND   ND   ND	Fluorotrichloromethane-Freon11	_	_									
Dichlorodifluoromethane	Freon 113	ug/l	1200	P								
m.pXylenes         ug/l         1750         P         ND	Isopropylbenzene	_	_									
Methylene Chloride         ug/l         5         P         ND		_	_									
Toluene         ug/l         150         P         ND		_										
Ethyl benzene         ug/l         300         P         ND	•	_	_									
Benzene   ug/l   1   P   ND   ND   ND   ND   ND   ND   ND	Ethyl benzene	_	_									
Perchlorate         ug/l         6         P         ND         2.6	Benzene	_										
	MTBE	_										
MCL: Maximum Contaminant Level, hold value indicates concentration exceeds MCL (P): Primary MCL (S): Secondary MCL (N): Notification Level, (ND): Not Detected	Perchlorate											2.6

Page 9 of 19

						10	ige 9 01 19						
Constituents								Lom	ita #1				
	Units	MCL	Type	Zo 04/07/11	08/30/11	Zo 04/07/11	ne 2 08/30/11	Zo 04/07/11	ne 3 08/30/11	04/07/11	ne 4 08/30/11	Zor 04/07/11	ne 5 08/30/11
General Minerals	, a	1000		1000	2500	1200	1200	000	1000	710	020	1500	1000
Total Dissolved Solid (TDS) Cation Sum	mg/l meq/l	1000	S	1900 29	<b>2500</b> 30	1200 19	1200 19	900 16	1000 17	710 16	920 15	1500 26	1900 26
Anion Sum	meq/l			30	30	18	19	15	17	12	14	25	26
Iron, Total, ICAP	mg/l	0.30	S	0.17	0.19	ND	ND	ND	0.022	0.03	0.032	0.14	0.14
Manganese, Total, ICAP/MS	ug/l	50	S	500	520	220	240	140	180	160	160	350	370
Turbidity	NTU	5	S	0.88	0.91	3.5	1.6	1.1	0.64	1.6	0.62	0.7	0.64
Alkalinity	mg/l			280	280	270	260	320	320	260	260	280	280
Boron	mg/l	1	N	0.71	0.65	0.44	0.43	0.39	0.39	0.43	0.42	0.53	0.51
Bicarbonate as HCO3,calculated	mg/l			340	340	320	320	390	390	310	310	340	340
Calcium, Total, ICAP	mg/l			250	260	150	150	110	120	110	110	210	220
Carbonate as CO3, Calculated	mg/l			2.8	ND 040	ND 520	2.5	ND 400	2.6	2.1	2.2	2.4	2
Hardness (Total, as CaCO3)	mg/l	500	S	930	940	530	530	400	430 350	420	390	780	780 <b>710</b>
Chloride Fluoride	mg/l mg/l	500	P	<b>860</b> 0.081	0.08	0.14	470 0.14	300 0.14	0.13	0.2	310 0.19	<b>670</b> 0.084	0.085
Hydroxide as OH, Calculated	mg/l	2	г	ND	ND	ND	ND	ND	ND	ND	ND	0.064 ND	ND
Langelier Index - 25 degree	None			1.6	1.4	1.1	1.3	1.1	1.2	1.1	1.1	1.5	1.4
Magnesium, Total, ICAP	None			72	69	41	41	31	34	32	30	59	59
Mercury	ug/l	2	P	ND	ND	ND	ND	ND	ND	ND	ND	ND	ND
Nitrate-N by IC	mg/l	10	P	ND	ND	ND	ND	0	ND	ND	ND	ND	ND
Nitrite, Nitrogen by IC	mg/l	1	P	ND	ND	ND	ND	ND	ND	ND	ND	ND	ND
Potassium, Total, ICAP	mg/l			18	16	13	13	11	11	11	10	16	15
Sodium, Total, ICAP	mg/l			240	260	190	190	190	190	170	160	240	240
Sulfate	mg/l	500	S	12	17	29	28	24	28	14	16	30	32
Surfactants	mg/l	0.5	S	ND	0.058	ND	ND	ND	ND	ND	ND	ND	0.051
Total Nitrate, Nitrite-N, CALC	mg/l	10	P	ND	ND	ND	ND	0	ND	ND	ND	ND	ND
Total Organic Carbon	mg/l			0.93	1.1	1	1.3	2.6	2.7	2.2	2.2	0.77	2.8
Carbon Dioxide	mg/l			4.4	6.1	7	4.4	8.3	6.2	4.9	4.8	5.1	6
General Physical Properties	ACII	1.5	c	10	5	20	10	25	15	30	20	10	5
Apparent Color Lab pH	ACU Units	15	S	10 8.1	8	7.9	10 8.1	7.9	15 8	8	<b>20</b> 8	8	5 8
Odor	TON	3	S	8	2	8	3	8	2	2	2	8	3
pH of CaCO3 saturation(25C)	Units	3		6.5	6.5	6.8	6.8	6.8	6.8	6.9	6.9	6.6	6.6
pH of CaCO3 saturation(60C)	Units			6.1	6	6.3	6.3	6.4	6.3	6.4	6.5	6.1	6.1
Specific Conductance	umho/cm	1600	S	3200	3100	2000	2000	1600	1700	1300	1500	2700	2700
Metals													
Aluminum, Total, ICAP/MS	ug/l	1000	P	ND	ND	ND	ND	ND	ND	ND	ND	ND	ND
Antimony, Total, ICAP/MS	ug/l	6	P	ND	ND	ND	ND	ND	ND	ND	ND	ND	ND
Arsenic, Total, ICAP/MS	ug/l	10	P	3.6	2.4	2.1	1.5	1.7	1.5	1.5	1.1	2.8	2
Barium, Total, ICAP/MS	ug/l	1000	P	130	140	82	86	60	70	64	61	120	120
Beryllium, Total, ICAP/MS	ug/l	4	P	ND	ND	ND	ND	ND	ND	ND	ND	ND	ND
Cadmium, Total, ICAP/MS	ug/l	5	P	ND	ND	ND	ND	ND	ND	ND	ND	ND	ND
Copper, Total, ICAP/MS	ug/l	1300	P P	ND 2.6	ND	ND	ND	ND	ND	ND 1.2	ND	ND	ND
Chromium, Total, ICAP/MS Hexavalent Chromium	ug/l ug/l	50	Р	2.6 ND	1.6 ND	1.6 ND	1.4 ND	ND ND	1.2 ND	ND	1.2 ND	2.1 ND	1.7 ND
Lead, Total, ICAP/MS	ug/l	15	P	ND	ND	ND	ND	ND	ND	ND	ND	ND	ND
Nickel, Total, ICAP/MS	ug/l	100	P	ND	ND	ND	ND	ND	ND	ND	ND	ND	ND
Selenium, Total, ICAP/MS	ug/l	50	P	12	15	6.3	7.5	ND	5.5	ND	ND	9.3	11
Silver, Total, ICAP/MS	ug/l	100	S	ND	ND	ND	ND	ND	ND	ND	ND	ND	ND
Thallium, Total, ICAP/MS	ug/l	2	P	ND	ND	ND	ND	ND	ND	ND	ND	ND	ND
Zinc, Total, ICAP/MS	ug/l	5000	S	ND	ND	ND	ND	ND	ND	ND	ND	ND	ND
Volatile Organic Compounds													
Trichloroethylene (TCE)	ug/l	5	P	ND	ND	ND	ND	ND	ND	ND	ND	ND	ND
Tetrachloroethylene (PCE)	ug/l	5	P	ND ND	ND	ND	ND ND	ND ND	ND	ND ND	ND	ND ND	ND
1,1-Dichloroethylene cis-1,2-Dichloroethylene	ug/l ug/l	6	P P	ND ND	ND ND	ND ND	ND ND	ND ND	ND ND	ND ND	ND ND	ND ND	ND ND
trans-1,2-Dichloroethylene	ug/l ug/l	10	P	ND ND	ND ND	ND ND	ND ND	ND ND	ND ND	ND ND	ND ND	ND ND	ND ND
Chloroform (Trichloromethane)	ug/l	.0		ND	ND	ND	ND	ND	ND	ND	ND	ND	ND
Carbon Tetrachloride	ug/l	0.5	P	ND	ND	ND	ND	ND	ND	ND	ND	ND	ND
1,1-Dichloroethane	ug/l	5	P	ND	ND	ND	ND	ND	ND	ND	ND	ND	ND
1,2-Dichloroethane	ug/l	0.5	P	ND	ND	ND	ND	ND	ND	ND	ND	ND	ND
Fluorotrichloromethane-Freon11	ug/l	150	P	ND	ND	ND	ND	ND	ND	ND	ND	ND	ND
Freon 113	ug/l	1200	P	ND	ND	ND	ND	ND	ND ND	ND ND	ND	ND	ND ND
Isopropylbenzene Dichlorodifluoromethane	ug/l ug/l	770 1000	N N	ND ND	ND ND	ND ND	ND ND	ND ND	ND ND	ND ND	ND ND	ND ND	ND ND
m,p-Xylenes	ug/l ug/l	1750	N P	ND ND	ND ND	ND ND	ND ND	ND ND	ND ND	ND ND	ND ND	ND ND	ND ND
Methylene Chloride	ug/l	5	P	ND	ND	ND	ND	ND	ND	ND	ND	ND ND	ND
Toluene	ug/l	150	P	ND	ND	ND	ND	ND	ND	ND	ND	ND	ND
Ethyl benzene	ug/l	300	P	ND	ND	ND	ND	ND	ND	ND	ND	ND	ND
Benzene	ug/l	1	P	ND	ND	ND	ND	ND	ND	ND	ND	ND	ND
MTBE	ug/l	13	P	ND	ND	ND	ND	ND	ND	ND	ND	ND	ND
Perchlorate MCI : Maximum Contaminan	ug/l	6	P	ND 	ND	ND	ND Primary MCI	ND (G) G	ND rv MCI (N):	ND	ND	ND	ND

Page 10 of 19

						1 4,	ge 10 01 19		ooch #2	2			
Constituents	Units	MCL	Type		ne 1		ne 2	Zo	each #3	Zo	ne 4	Zor	
G INC I	Ę	Ň	Ty	04/06/11	08/22/11	04/06/11	08/22/11	04/06/11	08/22/11	04/06/11	08/22/11	04/06/11	08/22/11
General Minerals Total Dissolved Solid (TDS)	mg/l	1000	S	450	460	220	240	230	240	1700	2400	2000	2600
Cation Sum	meq/l	1000		8.3	7.7	3.8	4	4	4.2	26	28	32	31
Anion Sum	meq/l			8.2	8	3.8	3.8	4.1	4	25	30	32	33
Iron, Total, ICAP	mg/l	0.30	S	0.055	0.044	ND	ND	0.025	0.027	0.17	0.2	0.3	0.3
Manganese, Total, ICAP/MS	ug/l	50	S	12	13	8.2	7.4	11	10	250	290	400	410
Turbidity	NTU	5	S	0.54	2.4	0.078	0.25	0.16	0.18	0.79	1	1.6	1.8
Alkalinity	mg/l		N	380	370	140	140	160	150	130	120	140	140
Boron Bicarbonate as HCO3,calculated	mg/l mg/l	1	IN	0.39 470	0.37 450	0.12 170	0.13	0.13	0.14 190	0.1 150	0.12 150	0.1 170	0.11
Calcium, Total, ICAP	mg/l			12	11	170	18	20	21	290	330	390	390
Carbonate as CO3, Calculated	mg/l			7.3	7.7	2.8	2.6	2.2	2.1	ND	ND	ND	ND
Hardness (Total, as CaCO3)	mg/l			45	42	55	56	64	67	1000	1200	1300	1300
Chloride	mg/l	500	S	18	18	20	21	32	33	770	920	970	1000
Fluoride	mg/l	2	P	0.5	0.49	0.35	0.35	0.29	0.29	0.15	0.14	0.14	0.14
Hydroxide as OH, Calculated	mg/l			ND	ND	ND	ND	ND	ND	ND	ND	ND	ND
Langelier Index - 25 degree	None			0.68	0.67	0.42	0.4	0.38	0.38	0.95	1.1	1.1	1.2
Magnesium, Total, ICAP	None	2	D	3.7	3.5	3 ND	3 ND	3.5	3.6	74 ND	85 ND	88 ND	89 ND
Mercury Nitrate-N by IC	ug/l	10	P P	ND ND	ND ND	ND ND	ND ND	ND ND	ND ND	ND ND	ND ND	ND ND	ND ND
Nitrate-N by IC  Nitrite, Nitrogen by IC	mg/l mg/l	10	P	ND ND	ND ND	ND ND	ND ND	ND ND	ND ND	ND ND	ND ND	ND ND	ND ND
Potassium, Total, ICAP	mg/l		Ė	3.7	3.4	2.1	2.1	2.4	2.5	12	13	9.9	9.9
Sodium, Total, ICAP	mg/l			170	160	61	64	61	64	110	120	110	110
Sulfate	mg/l	500	S	ND	ND	24	25	ND	ND	65	66	69	70
Surfactants	mg/l	0.5	S	ND	ND	ND	ND	ND	ND	ND	ND	ND	ND
Total Nitrate, Nitrite-N, CALC	mg/l	10	P	ND	ND	ND	ND	ND	ND	ND	ND	ND	ND
Total Organic Carbon	mg/l			7.6	7.8	1.2	1.4	2.4	2.6	0.6	0.75	0.63	0.76
Carbon Dioxide	mg/l			3.2	2.8	ND	ND	ND	ND	4.5	3.2	5.1	3.9
General Physical Properties	A CITY	1.5		90	60	15	20	20	25			10	10
Apparent Color Lab pH	ACU Units	15	S	80 8.4	<b>60</b> 8.4	15 8.4	20 8.4	<b>20</b> 8.2	25 8.2	5 7.7	5 7.9	10 7.7	7.8
Odor	TON	3	S	3	2	2	0.4	0.2	1	8	1.9	4	1.0
pH of CaCO3 saturation(25C)	Units	,		7.7	7.7	8	8	7.9	7.8	6.8	6.8	6.6	6.6
pH of CaCO3 saturation(60C)	Units			7.3	7.3	7.5	7.5	7.4	7.4	6.3	6.3	6.2	6.2
Specific Conductance	umho/cm	1600	S	740	740	370	380	390	400	2800	3100	3400	3400
Metals													
Aluminum, Total, ICAP/MS	ug/l	1000	P	ND	ND	ND	ND	ND	ND	ND	ND	ND	ND
Antimony, Total, ICAP/MS	ug/l	6	P	ND	ND	ND	ND	ND	ND	ND	ND	ND	ND
Arsenic, Total, ICAP/MS	ug/l	10	P P	ND	ND	ND	ND	ND 8.2	ND	3.2	2.8	4.3	3.2
Barium, Total, ICAP/MS Beryllium, Total, ICAP/MS	ug/l ug/l	1000	P	8.9 ND	8.8 ND	16 ND	14 ND	8.2 ND	7.5 ND	97 ND	110 ND	180 ND	200 ND
Cadmium, Total, ICAP/MS	ug/l	5	P	ND	ND	ND	ND	ND	ND	ND	ND	ND	ND
Copper, Total, ICAP/MS	ug/l	1300	P	ND	ND	ND	ND	ND	ND	ND	ND	ND	ND
Chromium, Total, ICAP/MS	ug/l	50	P	ND	ND	ND	ND	ND	ND	5.3	2.7	6.1	2.5
Hexavalent Chromium	ug/l			ND	ND	ND	ND	ND	ND	ND	ND	ND	ND
Lead, Total, ICAP/MS	ug/l	15	P	ND	ND	ND	ND	ND	ND	ND	ND	ND	ND
Nickel, Total, ICAP/MS	ug/l	100	P	ND	ND	ND	ND	ND	ND	ND	ND	ND	ND
Selenium, Total, ICAP/MS	ug/l	50	P	ND	ND	ND	ND	ND	ND	9.1	12 ND	11 ND	13 ND
Silver, Total, ICAP/MS Thallium, Total, ICAP/MS	ug/l	100	S P	ND ND	ND ND	ND ND	ND ND	ND ND	ND ND	ND ND	ND ND	ND ND	ND ND
Zinc, Total, ICAP/MS Zinc Total, ICAP/MS	ug/l ug/l	5000	S	ND ND	ND ND	ND ND	ND ND	ND ND	ND ND	ND ND	ND ND	ND ND	ND ND
Volatile Organic Compounds	ug/I	5000	3	ND	ND	ND	ND	ND	ND	ND	ND	ND	ND
Trichloroethylene (TCE)	ug/l	5	P	ND	ND	ND	ND	ND	ND	ND	ND	ND	ND
Tetrachloroethylene (PCE)	ug/l	5	P	ND	ND	ND	ND	ND	ND	ND	ND	ND	ND
1,1-Dichloroethylene	ug/l	6	P	ND	ND	ND	ND	ND	ND	ND	ND	ND	ND
cis-1,2-Dichloroethylene	ug/l	6	P	ND	ND	ND	ND	ND	ND	ND	ND	ND	ND
trans-1,2-Dichloroethylene	ug/l	10	P	ND ND	ND ND	ND ND	ND ND	ND ND	ND ND	ND ND	ND ND	ND ND	ND ND
Chloroform (Trichloromethane) Carbon Tetrachloride	ug/l ug/l	0.5	P	ND ND	ND ND	ND ND	ND ND	ND ND	ND ND	ND ND	ND ND	ND ND	ND ND
1,1-Dichloroethane	ug/l	5	P	ND	ND	ND	ND	ND	ND	ND	ND	ND	ND
1,2-Dichloroethane	ug/l	0.5	P	ND	ND	ND	ND	ND	ND	ND	ND	ND	ND
Fluorotrichloromethane-Freon11	ug/l	150	P	ND	ND	ND	ND	ND	ND	ND	ND	ND	ND
Freon 113	ug/l	1200	P	ND	ND	ND	ND	ND	ND	ND	ND	ND	ND
Isopropylbenzene Dichlorodifluoromethane	ug/l	770 1000	N N	ND ND	ND ND	ND ND	ND ND	ND ND	ND ND	ND ND	ND ND	ND ND	ND ND
m,p-Xylenes	ug/l ug/l	1750	N P	ND ND	ND ND	ND ND	ND ND	ND ND	ND ND	ND ND	ND ND	ND ND	ND ND
Methylene Chloride	ug/l	5	P	ND	ND	ND	ND	ND	ND	ND	ND	ND ND	ND
Toluene	ug/l	150	P	ND	ND	ND	ND	ND	ND	ND	ND	ND	ND
Ethyl benzene	ug/l	300	P	ND	ND	ND	ND	ND	ND	ND	ND	ND	ND
Benzene	ug/l	1	P	ND	ND	ND	ND	ND	ND	ND	ND	ND	ND
MTBE Perchlorate	ug/l	13	P P	ND ND	ND ND	ND	ND ND	ND ND	ND ND	ND ND	ND ND	ND ND	ND
Perchlorate MCI : Maximum Contaminant	ug/l	6		ND	ND	ND MCL (D) I	ND Primary MCI	ND (G) G I	ND ND	ND National L	ND evel (ND): N	ND	ND

Page 11 of 19

Constituents						Long B	Seach #8		
001101101101101	Units	MCL	Type	Zone 1	Zone 2	Zone 3	Zone 4	Zone 5	Zone 6
General Minerals	נ	2	I	08/08/11	08/09/11	08/09/11	08/08/11	08/09/11	08/08/11
Total Dissolved Solid (TDS)	mg/l	1000	S	680	600	900	1300	1000	1200
Cation Sum	meq/l			11	9.4	14	23	18	18
Anion Sum	meq/l			11	10	15	24	18	19
Iron, Total, ICAP	mg/l	0.30	S	0.15	0.16	0.18	0.19	1.6	0.98
Manganese, Total, ICAP/MS Turbidity	ug/l NTU	50	S	19 0.77	26 0.63	31 0.64	0.39	130	540 12
Alkalinity	mg/l	3	.3	530	460	620	390	300	200
Boron	mg/l	1	N	1.1	0.71	1.2	1	0.55	0.2
Bicarbonate as HCO3,calculated	mg/l			640	550	750	470	360	250
Calcium, Total, ICAP	mg/l			7.4	8.6	10	47	60	110
Carbonate as CO3, Calculated	mg/l			12	7.5	11	3.7	2.3	ND 450
Hardness (Total, as CaCO3)	mg/l	500	S	27 21	34	46 86	260 <b>570</b>	260 430	450 <b>500</b>
Chloride Fluoride	mg/l mg/l	500	P	0.8	0.8	0.57	0.22	0.18	0.42
Hydroxide as OH, Calculated	mg/l		<u>.</u>	ND	ND	ND	ND	ND	ND
Langelier Index - 25 degree	None			0.69	0.55	0.8	0.98	0.89	0.73
Magnesium, Total, ICAP	None			2.1	3	5	34	27	41
Mercury	ug/l	2	P	ND	ND	ND	ND	ND	ND
Nitrate-N by IC	mg/l	10	P	ND	ND	ND ND	ND	ND	ND ND
Nitrite, Nitrogen by IC Potassium, Total, ICAP	mg/l mg/l	1	P	ND 1.8	ND 3.6	ND 6.8	ND 12	ND 9.5	ND 6.6
Sodium, Total, ICAP	mg/l mg/l			240	200	300	400	280	200
Sulfate	mg/l	500	S	ND	ND	ND	ND	ND	23
Surfactants	mg/l	0.5	S	ND	ND	ND	ND	ND	ND
Total Nitrate, Nitrite-N, CALC	mg/l	10	P	ND	ND	ND	ND	ND	ND
Total Organic Carbon	mg/l			20	23	36	22	16	2
Carbon Dioxide	mg/l			3.7	4.4	5.4	6.4	6	7.6
General Physical Properties  Apparent Color	ACU	15	S	400	100	200	75	50	15
Lab pH	Units	13	3	8.4	8.3	8.4	8.1	8	7.7
Odor	TON	3	S	4	4	3	3	4	8
pH of CaCO3 saturation(25C)	Units			7.8	7.8	7.6	7.1	7.1	7
pH of CaCO3 saturation(60C)	Units			7.3	7.3	7.1	6.6	6.7	6.6
Specific Conductance	umho/cm	1600	S	1000	940	1400	2400	1800	1900
Metals Aluminum, Total, ICAP/MS	no/I	1000	P	20	ND	ND	ND	740	25
Antimony, Total, ICAP/MS	ug/l ug/l	6	P	ND	ND	ND ND	ND	ND	ND
Arsenic, Total, ICAP/MS	ug/l	10	P	ND	ND	1.2	ND	1.4	6.6
Barium, Total, ICAP/MS	ug/l	1000	P	9.6	8.9	14	24	37	76
Beryllium, Total, ICAP/MS	ug/l	4	P	ND	ND	ND	ND	ND	ND
Cadmium, Total, ICAP/MS	ug/l	5	P	ND	ND	ND	ND	ND	ND
Copper, Total, ICAP/MS	ug/l	1300	P	ND	3.2	ND	ND	ND	ND
Chromium, Total, ICAP/MS Hexavalent Chromium	ug/l ug/l	50	P	ND ND	1.2 ND	1.4 ND	ND ND	1.7 ND	1.1 ND
Lead, Total, ICAP/MS	ug/l	15	P	ND ND	ND	ND ND	ND	0.74	ND ND
Nickel, Total, ICAP/MS	ug/l	100	P	ND	ND	ND	ND	ND	ND
Selenium, Total, ICAP/MS	ug/l	50	P	ND	ND	ND	17	12	ND
Silver, Total, ICAP/MS	ug/l	100	S	ND	ND	ND	ND	ND	ND
Thallium, Total, ICAP/MS	ug/l	2	P	ND	ND	ND ND	ND	ND	ND
Zinc, Total, ICAP/MS Volatile Organic Compounds	ug/l	5000	S	ND	ND	ND	ND	ND	ND
Trichloroethylene (TCE)	ug/l	5	P	ND	ND	ND	ND	ND	ND
Tetrachloroethylene (PCE)	ug/l	5	P	ND	ND	ND	ND	ND	ND
1,1-Dichloroethylene	ug/l	6	P	ND	ND	ND	ND	ND	ND
cis-1,2-Dichloroethylene	ug/l	6	P	ND ND	ND ND	ND ND	ND ND	ND ND	ND ND
trans-1,2-Dichloroethylene Chloroform (Trichloromethane)	ug/l ug/l	10	P	ND ND	ND ND	ND ND	ND ND	ND ND	ND ND
Carbon Tetrachloride	ug/l	0.5	P	ND	ND	ND	ND	ND	ND
1,1-Dichloroethane	ug/l	5	P	ND	ND	ND	ND	ND	ND
1,2-Dichloroethane	ug/l	0.5	P	ND	ND	ND	ND	ND	ND
Fluorotrichloromethane-Freon11 Freon 113	ug/l	150 1200	P P	ND ND	ND ND	ND ND	ND ND	ND ND	ND ND
Isopropylbenzene	ug/l ug/l	770	N	ND ND	ND ND	ND ND	ND ND	ND ND	ND ND
Dichlorodifluoromethane	ug/l	1000	N	ND	ND	ND	ND	ND	ND
m,p-Xylenes	ug/l	1750	P	ND	ND	ND	ND	ND	ND
Methylene Chloride	ug/l	5	P	ND	ND	ND	ND	ND	ND
Toluene Ethyl hanzana	ug/l	150	P P	ND ND	ND ND	ND ND	ND ND	ND ND	ND ND
Ethyl benzene Benzene	ug/l ug/l	300	P	ND ND	ND ND	ND ND	ND ND	ND ND	ND ND
MTBE	ug/l	13	P	ND	ND	ND	ND	ND	ND
Perchlorate	ug/l	6	P	ND	ND	ND	ND	ND	ND
					d. MCI (D). Daine	MCI (C). CI	MCI (N). N-4:6:4		

Page 12 of 19

Constituents					Manhatt	an Beach #1	
Constituents	Units	MCL	Type	Zone 3	Zone 5	Zone 6	Zone 7
General Minerals	ב	Z	T	06/15/11	06/15/11	06/15/11	06/15/11
Total Dissolved Solid (TDS)	mg/l	1000	S	1400	26000	9900	730
Cation Sum	meq/l			23	380	130	12
Anion Sum	meq/l			22	400	140	11
ron, Total, ICAP	mg/l	0.30	S	0.22	4.4	1.3	0.15
Manganese, Total, ICAP/MS	ug/l	50	S	37	460	800	41
Furbidity	NTU	5	S	4.3	40	13	6.3
Alkalinity Boron	mg/l mg/l	1	N	910 3.5	140 ND	170 ND	160 0.2
Bicarbonate as HCO3,calculated	mg/l	1	- 1	1100	160	210	190
Calcium, Total, ICAP	mg/l			17	1800	950	48
Carbonate as CO3, Calculated	mg/l			13	ND	ND	ND
Hardness (Total, as CaCO3)	mg/l			90	8700	3600	180
Chloride	mg/l	500	S	130	13000	4400	150
Fluoride	mg/l	2	P	0.39	0.09	0.17	0.43
Hydroxide as OH, Calculated  Langelier Index - 25 degree	mg/l None			ND 1.1	ND 1.5	ND 1.6	ND 0.6
Angelier Index - 25 degree  Magnesium, Total, ICAP	None None			1.1	1.5	1.6	0.6
Mercury	ug/l	2	P	ND	ND	ND	ND
Nitrate-N by IC	mg/l	10	P	ND	ND	8	2
Nitrite, Nitrogen by IC	mg/l	1	P	ND	ND	ND	ND
Potassium, Total, ICAP	mg/l			25	110	41	7.1
Sodium, Total, ICAP	mg/l			470	4600	1300	190
Sulfate	mg/l	500	S	29	1500	580	170
Surfactants	mg/l	0.5	S P	0.078	0.076	ND 8	ND 2
Γotal Nitrate, Nitrite-N, CALC  Fotal Organic Carbon	mg/l mg/l	10	P	ND 47	ND 2.4	0.78	3.3
Carbon Dioxide	mg/l			9.7	9.3	5.9	2.6
General Physical Properties							-14
Apparent Color	ACU	15	S	300	50	15	20
_ab pH	Units			8.3	7.5	7.8	8.1
Odor	TON	3	S	40	3	3	4
oH of CaCO3 saturation(25C)	Units			7.2	6	6.1	7.5
oH of CaCO3 saturation(60C)	Units	1.000		6.7	5.5	5.7	7
Specific Conductance  Metals	umho/cm	1600	S	2100	33000	12000	1200
Aluminum, Total, ICAP/MS	ug/l	1000	P	30	ND	ND	210
Antimony, Total, ICAP/MS	ug/l	6	P	ND	ND	ND	ND
Arsenic, Total, ICAP/MS	ug/l	10	P	1.6	35	12	11
Barium, Total, ICAP/MS	ug/l	1000	P	73	200	230	13
Beryllium, Total, ICAP/MS	ug/l	4	P	ND	ND	ND	ND
Cadmium, Total, ICAP/MS	ug/l	5	P	ND	ND	ND	ND
Copper, Total, ICAP/MS	ug/l	1300	P	ND	ND	ND	ND
Chromium, Total, ICAP/MS	ug/l	50	P	1.7	4.9	3.4 ND	ND
Hexavalent Chromium Lead, Total, ICAP/MS	ug/l ug/l	15	P	0.04 ND	ND ND	ND ND	ND ND
Nickel, Total, ICAP/MS	ug/l	100	P	ND ND	25	20	ND
Selenium, Total, ICAP/MS	ug/l	50	P	7.3	76	25	ND
Silver, Total, ICAP/MS	ug/l	100	S	ND	ND	ND	ND
Thallium, Total, ICAP/MS	ug/l	2	P	ND	ND	ND	ND
Zinc, Total, ICAP/MS	ug/l	5000	S	ND	ND	ND	ND
Volatile Organic Compounds	ne/L	<i>E</i>	P	NID	MD	NID	MD
Trichloroethylene (TCE) Tetrachloroethylene (PCE)	ug/l ug/l	5	P	ND ND	ND ND	ND ND	ND ND
,1-Dichloroethylene	ug/l	6	P	ND ND	ND ND	ND ND	ND
is-1,2-Dichloroethylene	ug/l	6	P	ND	ND	ND	ND
rans-1,2-Dichloroethylene	ug/l	10	P	ND	ND	ND	ND
Chloroform (Trichloromethane)	ug/l	0.7	r	ND ND	ND	ND	ND
Carbon Tetrachloride ,1-Dichloroethane	ug/l ug/l	0.5	P P	ND ND	ND ND	ND ND	ND ND
,2-Dichloroethane	ug/l	0.5	P	ND ND	ND ND	ND ND	ND ND
luorotrichloromethane-Freon11	ug/l	150	P	ND ND	ND	ND	ND
Freon 113	ug/l	1200	P	ND	ND	ND	ND
sopropylbenzene	ug/l	770	N	ND	ND	ND	ND
Dichlorodifluoromethane	ug/l	1000	N	ND	ND	ND	ND
n,p-Xylenes Methylene Chloride	ug/l ug/l	1750 5	P P	ND ND	ND ND	ND ND	ND ND
Oluene Chloride	ug/l ug/l	150	P	ND ND	ND ND	ND ND	ND ND
Ethyl benzene	ug/l	300	P	ND ND	ND ND	ND ND	ND ND
Benzene	ug/l	1	P	ND	ND	ND	ND
ИТВЕ	ug/l	13	P	ND	ND	ND	ND
Perchlorate	ug/l	6	P	ND	ND	ND	ND

Page 13 of 19

0 11				PM-3 Madrid    PM-3 Madrid									
Constituents	ts	Г	ē	Zor	ne 1	Zor			ne 3	Zor	ne 4		
	Units	MCL	Тур	04/04/11	08/24/11	04/04/11	08/24/11	04/04/11	08/24/11	04/04/11	08/24/11		
General Minerals													
Total Dissolved Solid (TDS)	mg/l	1000	S	380	410	310	470	720	700	1100	1000		
Cation Sum	meq/l			6.8 7.1	7.2	5.7	7.8 7.6	10 10	11 11	15 16	16		
Anion Sum Iron, Total, ICAP	meq/l mg/l	0.30	S	0.048	0.051	5.9 0.13	0.15	0.1	0.098	0.33	16 0.38		
Manganese, Total, ICAP/MS	ug/l	50	S	26	27	42	51	54	53	330	390		
Turbidity	NTU	5	S	0.8	1.6	0.37	0.51	1.5	1.2	3.3	2.9		
Alkalinity	mg/l			320	310	200	190	200	190	200	200		
Boron	mg/l	1	N	0.34	0.36	0.11	0.13	0.2	0.21	0.4	0.41		
Bicarbonate as HCO3,calculated	mg/l			390	380	240	230	240	240	250	250		
Calcium, Total, ICAP	mg/l			12	12	44	66	85	90	110	130		
Carbonate as CO3, Calculated	mg/l			7.7	4.6	2.9	ND	ND	ND	ND	ND		
Hardness (Total, as CaCO3)	mg/l	500		69	72	170	240	320	330	440	490		
Chloride Fluoride	mg/l mg/l	500	S P	0.3	0.28	70 0.37	0.3	230 0.33	0.3	370 0.31	370 0.28		
Hydroxide as OH, Calculated	mg/l	2	г	ND	ND	ND	ND	ND	ND	ND	ND		
Langelier Index - 25 degree	None			0.7	0.5	0.85	0.63	0.91	0.73	0.88	0.78		
Magnesium, Total, ICAP	None			9.5	9.8	14	19	25	25	36	39		
Mercury	ug/l	2	P	ND	ND	ND	ND	ND	ND	ND	ND		
Nitrate-N by IC	mg/l	10	P	ND	ND	ND	ND	ND	ND	ND	ND		
Nitrite, Nitrogen by IC	mg/l	1	P	ND	ND	ND	ND	ND	ND	ND	ND		
Potassium, Total, ICAP	mg/l			12	13	3.3	4	5.2	5.2	6.5	6.8		
Sodium, Total, ICAP	mg/l			120	120	53	65	89	90	140	140		
Sulfate	mg/l	500	S	ND	ND	ND	ND	2	1	58	61		
Surfactants	mg/l	0.5	S	ND	ND	ND	ND	ND	ND	ND	ND		
Total Nitrate, Nitrite-N, CALC Total Organic Carbon	mg/l mg/l	10	P	ND 3.1	ND 3.3	ND 0.56	ND 0.65	ND 0.72	ND 0.86	ND 0.94	ND 0.99		
Carbon Dioxide	mg/l			2.1	3.4	2.1	4.8	3.6	5.5	5.4	7.8		
General Physical Properties	IIIg/I			2.1	5.4	2.1	4.0	5.0	3.3	3.7	7.0		
Apparent Color	ACU	15	S	20	30	5	5	3	ND	10	10		
Lab pH	Units			8.5	8.3	8.3	7.9	8	7.8	7.9	7.7		
Odor	TON	3	S	2	2	1	2	2	1	3	2		
pH of CaCO3 saturation(25C)	Units			7.8	7.8	7.4	7.3	7.1	7.1	7	6.9		
pH of CaCO3 saturation(60C)	Units			7.3	7.3	7	6.8	6.7	6.7	6.5	6.5		
Specific Conductance	umho/cm	1600	S	660	660	600	800	1100	1100	1600	1700		
Metals		4000	_	1775	1775	1775	1775	1775	) III	. The	) III		
Aluminum, Total, ICAP/MS	ug/l	1000	P P	ND ND	ND ND	ND ND	ND ND	ND ND	ND ND	ND ND	ND ND		
Antimony, Total, ICAP/MS  Arsenic, Total, ICAP/MS	ug/l ug/l	6 10	P	ND ND	ND	ND	ND ND	ND	ND ND	5.3	5.4		
Barium, Total, ICAP/MS	ug/l	1000	P	21	20	20	25	62	58	81	84		
Beryllium, Total, ICAP/MS	ug/l	4	P	ND	ND	ND	ND	ND	ND	ND	ND		
Cadmium, Total, ICAP/MS	ug/l	5	P	ND	ND	ND	ND	ND	ND	ND	ND		
Copper, Total, ICAP/MS	ug/l	1300	P	ND	ND	ND	ND	ND	ND	ND	ND		
Chromium, Total, ICAP/MS	ug/l	50	P	ND	ND	ND	1	2.4	1.6	3.1	2.1		
Hexavalent Chromium	ug/l			ND	ND	ND	ND	ND	ND	ND	ND		
Lead, Total, ICAP/MS	ug/l	15	P	ND	ND	ND	ND	ND	ND	ND	ND		
Nickel, Total, ICAP/MS	ug/l	100	P	ND	ND	ND	ND	ND	ND	ND	ND		
Selenium, Total, ICAP/MS Silver, Total, ICAP/MS	ug/l ug/l	50 100	P	ND ND	ND ND	ND ND	ND ND	ND ND	ND ND	ND ND	ND ND		
Thallium, Total, ICAP/MS	ug/l	2	P	ND	ND	ND	ND	ND	ND ND	ND	ND		
Zinc, Total, ICAP/MS	ug/l	5000	S	ND	ND	ND	ND	ND	ND	ND	ND		
Volatile Organic Compounds													
Trichloroethylene (TCE)	ug/l	5	P	ND	ND	ND	ND	ND	ND	0.96	1.3		
Tetrachloroethylene (PCE)	ug/l	5	P	ND	ND	ND	ND	ND	ND	ND	ND		
1,1-Dichloroethylene	ug/l	6	P	ND	ND	ND	ND	2.6	2.4	16	18		
cis-1,2-Dichloroethylene trans-1,2-Dichloroethylene	ug/l ug/l	6 10	P P	ND ND	ND ND	ND ND	ND ND	0.71 ND	0.71 ND	1.4 ND	1.7 ND		
Chloroform (Trichloromethane)	ug/l ug/l	10	r	ND ND	ND ND	ND ND	ND ND	ND ND	ND ND	ND ND	ND ND		
Carbon Tetrachloride	ug/l	0.5	P	ND	ND	ND	ND	ND	ND	ND	ND		
1,1-Dichloroethane	ug/l	5	P	ND	ND	ND	ND	ND	ND	1.2	1.1		
1,2-Dichloroethane	ug/l	0.5	P	ND	ND	ND	ND	ND	ND	ND	ND		
Fluorotrichloromethane-Freon11	ug/l	150	P	ND	ND	ND	ND	ND	ND	ND	ND		
Freon 113	ug/l	1200	P	ND ND	ND ND	ND ND	ND ND	ND ND	ND ND	ND ND	ND ND		
Isopropylbenzene Dichlorodifluoromethane	ug/l ug/l	770 1000	N N	ND ND	ND ND	ND ND	ND ND	ND ND	ND ND	ND ND	ND ND		
m,p-Xylenes	ug/l	1750	P	ND	ND	ND	ND	ND	ND	ND	ND		
Methylene Chloride	ug/l	5	P	ND	ND	ND	ND	ND	ND	ND	ND		
Toluene	ug/l	150	P	ND	ND	ND	ND	ND	ND	ND	ND		
Ethyl benzene	ug/l	300	P	ND	ND	ND	ND	ND	ND	ND	ND		
Benzene	ug/l	1	P	ND	ND	ND	ND	ND	ND	ND	ND		
MTBE Perchlorate	ug/l ug/l	13	P P	ND ND	ND ND	ND ND	ND ND	ND ND	ND ND	ND ND	ND ND		
MCI : Maximum Contaminan						(P): Primary MC				ND): Not Detected	מא		

Page 14 of 19

						Page 14 01	1)				
Constituents								<b>Mariner</b>		1	
	Units	MCL	Type	04/17/11	ne 1 08/28/11	Zor 04/17/11	ne 2 08/28/11	Zo 04/17/11	ne 3 08/28/11	Zor 04/17/11	ne 4 08/28/11
General Minerals						* * * * * * * * * * * * * * * * * * * *					00.20.71
Total Dissolved Solid (TDS)	mg/l	1000	S	350	340	16000	15000	690	710	640	650
Cation Sum Anion Sum	meq/l meq/l			5.8 6.1	5.9 5.8	200	180 210	11 11	11 11	10 10	10
Iron, Total, ICAP	mg/l	0.30	S	0.069	0.066	0.22	0.21	0.029	0.023	0.16	0.15
Manganese, Total, ICAP/MS	ug/l	50	S	31	32	960	950	32	32	76	77
Turbidity	NTU	5	S	0.17	0.1	1.8	1.4	0.72	0.42	0.53	0.39
Alkalinity	mg/l			260	250	160	160	230	210	200	190
Boron	mg/l	1	N	0.11	0.17	0.2	0.23	0.19	0.26	0.19	0.24
Bicarbonate as HCO3,calculated	mg/l			320	300	190	190	280	260	240	230
Calcium, Total, ICAP Carbonate as CO3, Calculated	mg/l			27 2.9	27	1400 ND	1500 ND	2.6	38 2.4	72 ND	71 ND
Hardness (Total, as CaCO3)	mg/l mg/l			120	120	5400	4600	150	140	260	260
Chloride	mg/l	500	S	28	27	6900	6600	120	120	120	120
Fluoride	mg/l	2	P	0.34	0.35	0.092	0.092	0.63	0.77	0.27	0.28
Hydroxide as OH, Calculated	mg/l			ND	ND	ND	ND	ND	ND	ND	ND
Langelier Index - 25 degree	None			0.63	0.53	1.5	1.4	0.77	0.7	0.83	0.81
Magnesium, Total, ICAP	None			12	12	440	460	11	10	20	19 ND
Mercury	ug/l	2	P	ND	ND	ND	ND	ND	ND	ND	ND
Nitrate-N by IC Nitrite, Nitrogen by IC	mg/l mg/l	10	P P	ND ND	ND ND	ND ND	ND ND	ND ND	ND ND	ND ND	ND ND
Potassium, Total, ICAP	mg/l	1	ſ	6.7	7	60	58	6.5	6.1	6.3	6.1
Sodium, Total, ICAP	mg/l			77	78	2100	2200	180	180	110	110
Sulfate	mg/l	500	S	ND	ND	830	800	170	160	150	150
Surfactants	mg/l	0.5	S	ND	ND	0.12	0.064	ND	ND	ND	ND
Total Nitrate, Nitrite-N, CALC	mg/l	10	P	ND	ND	ND	ND	ND	ND	ND	ND
Total Organic Carbon	mg/l			1.6	1.8	1.1	1.4	1.6	1.7	1	1.1
Carbon Dioxide	mg/l			3.8	4.4	9.2	10	3.1	3	3.6	3.4
General Physical Properties  Apparent Color	ACU	15	S	15	10	5	5	20	15	5	5
Lab pH	Units	13	٥	8.1	8	7.5	7.5	8.2	8.2	8	8
Odor	TON	3	S	1	1	1	1	1	2	1	2
pH of CaCO3 saturation(25C)	Units			7.5	7.5	6	6.1	7.4	7.4	7.2	7.2
pH of CaCO3 saturation(60C)	Units			7.1	7.1	5.6	5.6	6.9	7	6.8	6.8
Specific Conductance	umho/cm	1600	S	560	560	20000	19000	1100	1100	1000	1000
Metals	_		_								
Aluminum, Total, ICAP/MS	ug/l	1000	P	ND	ND	ND	ND	ND	ND	ND	ND
Antimony, Total, ICAP/MS  Arsenic, Total, ICAP/MS	ug/l ug/l	6 10	P P	ND ND	ND ND	ND 27	ND 23	ND ND	ND ND	ND ND	ND ND
Barium, Total, ICAP/MS	ug/l	1000	P	21	20	220	220	79	74	48	48
Beryllium, Total, ICAP/MS	ug/l	4	P	ND	ND	ND ND	ND ND	ND	ND	ND	ND
Cadmium, Total, ICAP/MS	ug/l	5	P	ND	ND	ND	ND	ND	ND	ND	ND
Copper, Total, ICAP/MS	ug/l	1300	P	ND	ND	ND	ND	ND	ND	ND	ND
Chromium, Total, ICAP/MS	ug/l	50	P	ND	ND	ND	1.2	1.2	ND	1.2	ND
Hexavalent Chromium	ug/l			ND	ND	ND	ND	ND	ND	ND	ND
Lead, Total, ICAP/MS	ug/l	15	P	ND ND	ND	ND	ND	ND ND	ND ND	ND ND	ND
Nickel, Total, ICAP/MS Selenium, Total, ICAP/MS	ug/l ug/l	100 50	P P	ND ND	ND ND	14 43	10 40	ND ND	ND ND	ND ND	ND ND
Silver, Total, ICAP/MS	ug/l ug/l	100	S	ND ND	ND ND	ND	ND	ND ND	ND ND	ND ND	ND ND
Thallium, Total, ICAP/MS	ug/l	2	P	ND	ND	ND	ND	ND	ND	ND	ND
Zinc, Total, ICAP/MS	ug/l	5000	S	ND	ND	ND	ND	ND	ND	ND	ND
Volatile Organic Compounds											
Trichloroethylene (TCE)	ug/l	5	P	ND	ND	ND	ND	ND	ND	ND	ND
Tetrachloroethylene (PCE) 1,1-Dichloroethylene	ug/l	5	P P	ND ND	ND ND	ND ND	ND ND	ND ND	ND ND	ND ND	ND ND
cis-1,2-Dichloroethylene	ug/l ug/l	6	P	ND ND	ND ND	ND ND	ND ND	ND ND	ND ND	ND ND	ND ND
trans-1,2-Dichloroethylene	ug/l	10	P	ND	ND	ND	ND	ND ND	ND	ND	ND
Chloroform (Trichloromethane)	ug/l			ND	ND	ND	ND	ND	ND	ND	ND
Carbon Tetrachloride	ug/l	0.5	P	ND	ND	ND	ND	ND	ND	ND	ND
1,1-Dichloroethane	ug/l	5	P	ND	ND	ND	ND	ND	ND	ND	ND
1,2-Dichloroethane	ug/l	0.5	P	ND ND	ND ND	ND ND	ND ND	ND ND	ND ND	ND ND	ND ND
Fluorotrichloromethane-Freon11 Freon 113	ug/l ug/l	150 1200	P P	ND ND	ND ND	ND ND	ND ND	ND ND	ND ND	ND ND	ND ND
Isopropylbenzene	ug/l	770	N	ND	ND ND	ND ND	ND ND	ND	ND ND	ND	ND
Dichlorodifluoromethane	ug/l	1000	N	ND	ND	ND	ND	ND	ND	ND	ND
m,p-Xylenes	ug/l	1750	P	ND	ND	ND	ND	ND	ND	ND	ND
Methylene Chloride	ug/l	5	P	ND	ND	ND	ND	ND	ND	ND	ND
Toluene	ug/l	150	P	ND	ND	ND	ND	ND	ND	ND	ND
Ethyl benzene	ug/l	300	P P	ND ND	ND ND	ND ND	ND ND	ND ND	ND ND	ND ND	ND ND
Benzene MTBE	ug/l ug/l	13	P	ND ND	ND ND	ND ND	ND ND	ND ND	ND ND	ND ND	ND ND
Perchlorate	ug/l	6	P	ND	ND	ND	ND	ND	ND	11,0	110
MCI : Maximum Contaminan						(P): Primary MC				ND): Not Detected	

Page 15 of 19

							1 age 1	<b>DM</b> _	5 Colu	ımbio	Dorl				
Constituents	ts	T	2	Zoi	ne 1	Zoi	ne 2		ne 3		ne 4	Zo	one 5	Zor	ne 6
	Units	MCL	Type	03/28/11	09/01/11	03/28/11	09/01/11	03/28/11	09/01/11	03/28/11	09/01/11	03/28/11	09/01/11	03/28/11	09/01/11
General Minerals Total Dissolved Solid (TDS)	mg/l	1000	S	1000	1000	1100	1200	510	550	370	390	4100	3300	800	800
Cation Sum	meq/l	1000		16	16	19	19	9.1	9.2	6.7	6.8	50	50	13	13
Anion Sum	meq/l			17	17	19	19	9.2	9.1	6.7	6.6	53	52	14	13
Iron, Total, ICAP	mg/l	0.30	S	0.16	0.15	0.3	0.31	0.05	0.054	0.022	0.026	0.12	0.12	ND	ND
Manganese, Total, ICAP/MS	ug/l	50	S	68	65	41	42	37	37	19	20	450	390	130	130
Turbidity Alkalinity	NTU mg/l	5	S	700	1.3 690	2.3 920	4.5 900	0.58 420	0.93 410	0.73 290	0.9 280	1 170	0.73 170	7.5 230	1.1 210
Boron	mg/l	1	N	2.5	2.5	1.9	1.9	0.35	0.37	0.19	0.2	0.22	0.24	0.19	0.2
Bicarbonate as HCO3,calculated	mg/l			850	840	1100	1100	510	500	350	340	210	200	280	260
Calcium, Total, ICAP	mg/l			13	13	8.1	8	13	13	23	25	440	420	99	100
Carbonate as CO3, Calculated	mg/l			8.1	11	13	15	7.3	4.2	3.5	2.2	ND	2.3	2.1	2
Hardness (Total, as CaCO3)	mg/l	500	S	58 110	58 98	42 17	43 16	63	63 33	110 31	110 34	1500 <b>1500</b>	1500 <b>1500</b>	350 180	350 170
Chloride Fluoride	mg/l mg/l	2	P	0.64	0.64	0.31	0.32	0.27	0.27	0.31	0.32	0.13	0.13	0.3	0.32
Hydroxide as OH, Calculated	mg/l	_		ND	ND	ND	ND								
Langelier Index - 25 degree	None			0.76	0.88	0.77	0.82	0.72	0.48	0.65	0.48	1.2	1.7	1.1	1
Magnesium, Total, ICAP	None			6.2	6.2	5.3	5.6	7.2	7.2	12	12	110	100	24	24
Mercury	ug/l	2	P	ND	ND 1	ND	ND	ND							
Nitrate-N by IC Nitrite, Nitrogen by IC	mg/l mg/l	10	P P	0 ND	ND ND	1 ND	ND ND	ND ND	ND ND						
Potassium, Total, ICAP	mg/l			13	13	10	10	14	15	10	11	17	16	6.3	6.3
Sodium, Total, ICAP	mg/l			340	340	400	420	170	170	100	99	430	470	140	140
Sulfate	mg/l	500	S	ND	1	2	1	1	ND	1	ND	310	340	190	180
Surfactants	mg/l	0.5	S	0.068	0.067	ND	ND	ND	ND						
Total Nitrate, Nitrite-N, CALC Total Organic Carbon	mg/l	10	P	0	ND 41	ND 36	ND 39	ND	ND	ND 2.7	ND 2.6	0.61	ND 0.78	ND 1.1	ND 1.2
Carbon Dioxide	mg/l mg/l			38 9.5	7	10	8.6	6.3 3.8	6.6	3.8	5.8	6.5	0.78 ND	3.8	3.5
General Physical Properties	mg/1			7.5	,	10	0.0	5.0	0.5	5.0	5.0	0.5	ND	5.0	5.5
Apparent Color	ACU	15	S	200	250	750	800	50	40	20	20	5	ND	5	ND
Lab pH	Units			8.2	8.3	8.3	8.3	8.3	8.1	8.2	8	7.7	8.2	8.1	8.1
Odor	TON	3	S	1	2	2	2	1	1	1	1	1	1	ND	1
pH of CaCO3 saturation(25C) pH of CaCO3 saturation(60C)	Units Units			7.4	7.4	7.5	7.5	7.6 7.2	7.6 7.2	7.5	7.5 7.1	6.5	6.5	6.6	7 6.6
Specific Conductance	umho/cm	1600	S	1600	1500	1700	1600	860	840	630	620	5200	5100	1300	1300
Metals						L					l	L			
Aluminum, Total, ICAP/MS	ug/l	1000	P	ND	ND	ND	ND								
Antimony, Total, ICAP/MS	ug/l	6	P	ND	ND	ND	ND								
Arsenic, Total, ICAP/MS Barium, Total, ICAP/MS	ug/l ug/l	1000	P P	1.8 87	1.8 92	4.7 25	4.8 26	1.8 25	1.8 25	1.5	ND 16	5.8 190	5.1 170	1.6 160	1 160
Beryllium, Total, ICAP/MS	ug/l	4	P	ND	ND	ND	ND								
Cadmium, Total, ICAP/MS	ug/l	5	P	ND	ND	ND	ND								
Copper, Total, ICAP/MS	ug/l	1300	P	ND	ND	ND	ND								
Chromium, Total, ICAP/MS	ug/l	50	P	ND	1	2.7	2.9	ND	ND	ND	ND	5.6	ND	1.6	ND
Hexavalent Chromium	ug/l		_	ND	ND	ND	0.033	ND	ND	ND	ND	ND	ND	ND	ND
Lead, Total, ICAP/MS Nickel, Total, ICAP/MS	ug/l ug/l	15	P P	ND ND	ND ND	ND ND	ND ND								
Selenium, Total, ICAP/MS	ug/l	50	P	6.3	5.6	ND ND	ND	ND	ND	ND	ND ND	6.4	7.8	ND ND	ND
Silver, Total, ICAP/MS	ug/l	100	S	ND	ND	ND	ND								
Thallium, Total, ICAP/MS	ug/l	2	P	ND	ND	ND	ND								
Zinc, Total, ICAP/MS	ug/l	5000	S	ND	ND	ND	ND								
Volatile Organic Compounds Trichloroethylene (TCE)	ug/l	5	P	ND	ND	ND	ND								
Tetrachloroethylene (PCE)	ug/l ug/l	5	P	ND ND	ND ND	ND ND	ND ND	ND ND	ND	ND ND	ND ND	ND ND	ND ND	ND ND	ND ND
1,1-Dichloroethylene	ug/l	6	P	ND	ND	ND	ND								
cis-1,2-Dichloroethylene	ug/l	6	P	ND	ND	ND	ND								
trans-1,2-Dichloroethylene Chloroform (Trichloromethane)	ug/l ug/l	10	P	ND ND	ND ND	ND ND	ND ND								
Carbon Tetrachloride	ug/l	0.5	P	ND ND	ND ND	ND ND	ND ND								
1,1-Dichloroethane	ug/l	5	P	ND	ND	ND	ND								
1,2-Dichloroethane	ug/l	0.5	P	ND	ND	ND	ND								
Fluorotrichloromethane-Freon11 Freon 113	ug/l	150 1200	P P	ND ND	ND ND	ND ND	ND ND								
Isopropylbenzene	ug/l ug/l	770	N	ND ND	ND ND	ND ND	ND ND								
Dichlorodifluoromethane	ug/l	1000	N	ND	ND	ND	ND								
m,p-Xylenes	ug/l	1750	P	ND	ND	ND	ND								
Methylene Chloride	ug/l	5	P	ND	ND	ND	ND								
	_	150	D	MI	MP	MP	NID	NTD	NTS	NTD	NID	NIL	NIL.	NTD.	
Toluene	ug/l	150 300	P P	ND ND	ND ND	ND ND	ND ND								
	_	150 300 1	P P P	ND ND ND	ND ND ND	ND ND ND	ND ND ND								
Toluene Ethyl benzene	ug/l ug/l	300	P	ND	ND	ND	ND								

Page 16 of 19

Constituent							T uge T	PM-6	Mad	rona N	/Iarsh				
Constituents	its	T.	ed .	Zor	ne 1	Zor	ne 2	Zo	ne 3	Zo	ne 4	Zo	one 5	Zor	ne 6
	Units	MCL	Туре	03/30/11	09/07/11	03/30/11	09/07/11	03/30/11	09/07/11	03/30/11	09/07/11	03/30/11	09/07/11	03/30/11	09/07/11
General Minerals Total Dissolved Solid (TDS)	mg/l	1000	S	1600	1500	4900	4700	14000	16000	370	350	4600	4100	910	850
Cation Sum	meq/l	1000	٥	27	26	70	69	180	180	6.5	6.2	55	52	15	15
Anion Sum	meq/l			29	26	73	75	180	73	6.5	6.2	60	56	15	15
Iron, Total, ICAP	mg/l	0.30	S	0.05	0.045	0.12	0.11	0.17	0.2	0.054	0.053	1.3	1.2	0.25	0.25
Manganese, Total, ICAP/MS	ug/l	50	S	55	38	190	200	310	330	79	82	1000	920	200	190
Turbidity	NTU	5	S	13	5.8	1.3	0.35	16	28	0.95	0.11	8.5	9.2	1.1	1.1
Alkalinity Boron	mg/l mg/l	1	N	490 0.76	480 0.79	0.55	130 0.52	0.26	170 ND	250 0.24	0.25	190 0.21	170 0.22	200 0.17	200 0.17
Bicarbonate as HCO3,calculated	mg/l	1	14	600	590	160	160	170	210	300	290	230	200	250	240
Calcium, Total, ICAP	mg/l			94	92	180	170	1000	1000	18	17	470	410	120	110
Carbonate as CO3, Calculated	mg/l			4.5	5	ND	ND	ND	ND	3.8	ND	ND	ND	ND	ND
Hardness (Total, as CaCO3)	mg/l			550	530	810	760	5700	5700	91	88	1800	1500	430	420
Chloride	mg/l	500	S	680	580	2500	2600	6100	2400	52	51	1800	1600	290	300
Fluoride	mg/l	2	P	0.44	0.45	0.076	0.075	0.089	0.063	0.5	0.49	0.12	0.1	0.21	0.2
Hydroxide as OH, Calculated Langelier Index - 25 degree	mg/l None			ND 1.4	ND 1.4	ND 0.87	ND 0.9	ND 1.8	ND 1.9	ND 0.58	ND 0.24	ND 1.1	ND 1.1	ND 1	ND 0.8
Magnesium, Total, ICAP	None			75	74	89	84	770	760	11	11	1.1	1.1	34	34
Mercury	ug/l	2	P	ND	ND	ND	ND	ND	ND	ND	ND	ND	ND	ND	ND
Nitrate-N by IC	mg/l	10	P	ND	ND	ND	ND	ND	ND	ND	ND	ND	ND	ND	ND
Nitrite, Nitrogen by IC	mg/l	1	P	ND	ND	ND	ND	ND	ND	ND	ND	ND	ND	ND	ND
Potassium, Total, ICAP	mg/l			15	14	47	43	100	88	6.1	5.5	21	19	7.4	7
Sodium, Total, ICAP	mg/l	500	0	360	350	1200	1200	1400	1400	100	99 ND	460	480	140	140
Sulfate Surfactants	mg/l mg/l	500 0.5	S	4 ND	10 ND	ND ND	ND 0.051	0.059	50 0.069	ND ND	ND ND	240 ND	370 0.078	130 ND	120 ND
Total Nitrate, Nitrite-N, CALC	mg/l	10	P	ND	ND	ND ND	ND	ND	ND	ND	ND ND	ND ND	ND	ND ND	ND
Total Organic Carbon	mg/l	10	-	6.8	8.4	0.99	1.3	1.2	2	2.2	2.4	1.1	1.2	1.4	1.4
Carbon Dioxide	mg/l			8.3	7.5	3.8	3.2	2.6	3.5	2.5	5	13	8.6	4	6.1
General Physical Properties															
Apparent Color	ACU	15	S	200	200	10	10	100	50	20	25	20	15	10	10
Lab pH	Units		-	8.1	8.1	7.9	7.9	8	8	8.3	8	7.5	7.6	8	7.8
Odor pH of CaCO3 saturation(25C)	TON Units	3	S	6.7	6.7	7	7	6.2	<b>200</b> 6.1	7.7	7.7	6.4	6.5	7	7
pH of CaCO3 saturation(23C)	Units			6.2	6.3	6.5	6.6	5.8	5.7	7.7	7.7	6	6.1	6.5	6.6
Specific Conductance	umho/cm	1600	S	2900	2800	7900	7600	18000	18000	620	620	5800	5600	1500	1600
Metals						•					•	•			
Aluminum, Total, ICAP/MS	ug/l	1000	P	ND	ND	ND	ND	ND	ND	ND	ND	ND	ND	ND	ND
Antimony, Total, ICAP/MS	ug/l	6	P	ND	ND	ND	ND	ND	ND	ND	ND	ND	ND	ND	ND
Arsenic, Total, ICAP/MS Barium, Total, ICAP/MS	ug/l	1000	P P	1.8 250	1.8	8 480	8.2 470	20 2500	22 2400	ND 19	ND 20	7.4 190	7.1 180	3.1	2.7 30
Beryllium, Total, ICAP/MS	ug/l ug/l	4	P	ND	ND	ND	ND	ND	ND	ND	ND	ND	ND	ND	ND
Cadmium, Total, ICAP/MS	ug/l	5	P	ND	ND	ND	ND	ND	ND	ND	ND	ND	ND	ND	ND
Copper, Total, ICAP/MS	ug/l	1300	P	ND	ND	ND	ND	ND	ND	ND	ND	ND	ND	ND	ND
Chromium, Total, ICAP/MS	ug/l	50	P	1.2	1.1	11	1.4	18	9.3	1.1	ND	7.4	4.1	3.3	1.1
Hexavalent Chromium	ug/l			ND	ND	ND	ND	ND	ND	ND	ND	ND	ND	ND	ND
Lead, Total, ICAP/MS	ug/l	15	P	ND	ND	ND	ND	ND	ND	ND	ND	ND	ND	ND	ND
Nickel, Total, ICAP/MS Selenium, Total, ICAP/MS	ug/l ug/l	100 50	P P	ND 9.8	ND 8.4	ND 12	ND 16	ND 69	ND 150	ND ND	ND ND	ND 8.1	ND 8.8	ND ND	ND ND
Silver, Total, ICAP/MS	ug/l	100	S	9.8 ND	ND	ND	ND	ND	ND	ND ND	ND ND	ND	ND	ND ND	ND ND
Thallium, Total, ICAP/MS	ug/l	2	P	ND	ND	ND	ND	ND	ND	ND	ND	ND	ND	ND	ND
Zinc, Total, ICAP/MS	ug/l	5000	S	ND	ND	ND	ND	ND	ND	ND	ND	ND	ND	ND	ND
Volatile Organic Compounds															
Trichloroethylene (TCE)	ug/l	5	P P	ND ND	ND ND	ND ND	ND ND	ND ND	ND	ND ND	ND ND	ND ND	ND ND	ND ND	ND ND
Tetrachloroethylene (PCE) 1,1-Dichloroethylene	ug/l ug/l	5	P	ND ND	ND ND	ND ND	ND ND	ND ND	ND ND	ND ND	ND ND	ND ND	ND ND	ND ND	ND ND
cis-1,2-Dichloroethylene	ug/l	6	P	ND	ND	ND	ND	ND	ND	ND	ND	ND	ND	ND	ND
trans-1,2-Dichloroethylene	ug/l	10	P	ND	ND	ND	ND	ND	ND	ND	ND	ND	ND	ND	ND
Chloroform (Trichloromethane)	ug/l		_	ND	ND	ND	ND	ND	ND	ND	ND	ND	ND	ND	ND
Carbon Tetrachloride 1,1-Dichloroethane	ug/l ug/l	0.5	P P	ND ND	ND ND	ND ND	ND ND	ND ND	ND ND	ND ND	ND ND	ND ND	ND ND	ND ND	ND ND
1,2-Dichloroethane	ug/l	0.5	P	ND ND	ND ND	ND ND	ND ND	ND ND	ND ND	ND ND	ND ND	ND ND	ND ND	ND ND	ND ND
Fluorotrichloromethane-Freon11	ug/l	150	P	ND	ND	ND	ND	ND	ND	ND	ND	ND	ND	ND	ND
Freon 113	ug/l	1200	P	ND	ND	ND	ND	ND	ND	ND	ND	ND	ND	ND	ND
Isopropylbenzene	ug/l	770	N	ND	ND	ND	ND	ND	ND	ND	ND	ND	ND	ND	ND
Dichlorodifluoromethane m,p-Xylenes	ug/l ug/l	1000 1750	N P	ND ND	ND ND	ND ND	ND ND	ND ND	ND ND	ND ND	ND ND	ND ND	ND ND	ND ND	ND ND
m,p-Xylenes Methylene Chloride	ug/l ug/l	5	P	ND ND	ND ND	ND ND	ND ND	ND ND	ND ND	ND ND	ND ND	ND ND	ND ND	ND ND	ND ND
Toluene	ug/l	150	P	ND	ND	ND	ND	ND	ND	ND	ND	ND	ND	ND	ND
Ethyl benzene	ug/l	300	P	ND	ND	ND	ND	ND	ND	ND	ND	ND	ND	ND	ND
Benzene	ug/l	1	P	ND	ND	ND	ND	ND	ND	ND	ND	ND	ND	ND	ND
MTBE Parchlorate	ug/l ug/l	13	P P	ND ND	ND ND	ND ND	ND ND	ND ND	ND ND	ND ND	ND ND	ND ND	ND ND	ND ND	ND ND
Perchlorate MCI: Maximum Contaminant		6					(P): Prima		S): Secondar		): Notification		ND): Not De		ND

Page 17 of 19

						1 4	ge 17 01 19		A 114				
Constituents	100	,		7.	1	7.			ester #1		4	7	5
	Units	MCL	Type	04/14/11	ne 1 09/09/11	04/14/11	ne 2 09/09/11	04/14/11	ne 3 09/09/11	04/14/11	ne 4 09/09/11	04/14/11	ne 5 09/09/11
General Minerals		4000		1000	1000		<b>500</b>		***	#00	#00		##0
Total Dissolved Solid (TDS) Cation Sum	mg/l meq/l	1000	S	1000 17	1000 18	750 13	730 13	610	610	590 10	590 11	560 9.6	550 10
Anion Sum	meq/l			17	17	13	13	11	11	10	10	9.5	9.1
Iron, Total, ICAP	mg/l	0.30	S	0.22	0.23	0.13	0.13	0.2	0.21	0.13	0.14	0.28	0.3
Manganese, Total, ICAP/MS	ug/l	50	S	100	94	56	52	130	130	120	120	160	160
Turbidity	NTU	5	S	3	5.4	2.3	0.95	0.2	0.21	0.27	0.21	0.78	0.55
Alkalinity	mg/l			680	690	560	540	460	450	350	350	310	280
Boron	mg/l	1	N	1.3	1.5	0.84	0.86	0.43	0.48	0.19	0.25	0.18	0.23
Bicarbonate as HCO3,calculated Calcium, Total, ICAP	mg/l mg/l			830 54	840 53	670 30	660 30	560 45	550 47	430 71	420 74	370 67	340 69
Carbonate as CO3, Calculated	mg/l			5.9	8.9	7.9	5.6	10	5.1	3.2	4.6	2.6	3
Hardness (Total, as CaCO3)	mg/l			230	230	150	150	200	210	300	310	280	280
Chloride	mg/l	500	S	100	94	67	64	61	62	61	64	63	66
Fluoride	mg/l	2	P	0.26	0.26	0.26	0.24	0.25	0.23	0.26	0.24	0.31	0.3
Hydroxide as OH, Calculated	mg/l			ND	ND	ND	ND	ND	ND	ND	ND	ND	ND
Langelier Index - 25 degree	None			1.2	1.4	1.1	0.98	1.4	1.1	1.1	1.3	0.98	1
Magnesium, Total, ICAP	None		_	24 ND	24	18	18	22	22	29 ND	31	27 ND	28
Mercury	ug/l	2	P	ND	ND ND	ND	ND	ND	ND	ND	ND	ND	ND
Nitrate-N by IC Nitrite, Nitrogen by IC	mg/l mg/l	10	P P	ND ND	ND ND	ND ND	ND ND	ND ND	ND ND	ND ND	ND ND	ND ND	ND ND
Potassium, Total, ICAP	mg/l mg/l	1	r	ND 13	ND 14	ND 15	ND 15	ND 12	ND 13	9.2	9.8	7.2	7.5
Sodium, Total, ICAP	mg/l			280	310	220	230	150	150	9.2	100	89	95
Sulfate	mg/l	500	S	30	26	ND	ND	ND	1	71	74	78	81
Surfactants	mg/l	0.5	S	ND	ND	ND	ND	ND	ND	ND	ND	ND	ND
Total Nitrate, Nitrite-N, CALC	mg/l	10	P	ND	ND	ND	ND	ND	ND	ND	ND	ND	ND
Total Organic Carbon	mg/l			25	24	8.5	8.8	3.8	4	1.7	1.8	1.3	1.4
Carbon Dioxide	mg/l			13	8.5	6.1	8.3	3.3	6.3	6.2	4.2	5.7	4.1
General Physical Properties					ı	ı	ı	ı		ı	ı	ı	
Apparent Color	ACU	15	S	250	350	15	50	35	35	15	15	15	10
Lab pH	Units	2	C	8	8.2	8.3	8.1	8.4	8.2	8.1	8.2	8	8.1
Odor pH of CaCO3 saturation(25C)	TON Units	3	S	6.8	6.8	7.1	7.1	7	ND 7	7	6.9	7.1	7.1
pH of CaCO3 saturation(60C)	Units			6.4	6.3	6.7	6.7	6.6	6.6	6.5	6.5	6.6	6.6
Specific Conductance	umho/cn	1600	S	1600	1600	1300	1200	990	1000	990	960	930	900
Metals					•	•			•	•	•		
Aluminum, Total, ICAP/MS	ug/l	1000	P	ND	ND	ND	ND	ND	ND	ND	ND	ND	ND
Antimony, Total, ICAP/MS	ug/l	6	P	ND	ND	ND	ND	ND	ND	ND	ND	ND	ND
Arsenic, Total, ICAP/MS	ug/l	10	P	1.1	ND	ND	ND	ND	1.1	ND	ND	1	1
Barium, Total, ICAP/MS	ug/l	1000	P	88 ND	83 ND	130	120	73 ND	70	77	70	65 ND	60 ND
Beryllium, Total, ICAP/MS Cadmium, Total, ICAP/MS	ug/l ug/l	5	P P	ND ND	ND ND	ND ND	ND ND	ND ND	ND ND	ND ND	ND ND	ND ND	ND ND
Copper, Total, ICAP/MS	ug/l ug/l	1300	P	ND ND	ND ND	ND ND	ND ND	ND ND	ND ND	ND ND	ND ND	ND ND	ND ND
Chromium, Total, ICAP/MS	ug/l	50	P	1.6	1.6	ND	ND	ND	ND	ND	ND	ND	ND
Hexavalent Chromium	ug/l			ND	0.07	ND	ND	ND	ND	ND	ND	ND	ND
Lead, Total, ICAP/MS	ug/l	15	P	ND	ND	ND	ND	ND	ND	ND	ND	ND	ND
Nickel, Total, ICAP/MS	ug/l	100	P	ND	ND	ND	ND	ND	ND	ND	ND	ND	ND
Selenium, Total, ICAP/MS	ug/l	50	P	ND	ND	ND	ND	ND	ND	ND	ND	ND	ND
Silver, Total, ICAP/MS	ug/l	100	S	ND	ND	ND	ND	ND	ND	ND	ND	ND	ND
Thallium, Total, ICAP/MS	ug/l	2	P	ND	ND	ND	ND	ND	ND	ND	ND	ND	ND
Zinc, Total, ICAP/MS Volatile Organic Compounds	ug/l	5000	S	ND	ND	ND	ND	ND	ND	ND	ND	ND	ND
Trichloroethylene (TCE)	ug/l	5	P	ND	ND	ND	ND	ND	ND	ND	ND	ND	ND
Tetrachloroethylene (PCE)	ug/l	5	P	ND	ND	ND	ND	ND	ND	ND	ND	ND	ND
1,1-Dichloroethylene	ug/l	6	P	ND	ND	ND	ND	ND	ND	ND	ND	ND	ND
cis-1,2-Dichloroethylene	ug/l	6	P	ND	ND	ND	ND	ND	ND	ND	ND	ND	ND
trans-1,2-Dichloroethylene	ug/l	10	P	ND	ND	ND	ND	ND	ND	ND	ND	ND	ND
Carbon Tatrachlorida	ug/l	0.5	D	ND	ND ND	ND ND	ND ND	ND	ND	ND ND	ND ND	ND ND	ND
Carbon Tetrachloride 1,1-Dichloroethane	ug/l ug/l	0.5	P P	ND ND	ND ND	ND ND	ND ND	ND ND	ND ND	ND ND	ND ND	ND ND	ND ND
1,2-Dichloroethane	ug/l	0.5	P	ND	ND ND	ND ND	ND	ND	ND	ND	ND ND	ND ND	ND
Fluorotrichloromethane-Freon11	ug/l	150	P	ND	ND	ND	ND	ND	ND	ND	ND	ND	ND
Freon 113	ug/l	1200	P	ND	ND	ND	ND	ND	ND	ND	ND	ND	ND
Isopropylbenzene	ug/l	770	N	ND	ND	ND	ND	ND	ND	ND	ND	ND	ND
Dichlorodifluoromethane	ug/l	1000	N	ND	ND	ND	ND	ND	ND	ND	ND	ND	ND
m,p-Xylenes Methylene Chloride	ug/l ug/l	1750 5	P P	ND ND	ND ND	ND ND	ND ND	ND ND	ND ND	ND ND	ND ND	ND ND	ND ND
Toluene Chloride	ug/l ug/l	150	P	ND ND	ND ND	ND ND	ND ND	ND ND	ND ND	ND ND	ND ND	ND ND	ND ND
Ethyl benzene	ug/l	300	P	ND ND	ND ND	ND ND	ND ND	ND ND	ND	ND ND	ND ND	ND ND	ND ND
Benzene	ug/l	1	P	ND	ND	ND	ND	ND	ND	ND	ND	ND	ND
MTBE	ug/l	13	P	ND	ND	ND	ND	ND	ND	ND	ND	ND	ND
Perchlorate	ug/l	6	P	ND	ND	ND	ND	ND	ND	ND	ND	ND	ND
MCI · Maximum Contaminan	(T 1 1			12		MOI (D) I	Primary MCI	(0) 0 1	rv MCI (N)	3 T T	1 (2.775) 3		

Page 18 of 19

						1 4	ge 18 01 19						
Constituents		,				T = =			ngton #1			1 -	
	Units	MCL	Type	02/23/11	08/16/11	02/23/11	ne 2 08/16/11	02/23/11	08/16/11	02/23/11	ne 4 08/16/11	Zor 02/23/11	08/16/11
General Minerals					1	1	1		1	1	1	1	
Total Dissolved Solid (TDS)	mg/l	1000	S	690 10	710 10	<b>2000</b> 29	<b>2300</b> 30	1900 29	2000 28	<b>1000</b>	930 15	1000 17	980 15
Cation Sum Anion Sum	meq/l meq/l			10	10	32	31	31	28	18	15	17	15
Iron, Total, ICAP	mg/l	0.30	S	ND	ND	0.059	0.059	ND	ND	ND	ND	0.25	0.088
Manganese, Total, ICAP/MS	ug/l	50	S	23	24	30	30	8.2	7.7	13	11	87	60
Turbidity	NTU	5	S	0.13	0.05	0.38	0.24	0.1	0.14	0.093	0.083	5.3	2.9
Alkalinity	mg/l			150	150	150	150	140	140	150	140	180	150
Boron	mg/l	1	N	0.22	0.22	0.21	0.2	0.25	0.24	0.24	0.23	0.21	0.19
Bicarbonate as HCO3,calculated	mg/l			180	180	180	180	170	170	180	170	220	180
Calcium, Total, ICAP	mg/l			61 ND	60 ND	240 ND	240 ND	180 ND	180 ND	79 ND	62 ND	130 ND	110 ND
Carbonate as CO3, Calculated Hardness (Total, as CaCO3)	mg/l mg/l			240	230	830	860	660	650	320	250	500	440
Chloride	mg/l	500	S	280	270	930	880	940	820	370	270	330	270
Fluoride	mg/l	2	P	0.13	0.14	0.057	0.059	0.076	0.079	0.12	0.13	0.12	0.13
Hydroxide as OH, Calculated	mg/l				ND		ND		ND		ND		ND
Langelier Index - 25 degree	None			0.49	0.72	0.69	1	0.53	0.85	0.49	0.66	0.59	0.85
Magnesium, Total, ICAP	None			20	20	59	61	49	48	29	23	43	38
Mercury	ug/l	2	P	ND	ND	ND	ND	ND	ND	ND	ND	ND	ND
Nitrate-N by IC	mg/l	10	P	ND	ND	ND	ND	ND	ND	ND	ND	ND	ND
Nitrite, Nitrogen by IC	mg/l	1	P	ND 7.9	ND o	ND 9.7	ND	ND 9.2	ND 9.7	ND	ND 5.0	ND 7.4	ND
Potassium, Total, ICAP Sodium, Total, ICAP	mg/l mg/l			120	8 130	290	9.9 300	360	8.7 330	6.8 250	5.9 220	150	6.7
Sulfate	mg/l	500	S	ND	ND	130	130	89	100	220	210	200	200
Surfactants	mg/l	0.5	S	0.43	0.4	0.5	0.49	0.39	0.38	0.15	0.083	0.45	0.26
Total Nitrate, Nitrite-N, CALC	mg/l	10	P	ND	ND	ND	ND	ND	ND	ND	ND	ND	ND
Total Organic Carbon	mg/l			3.2	3.7	1.7	2.1	2	2.5	2.1	2.2	3.6	2.9
Carbon Dioxide	mg/l				2.2		4.4		44		2.4		3.3
General Physical Properties					1	1	1	1		1	1	1	
Apparent Color	ACU	15	S	5	5	5	5	15	10	5	5	10	3
Lab pH	Units		-	7.9	8.1	7.5	7.8	7.5	7.8	7.8	8.1	7.6	8
Odor pH of CaCO3 saturation(25C)	TON Units	3	S	<b>200</b> 7.4	7.4	6.8	6.8	6.9	<b>8</b> 7	7.3	7.4	7	7.1
pH of CaCO3 saturation(23C)	Units			7.4	7.4	6.4	6.4	6.5	6.5	6.8	7.4	6.6	6.7
Specific Conductance	umho/cm	1600	S	1200	1200	3300	3200	3300	3000	1900	1600	1700	1500
Metals					•	•	•				•	•	
Aluminum, Total, ICAP/MS	ug/l	1000	P	ND	ND	ND	ND	ND	ND	ND	ND	ND	ND
Antimony, Total, ICAP/MS	ug/l	6	P	ND	ND	ND	ND	ND	ND	ND	ND	ND	ND
Arsenic, Total, ICAP/MS	ug/l	10	P	ND	ND	3.1	ND	2.4	ND	ND	ND	ND	ND
Barium, Total, ICAP/MS	ug/l	1000	P	11	11	17	19	25	24	32	28	120	96
Beryllium, Total, ICAP/MS	ug/l	5	P P	ND ND	ND ND	ND ND	ND	ND ND	ND ND	ND ND	ND ND	ND ND	ND
Cadmium, Total, ICAP/MS Copper, Total, ICAP/MS	ug/l ug/l	1300	P	ND ND	ND ND	ND ND	ND ND	ND ND	ND ND	ND ND	ND 25	ND ND	ND ND
Chromium, Total, ICAP/MS	ug/l	50	P	ND	ND	ND	2.7	ND	2.7	ND	ND	ND	ND
Hexavalent Chromium	ug/l				ND		ND		ND		ND		ND
Lead, Total, ICAP/MS	ug/l	15	P	ND	ND	ND	ND	ND	ND	ND	4.5	ND	ND
Nickel, Total, ICAP/MS	ug/l	100	P	ND	ND	8.3	ND	6.3	ND	ND	22	ND	ND
Selenium, Total, ICAP/MS	ug/l	50	P	8.6	ND	14	ND	15	ND	ND	ND	5.3	ND
Silver, Total, ICAP/MS	ug/l	100	S	ND	ND	ND	ND	ND	ND	ND	ND	ND	ND
Thallium, Total, ICAP/MS	ug/l	2	P	ND	ND	ND	ND	ND	ND	ND	ND 480	ND	ND
Zinc, Total, ICAP/MS Volatile Organic Compounds	ug/l	5000	S	ND	ND	ND	ND	ND	ND	ND	480	ND	ND
Trichloroethylene (TCE)	ug/l	5	P	ND	ND	ND	ND	ND	ND	ND	ND	ND	ND
Tetrachloroethylene (PCE)	ug/l	5	P	ND	ND	ND	ND	ND	ND	ND	ND	ND	ND
1,1-Dichloroethylene	ug/l	6	P	ND	ND	ND	ND	ND	ND	ND	ND	ND	ND
cis-1,2-Dichloroethylene	ug/l	6	P	ND	ND	ND	ND	ND	ND	ND	ND	ND	ND
trans-1,2-Dichloroethylene	ug/l	10	P	ND	ND ND	ND	ND ND	ND ND	ND ND	ND	ND	ND ND	ND ND
Chloroform (Trichloromethane) Carbon Tetrachloride	ug/l ug/l	0.5	P	ND ND	ND ND	ND ND	ND ND	ND ND	ND ND	ND ND	ND ND	ND ND	ND ND
1,1-Dichloroethane	ug/l	5	P	ND	ND ND	ND ND	ND ND	ND	ND	ND	ND ND	ND ND	ND
1,2-Dichloroethane	ug/l	0.5	P	ND	ND	ND	ND	ND	ND	ND	ND	ND	ND
Fluorotrichloromethane-Freon11	ug/l	150	P	ND	ND	ND	ND	ND	ND	ND	ND	ND	ND
Freon 113	ug/l	1200	P	ND	ND	ND	ND	ND	ND	ND	ND	ND	ND
Isopropylbenzene	ug/l	770	N	ND	ND ND	ND ND	ND ND	ND	ND ND	ND	ND ND	0.5	ND
Dichlorodifluoromethane m,p-Xylenes	ug/l ug/l	1000 1750	N P	ND ND	ND ND	ND ND	ND ND	ND ND	ND ND	ND ND	ND ND	ND ND	ND ND
Methylene Chloride	ug/l	5	P	ND ND	ND ND	ND ND	ND ND	ND ND	ND ND	ND ND	ND ND	ND ND	ND ND
Toluene	ug/l	150	P	ND	ND	ND	ND	ND	ND	ND	ND	ND	ND
Ethyl benzene	ug/l	300	P	ND	ND	ND	ND	ND	ND	ND	ND	ND	ND
Benzene	ug/l	1	P	ND	ND	ND	ND	ND	ND	ND	ND	ND	ND
MTBE	ug/l	13	P	ND	ND	ND	ND	ND	ND	ND	ND	2.3	4.1
Perchlorate MCI : Maximum Contaminant	ug/l	6	P	ND	ND	ND ND	ND Primary MCI	ND (g) g 1	rv MCL (N):	ND	ND ND	ND	ND

Page 19 of 19

						1 a	ge 19 01 19						
Constituents									gton #2			1	
	Units	MCL	Type	03/01/11	ne 1 08/23/11	Zo: 03/01/11	ne 2 08/23/11	Zo 03/01/11	ne 3 08/23/11	03/01/11	ne 4 08/23/11	Zor 03/01/11	08/23/11
General Minerals		Ĭ		03/01/11	00/23/11	03/01/11	00/23/11	03/01/11	00/23/11	03/01/11	00/23/11	03/01/11	00/23/11
Total Dissolved Solid (TDS)	mg/l	1000	S	500	530	1500	1500	390	460	810	820	4900	4800
Cation Sum Anion Sum	meq/l meq/l			8.9 8.8	8.5 8.6	24 26	24 26	7.4	7.9 7.8	15 14	14 14	84 87	84 85
Iron, Total, ICAP	mg/l	0.30	S	0.079	0.074	0.063	0.062	ND	0.024	ND	ND	ND	ND
Manganese, Total, ICAP/MS	ug/l	50	S	3.1	3.7	9.9	11	9.7	10	8.2	9.3	70	54
Turbidity	NTU	5	S	1	0.35	0.92	0.35	0.13	0.076	4.5	0.57	0.51	0.13
Alkalinity	mg/l			370	350	500	490	160	160	280	270	180	170
Boron	mg/l	1	N	0.65	0.64	1.7	1.8	0.16	0.17	0.63	0.62	0.53	0.58
Bicarbonate as HCO3,calculated	mg/l			450	420	610	590	190	200	340	330	210	210
Calcium, Total, ICAP Carbonate as CO3, Calculated	mg/l			3.2 8.4	3 11	30 2.8	29 7.6	28 ND	33 2.2	35 ND	33 3.2	290 ND	290 ND
Hardness (Total, as CaCO3)	mg/l mg/l			18	17	160	160	110	130	150	140	1300	1300
Chloride	mg/l	500	S	46	55	550	570	150	160	300	290	2700	2600
Fluoride	mg/l	2	P	0.98	0.93	0.36	0.37	0.23	0.21	0.73	0.69	0.19	0.19
Hydroxide as OH, Calculated	mg/l				ND		ND		ND		ND		ND
Langelier Index - 25 degree	None			0.17	0.26	0.66	1.1	0.3	0.6	0.57	0.77	0.85	1.5
Magnesium, Total, ICAP	None			2.4	2.3	22	22	11	12	16	15	130	140
Mercury	ug/l	2	P	ND	ND	ND	ND	ND	ND	ND	ND	ND	ND
Nitrate-N by IC	mg/l	10	P P	ND ND	ND ND	ND ND	ND ND	ND	ND ND	ND ND	ND ND	ND ND	ND ND
Nitrite, Nitrogen by IC Potassium, Total, ICAP	mg/l mg/l	1	Р	ND 5	ND 4.9	ND 12	ND 12	ND 5.3	ND 5.6	ND 7.1	ND 6.5	ND 22	ND 20
Sodium, Total, ICAP	mg/l mg/l			190	180	480	480	110	120	260	240	1300	1300
Sulfate	mg/l	500	S	ND	ND	ND	ND	ND	ND	6	1	390	400
Surfactants	mg/l	0.5	S	ND	ND	0.055	ND	ND	ND	ND	ND	ND	ND
Total Nitrate, Nitrite-N, CALC	mg/l	10	P	ND	ND	ND	ND	ND	ND	ND	ND	ND	ND
Total Organic Carbon	mg/l			12	9.4	19	20	2.2	2.6	7	10	1.2	1.5
Carbon Dioxide	mg/l				ND		4.9		ND		3.6		2.5
General Physical Properties				ı	ı	ı	ı	ı		ı			
Apparent Color	ACU	15	S	200	250	100	150	15	15	15	75	100	15
Lab pH	Units TON	3	S	8.5 4	8.6	7.9 <b>4</b>	8.3	8 2	8.2	7.9 <b>40</b>	8.2	7.5	8.1
Odor pH of CaCO3 saturation(25C)	Units	3	3	8.3	8.3	7.2	7.2	7.7	7.6	7.4	7.4	6.6	6.7
pH of CaCO3 saturation(60C)	Units			7.8	7.9	6.7	6.8	7.3	7.2	6.9	7	6.2	6.2
Specific Conductance	umho/cm	1600	S	850	840	2700	2600	820	840	1600	1400	8900	8600
Metals													
Aluminum, Total, ICAP/MS	ug/l	1000	P	ND	ND	ND	ND	ND	ND	ND	ND	ND	ND
Antimony, Total, ICAP/MS	ug/l	6	P	ND	ND	ND	ND	ND	ND	ND	ND	ND	ND
Arsenic, Total, ICAP/MS	ug/l	10	P	ND	ND	ND	1.2	ND	ND	ND	ND	4.3	5.2
Barium, Total, ICAP/MS	ug/l	1000	P	4	4.3	48 ND	50	13	12 ND	27 ND	26	73	56
Beryllium, Total, ICAP/MS	ug/l	5	P P	ND ND	ND ND	ND ND	ND ND	ND ND	ND ND	ND ND	ND ND	ND ND	ND ND
Cadmium, Total, ICAP/MS Copper, Total, ICAP/MS	ug/l ug/l	1300	P	ND ND	4.5	ND ND	ND ND	ND ND	ND ND	ND ND	ND ND	ND ND	ND ND
Chromium, Total, ICAP/MS	ug/l	50	P	1.3	1.7	ND	ND	ND	ND	ND	ND	ND ND	6.8
Hexavalent Chromium	ug/l				0.021		0.027		ND		0.065		ND
Lead, Total, ICAP/MS	ug/l	15	P	ND	ND	ND	ND	ND	ND	ND	ND	ND	ND
Nickel, Total, ICAP/MS	ug/l	100	P	ND	ND	ND	ND	ND	ND	ND	ND	10	ND
Selenium, Total, ICAP/MS	ug/l	50	P	ND	ND	16	13	ND	ND	5.5	ND	34	ND
Silver, Total, ICAP/MS	ug/l	100	S	ND	ND	ND	ND	ND	ND	ND	ND	ND	ND
Thallium, Total, ICAP/MS	ug/l	2	P	ND	ND	ND	ND	ND	ND	ND	ND	ND	ND
Zinc, Total, ICAP/MS Volatile Organic Compounds	ug/l	5000	S	ND	ND	ND	ND	ND	ND	ND	ND	ND	ND
Trichloroethylene (TCE)	ug/l	5	P	ND	ND	ND	ND	ND	ND	ND	ND	ND	ND
Tetrachloroethylene (PCE)	ug/l	5	P	ND	ND	ND	ND	ND	ND	ND	ND	ND	ND
1,1-Dichloroethylene	ug/l	6	P	ND	ND	ND	ND	ND	ND	ND	ND	ND	ND
cis-1,2-Dichloroethylene	ug/l	6	P	ND	ND	ND	ND	ND	ND	ND	ND	ND	ND
trans-1,2-Dichloroethylene	ug/l	10	P	ND	ND	ND	ND	ND	ND	ND	ND	ND	ND
Chloroform (Trichloromethane) Carbon Tetrachloride	ug/l ug/l	0.5	P	ND ND	ND ND	ND ND	ND ND	ND ND	ND ND	ND ND	ND ND	ND ND	ND ND
1,1-Dichloroethane	ug/l	5	P	ND ND	ND ND	ND ND	ND ND	ND	ND	ND	ND	ND ND	ND
1,2-Dichloroethane	ug/l	0.5	P	ND	ND	ND	ND	ND	ND	ND	ND	ND	ND
Fluorotrichloromethane-Freon11	ug/l	150	P	ND	ND	ND	ND	ND	ND	ND	ND	ND	ND
Freon 113	ug/l	1200	P	ND	ND	ND	ND	ND	ND	ND	ND	ND	ND
Isopropylbenzene	ug/l	770	N	ND	ND	ND	ND	ND	ND	ND	ND	ND	ND
Dichlorodifluoromethane	ug/l	1750	N P	ND ND	ND ND	ND ND	ND ND	ND ND	ND ND	ND ND	ND ND	ND ND	ND ND
m,p-Xylenes Methylene Chloride	ug/l ug/l	1750 5	P	ND ND	ND ND	ND ND	ND ND	ND ND	ND ND	ND ND	ND ND	ND ND	ND ND
Toluene Chloride	ug/l	150	P	ND	ND	ND	ND	ND	ND	ND	ND	ND ND	ND
Ethyl benzene	ug/l	300	P	ND	ND	ND	ND	ND	ND	ND	ND	ND	ND
Benzene	ug/l	1	P	ND	ND	ND	ND	ND	ND	ND	ND	ND	ND
MTBE	ug/l	13	P	ND	ND	ND	ND	ND	ND	ND	ND	ND	ND
Perchlorate	ug/l	6	P	ND	ND	ND	ND	ND (g) g	ND	ND	ND ND	ND	ND
MCI · Maximum Contaminant	t faval l	hold w	مايام أنا	adiantas annan	tration aroada	MCI (D), I	Primary MCI	(C). C	ry MCI (N)	Mindiffication I	1 (NID), N	Int Datastad	

#### TABLE 3.3 QUALITY OF REPLENISHMENT WATER

Page 1 of 2

			IMPORT	TED WA	TER			REC	YCLED '	WATER			LOCAL WATER
		Regulatory	Treated Colorado River & State Project Water <sup>A</sup>	Untreated Colorado River Water <sup>B</sup>	Untreated State Project Water <sup>C</sup>	West Basin MWD WRP <sup>D</sup>	Terminal Island Treatment Plant <sup>E</sup>	WRD Vander Lans WRP <sup>F</sup>	LACSD Pomona WRP <sup>G</sup>	LACSD San Jose Creek East WRP <sup>G</sup>	LACSD San Jose Creek West WRP <sup>G</sup>	LACSD Whittier Narrows WRP <sup>G</sup>	Stormwater <sup>H</sup>
Constituent	Units	Limit	2010	2010	2010	2010	2010	2010	2010-2011	2010-2011	2010-2011	2010-2011	2010-2011
Arsenic	μg/L	MCL = 10	2.2 / 3.2	2.7	4.0	ND	0.36	ND	0.295	0.347	0.592	0.722	ND
Chloride	mg/L	SMCL = 500	$71^{\mathrm{I}}/68^{\mathrm{I}}$	89 <sup>I</sup>	67 <sup>I</sup>	64 <sup>J</sup>	152 <sup>K</sup>	51.2 <sup>L</sup>	127	138	115	109	46.2
Iron	μg/L	SMCL = 300	ND / ND	120	ND	ND	10.2	ND	29	66	51	25	2,422
Manganese	μg/L	SMCL = 50	ND / ND	ND	ND	ND	4.4	ND	6.17	23.5	25.4	9.38	NA
Nitrate (as N)	mg/L	MCL = 10	ND / 0.6	ND	0.6	0.6 <sup>J</sup>	0.91	1.29 <sup>L</sup>	6.58	4.46	9.47	6.46	1.76
Perchlorate	μg/L	MCL = 6	ND / ND	1.2	ND	ND	ND	ND	NA	NA	NA	NA	NA
Tetrachloroethylene (PCE)	μg/L	MCL = 5	ND / ND	ND	NA	ND	ND	ND	ND	ND	ND	ND	NA
Trichloroethylene (TCE)	μg/L	MCL = 5	ND / ND	ND	NA	ND	ND	ND	ND	ND	ND	ND	NA
Total Dissolved Solids (TDS)	mg/L	SMCL = 1,000	401 <sup>I</sup> / 292 <sup>I</sup>	592 <sup>I</sup>	282 <sup>I</sup>	356 <sup>J</sup>	426 <sup>K</sup>	291 <sup>L</sup>	546	601	539	558	54
Total Organic Carbon (TOC)	mg/L	None	2.1 / 1.5	2.75 <sup>I</sup>	2.23 <sup>I</sup>	0.21	0.53	0.44	6.43	5.88	5.00	5.41	10.8
Alkalinity	mg/L	None	85 <sup>I</sup> / 86 <sup>I</sup>	125 <sup>I</sup>	83 <sup>I</sup>	56.5	NA	NA	167	166	142	158	68
Boron	μg/L	NL = 1,000	120 / 210	130	210	200 <sup>J</sup>	548 <sup>K</sup>	214 <sup>L</sup>	250	300	330	250	NA
Chromium, Total	μg/L	MCL = 50	ND / ND	ND	ND	0.5	0.56	ND	0.83	0.74	0.83	1.0	ND
Chromium VI	μg/L	None	0.08 / 0.52	ND	0.50	NA	NA	NA	0.02	0.008	0.01	0.04	ND
Copper, Total	μg/L	SMCL = 1,000	ND / ND	ND	ND	1.9	1.2	ND	5.47	3.00	5.69	5	ND
1,4-Dioxane	ug/L	NL = 1	NA	NA	NA	ND	0.1	ND	1.0	1.7	1.7	1.5	NA
Hardness	mg/L	None	178 <sup>I</sup> / 117 <sup>I</sup>	283 <sup>I</sup>	118 <sup>I</sup>	33.8	130	2.7	202	214	185	192	130
Lead, Total	μg/L	AL = 15	ND / ND	ND	ND	ND	0.16	ND	0.37	0.14	ND	0.32	4.7
Methyl tertiary butyl ether (MTBE)	μg/L	MCL = 5	ND / ND	ND	NA	ND	ND	ND	NA	NA	NA	NA	ND
Nitrite (as N)	mg/L	MCL = 1	ND / ND	ND	NA	ND <sup>J</sup>	ND	0.044 <sup>L</sup>	0.327	0.026	0.009	0.13	ND
n-Nitrosodimethylamne (NDMA)	ng/L	NL = 10	ND / 3	NA	NA	11.1	28	4.9	91	186	195	59	ND
рН	pH Units	None	7.9 / 8.2	8.2	7.8	7.6	7.8	8.12	7.3	7.0	7.0	7.3	6.65
Selenium	μg/L	MCL = 50	ND / ND	ND	ND	ND	1.6	ND	ND	ND	ND	ND	ND
Specific Conductance	μS/cm	SMCL = 1,600	693 <sup>I</sup> / 526 <sup>I</sup>	975 <sup>I</sup>	509 <sup>I</sup>	63.4	593	134	NA	NA	NA	NA	414
Sulfate	mg/L	SMCL = 500	135 <sup>I</sup> / 56 <sup>I</sup>	226 <sup>I</sup>	53 <sup>I</sup>	103 <sup>J</sup>	34 <sup>K</sup>	86 <sup>L</sup>	60.2	91.9	75.4	89.6	65.3
Turbidity	NTU	SMCL = 5	0.05 <sup>I</sup> / 0.03 <sup>I</sup>	1.37 <sup>I</sup>	0.90 <sup>I</sup>	0.05	0.05	0.07	0.65	0.63	0.61	0.59	9.22

See footnotes on following page.

#### TABLE 3.3 QUALITY OF REPLENISHMENT WATER

Page 2 of 2

#### Notes:

A = Used at the seawater intrusion barriers: generally, Weymouth Plant effluent (to the Dominguez Gap and Alamitos Barriers) / Jensen Plant effluent (to the West Coast Barrier)

B = Used at the Montebello Forebay spreading grounds (Lake Mathews)

C = Used at the Montebello Forebay spreading grounds (Castaic Lake)

D = Effluent of treatment plant before blending with treated Colorado River/State Project water; used at the West Coast Basin Barrier

E = Effluent of treatment plant before blending with treated Colorado River/State Project water; used at the Dominguez Gap Barrier

F = Effluent of treatment plant before blending with treated Colorado River/State Project water; used at the Alamitos Barrier

G = Effluent of treatment plant; used at the Montebello Forebay spreading grounds

H = Average of water samples collected from LACDPW San Gabriel River Monitoring Station S14 from October 2010 through February 2011 (4 storm events total)

I = Average concentration for Water Year October 2010 through September 2011

J = Average concentration in blended water (treatment plant effluent and treated Colorado River/State Project water), which is delivered to the West Coast Basin Barrier

K = Average concentration in blended water (treatment plant effluent and treated Colorado River/State Project water), which is delivered to the Dominguez Gap Barrier

L = Average concentration in blended water (treatment plant effluent and treated Colorado River/State Project water); directly used at the Alamitos Barrier

NA = Not Available/Analyzed MCL = Maximum Contaminant Level WRP = Water Reclamation Plant

ND = Not Detected SMCL = Secondary Maximum Contaminant Level

mg/L = milligrams per liter AL = Action Level  $\mu g/L = micrograms per liter$  NL = Notification Level

NTU = Nephelometric Turbidity Units

 $\mu$ S/cm = microSiemen per centimeter or micromho per centimeter ( $\mu$ mho/cm)

#### Sources of Data:

2010 Water Quality Report to MWD Member Agencies (Metropolitan Water District of Southern California, March 2010)

Table D, Monthly Analyses of the District Water Supplies (Metropolitan Water District of Southern California, October 2010 - September 2011)

October 2010 - September 2011 Annual Monitoring Report, Montebello Forebay Groundwater Recharge (County Sanitation Districts of Los Angeles County [LACSD], December 2011)

2010 Annual Report, West Coast Basin Barrier Project, Edward C. Little Water Recycling Facility (West Basin Municipal Water District [West Basin MWD], March 2011)


2010 - 2011 Annual Stormwater Monitoring Final Report, Los Angeles County (Los Angeles County Department of Public Works [LACDPW], August 2011)

2010 Annual Summary Report, Harbor Water Recycling/Dominguez Gap Barrier Project (Los Angeles Department of Water and Power [LADWP], March 2011)

2010 Annual Monitoring Report, Alamitos Barrier Recycled Water Project, Leo J. Vander Lans Water Treatment Facility (Water Replenishment District of Southern California [WRD], April 2011)

#### TABLE 3.4 MAJOR MINERAL WATER QUALITY GROUPS

	CD OVID 4	GD OVID D	GROVER G	OWNED			
MEGMED	GROUP A	GROUP B	GROUP C	OTHER			
NESTED	ZONES	ZONES	ZONES	ZONES			
MONITORING	Generally Calcium Bicarbonate or	Generally Calcium-Sodium-					
WELL LOCATIONS	Calcium Bicarbonate/Sulfate	Bicarbonate or Sodium-	Generally Sodium-	Generally Different Than Groups			
	Dominant	Bicarbonate Dominant	Chloride Dominant	A, B, and C			
CENTRAL BASIN							
Bell #1	2, 3, 4, 5, 6	1					
Bell Gardens #1	1, 2, 3, 4, 5, 6						
Cerritos #1	4, 5, 6	1, 2, 3					
Cerritos #2	1, 2, 3, 4, 5, 6						
Commerce #1	3, 4, 5, 6		1	2			
Compton #1	2, 3, 4, 5	1					
Compton #2	2, 3, 4, 5	1					
Downey #1	1, 2, 3, 4, 5, 6						
Huntington Park #1	1, 2, 3, 4						
Inglewood #2		1, 2, 3					
Lakewood #1	2, 3, 4, 5, 6	1					
La Mirada #1	4, 5	1, 2, 3					
Long Beach #1	4	1, 2, 3, 5		6			
Long Beach #2	4, 5, 6	1, 2, 3					
Long Beach #6	6	1, 2, 3, 4, 5					
Los Angeles #1	1, 2, 3, 4, 5						
Los Angeles #2	2, 3, 4						
Los Angeles #3	2, 3, 4, 5, 6	1					
Montebello #1	3, 4, 5	2		1			
Norwalk #1	4, 5	1, 2, 3					
Norwalk #2	3, 4, 5, 6	1, 2					
Rio Hondo #1	1, 2, 3, 4, 5, 6,						
Pico #1	2, 3, 4	1					
Pico #2	1, 2, 3, 4, 5, 6						
Seal Beach #1	6	1, 2, 3, 4, 5		7			
South Gate #1	1, 2, 3, 4, 5						
Willowbrook #1	2, 3, 4	1					
Whittier #1	3, 4, 5		1, 2				
Whittier #2	1, 3, 4, 5, 6	2					
Whittier Narrows #1	3, 4, 5, 6, 7, 8, 9	2	1				
WEST COAST BASIN							
Carson #1	3, 4	1, 2					
Carson #2	1, 2, 3, 4, 5						
Carson #3	5, 6	1, 2, 3, 4					
Chandler #3							
Gardena #1	2, 3	1	4				
Gardena #2	2, 3, 4, 5	1					
Hawthorne #1	5, 6	1, 2, 3, 4					
Inglewood #1	3, 4, 5			1			
Lomita #1	2, 3, 4, 5			1			
Long Beach #3		1, 2, 3	4, 5				
Long Beach #8		1, 2, 3	6	4, 5			
Manhattan Beach #1		3	5,6	7			
PM-3 Madrid	3, 4	1, 2					
PM-4 Mariner	4	1	2	3			
PM-5 Columbia Park	6	1, 2, 3, 4	5				
PM-6 Madrona Marsh	6	2, 4	3, 5	1			
Westchester #1		1, 2, 3, 4, 5					
Wilmington #1			1, 2, 3, 4, 5				
Wilmington #2		1	2, 3, 4, 5				



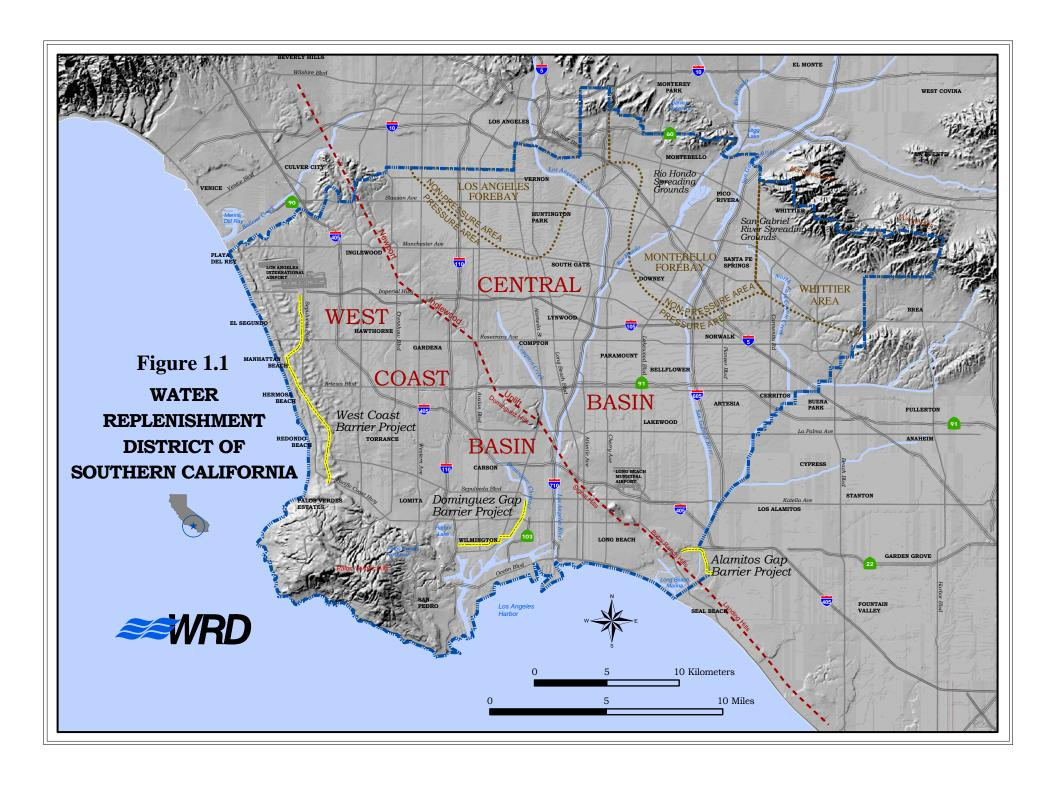
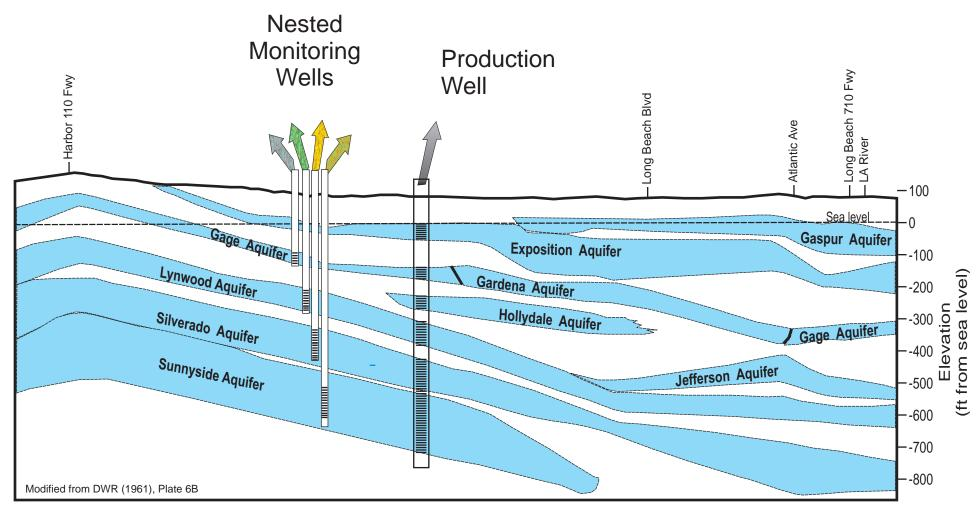
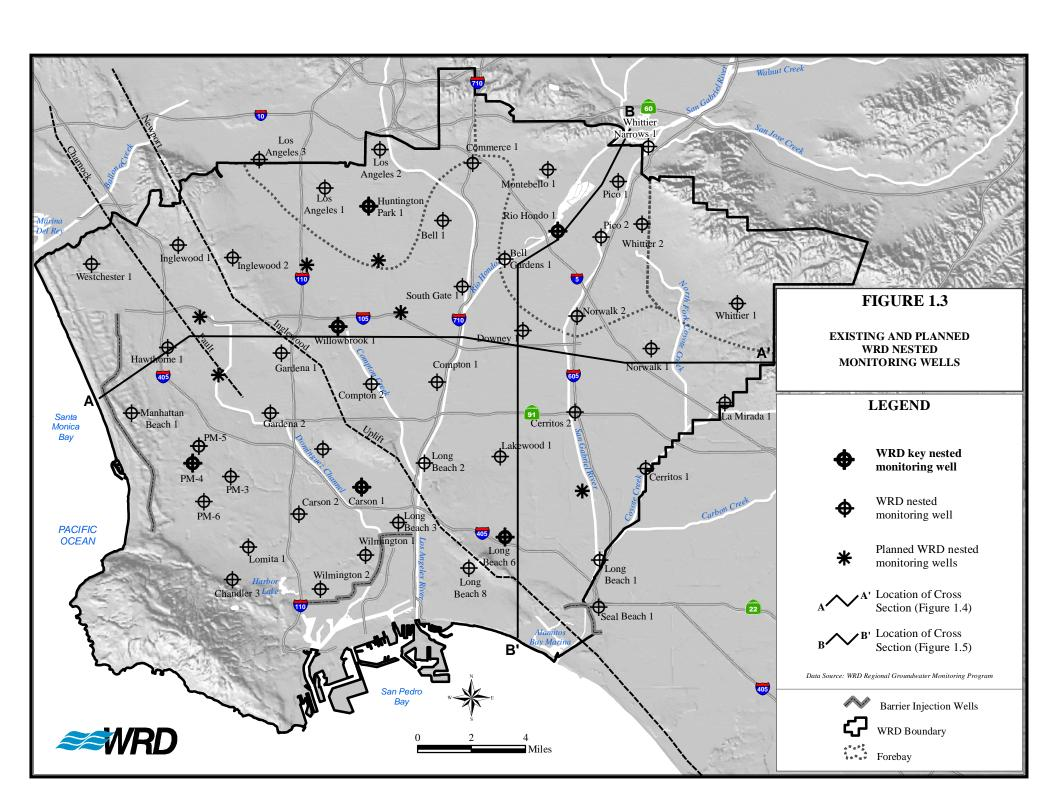
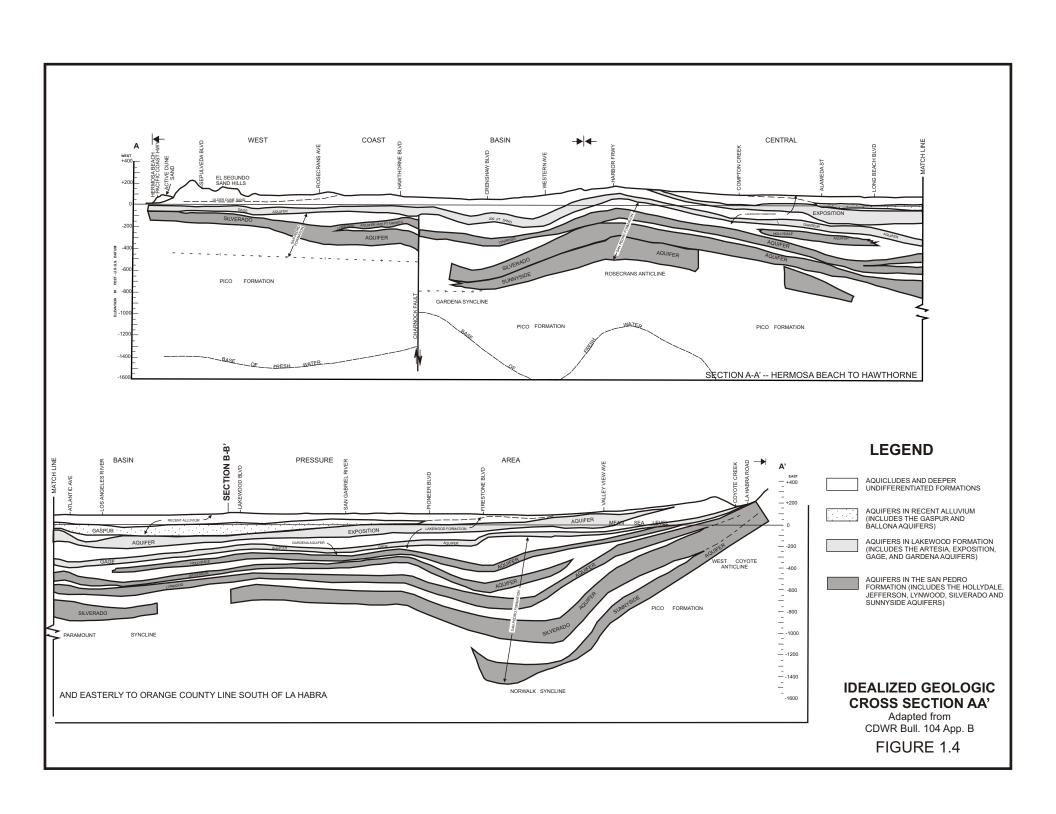


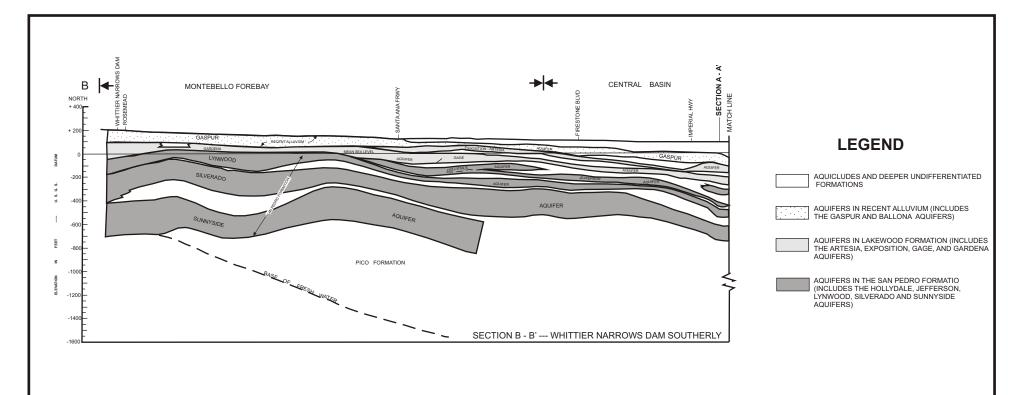
FIGURE 1.2 NESTED WELLS vs. PRODUCTION WELLS FOR AQUIFER-SPECIFIC DATA

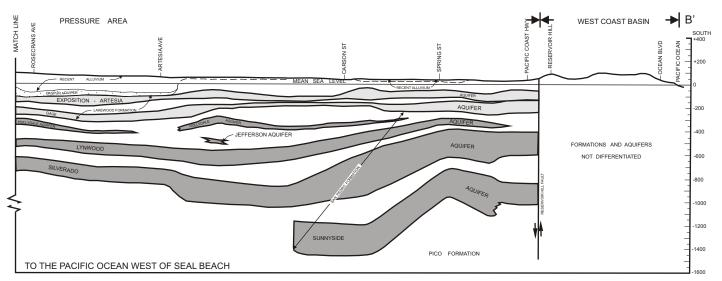


Production wells are typically perforated across multiple aquifers producing an average water quality. Nested monitoring wells are screened in a portion of a specific aquifer, providing water quality and water level information for the specific zone.





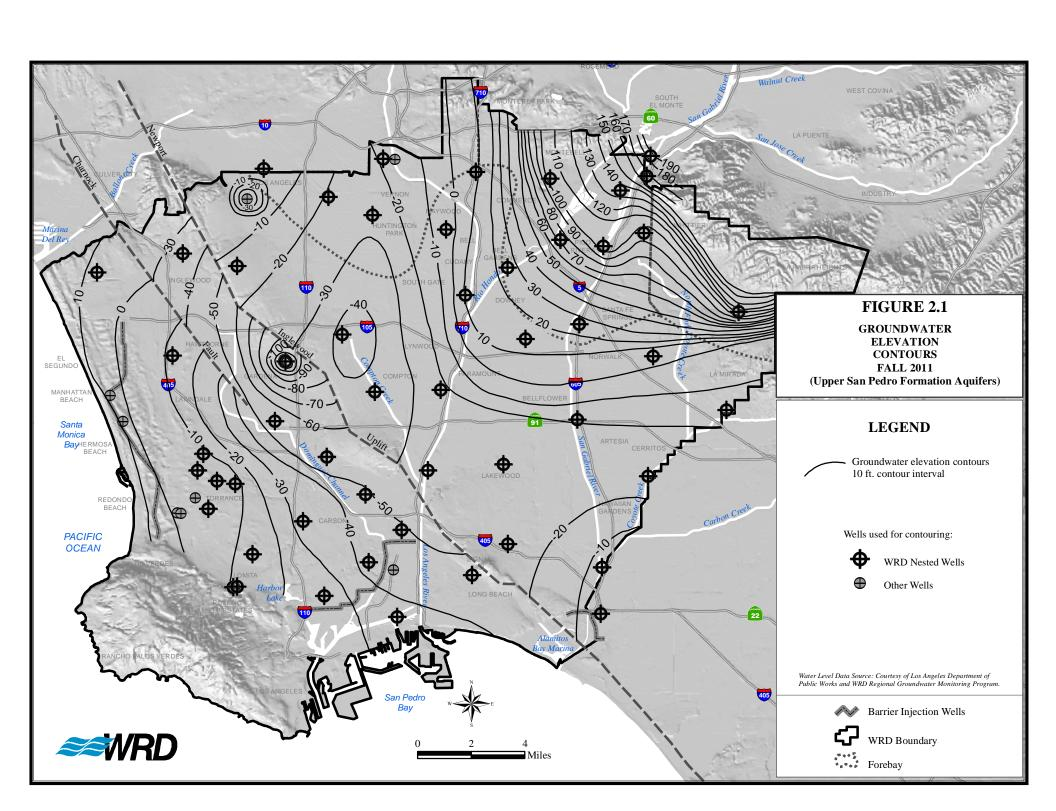




#### IDEALIZED GEOLOGIC CROSS SECTION BB'

Adapted from CDWR Bull. 104 App. B

FIGURE 1.5



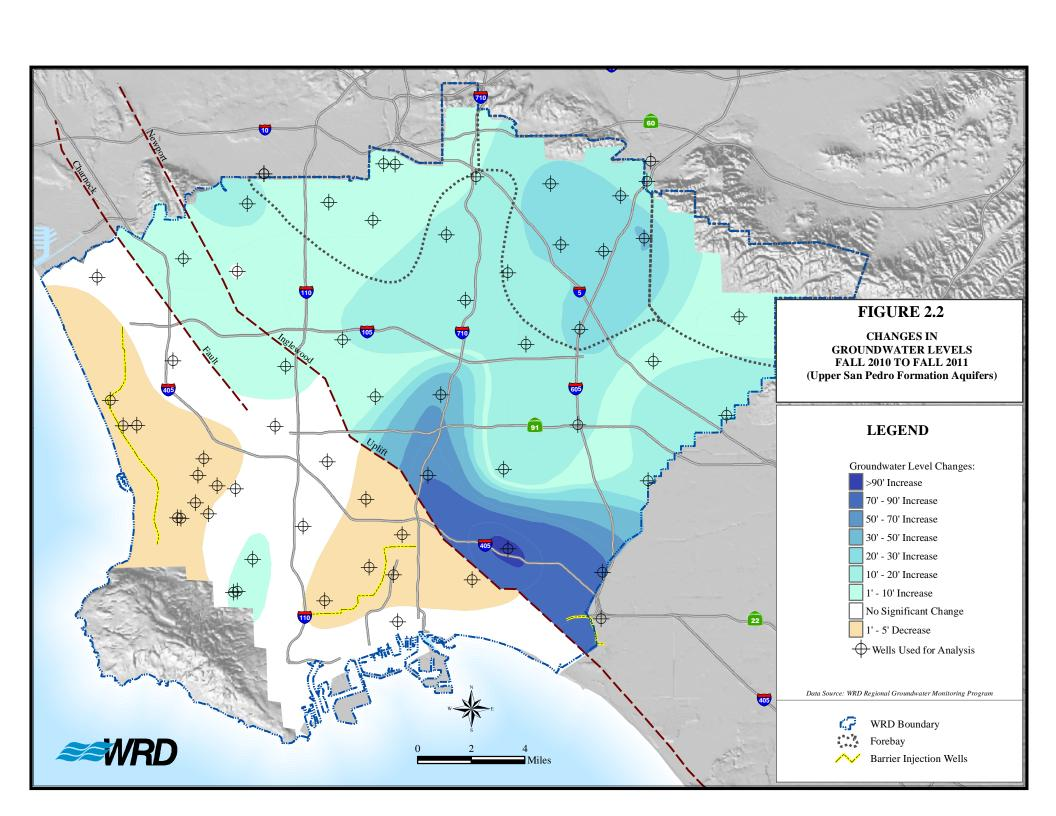


FIGURE 2.3
WATER LEVELS IN WRD KEY NESTED
MONITORING WELL RIO HONDO #1

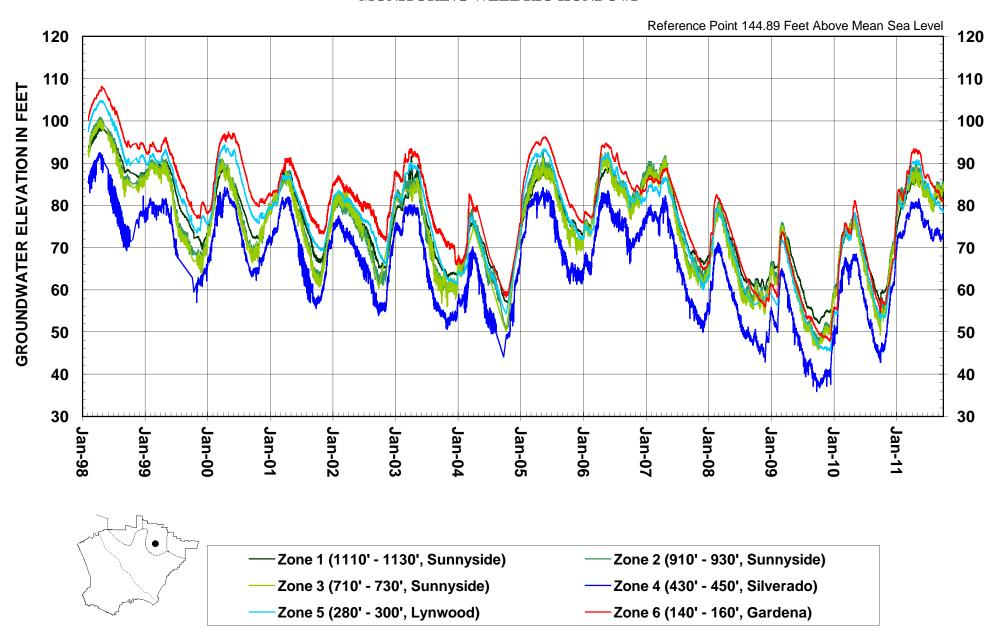


FIGURE 2.4
WATER LEVELS IN WRD KEY NESTED
MONITORING WELL HUNTINGTON PARK #1

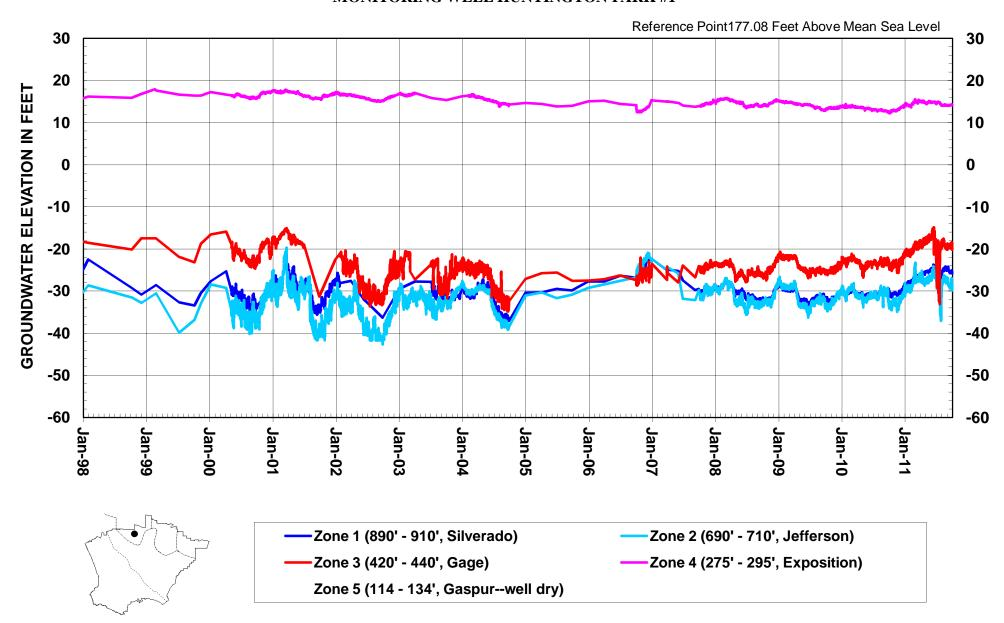


FIGURE 2.5
WATER LEVELS IN WRD KEY NESTED
MONITORING WELL WILLOWBROOK #1

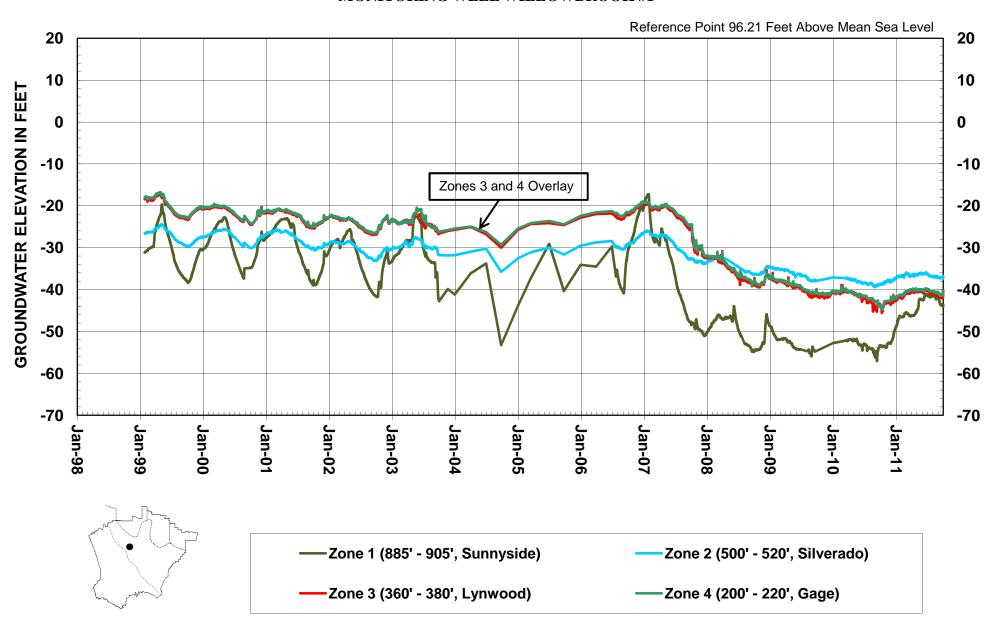


FIGURE 2.6 WATER LEVELS IN WRD KEY NESTED MONITORING WELL LONG BEACH #6

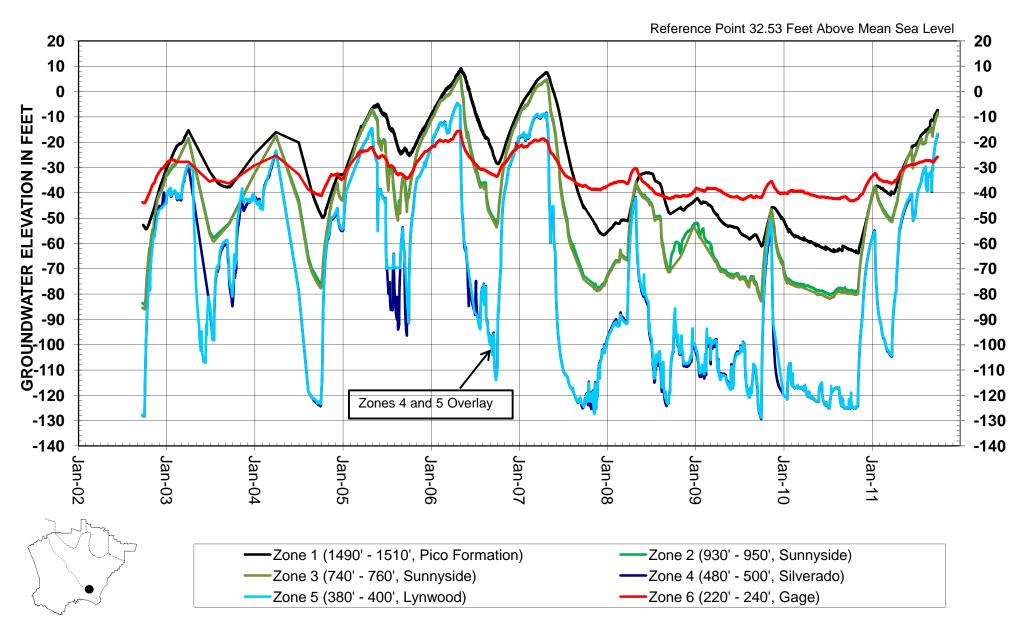


FIGURE 2.7
WATER LEVELS IN WRD KEY NESTED
MONITORING WELL PM-4 MARINER

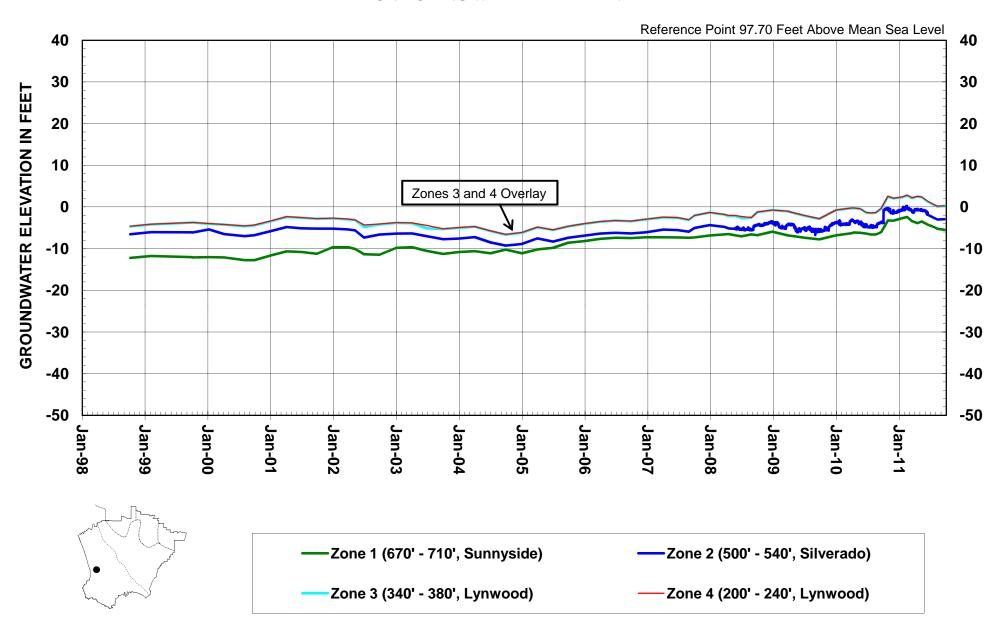
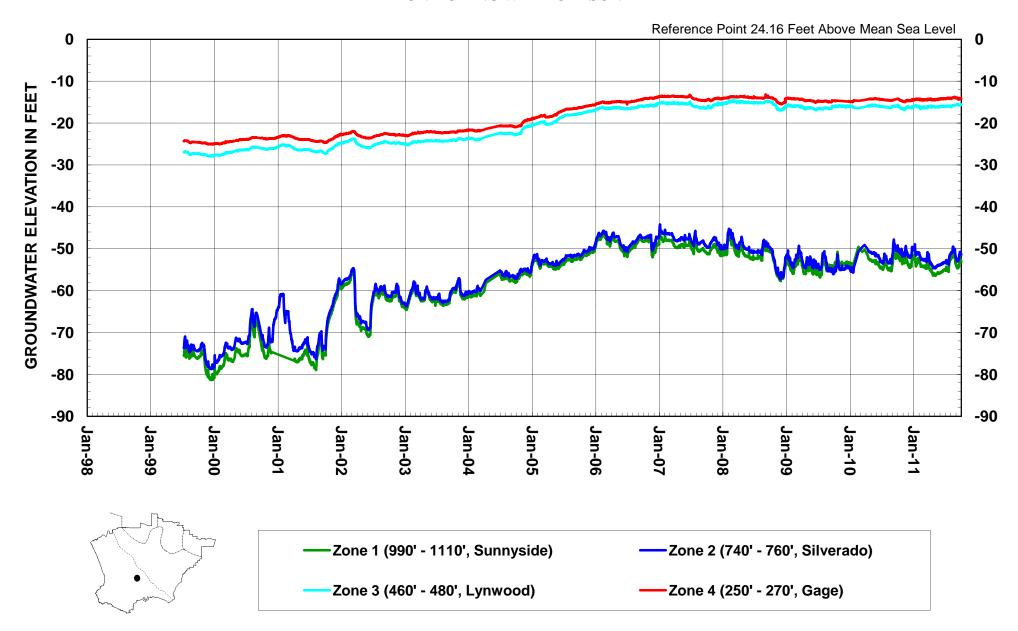
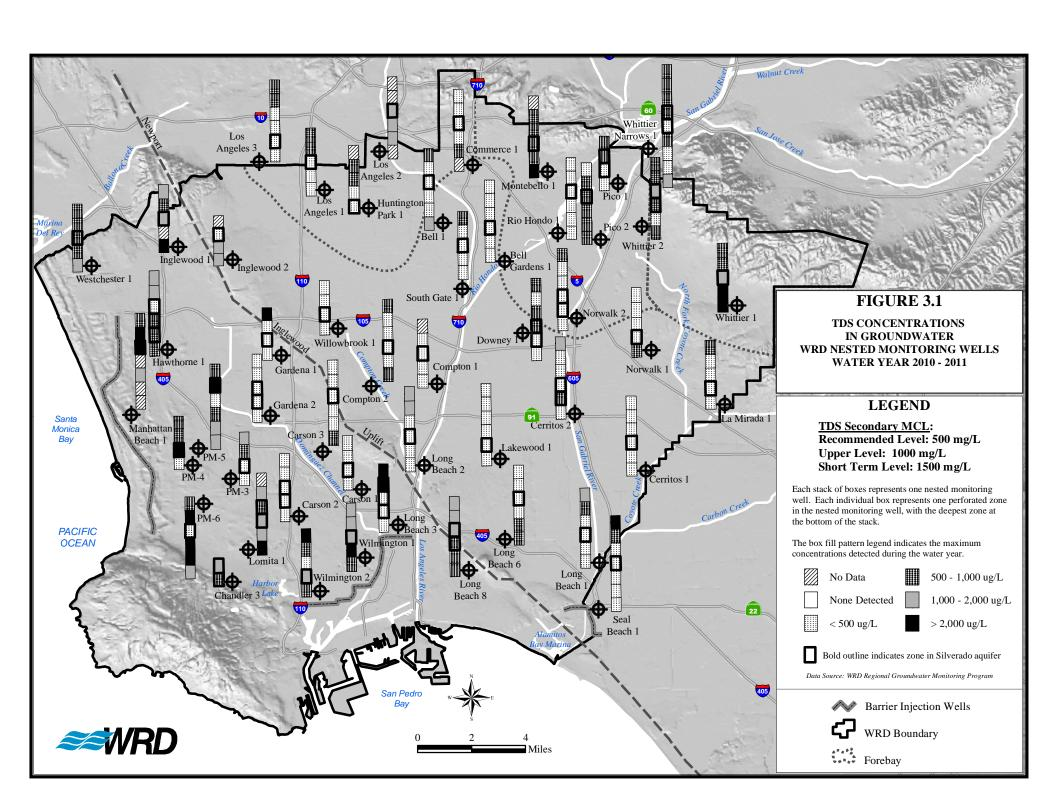


FIGURE 2.8
WATER LEVELS IN WRD KEY NESTED
MONITORING WELL CARSON #1





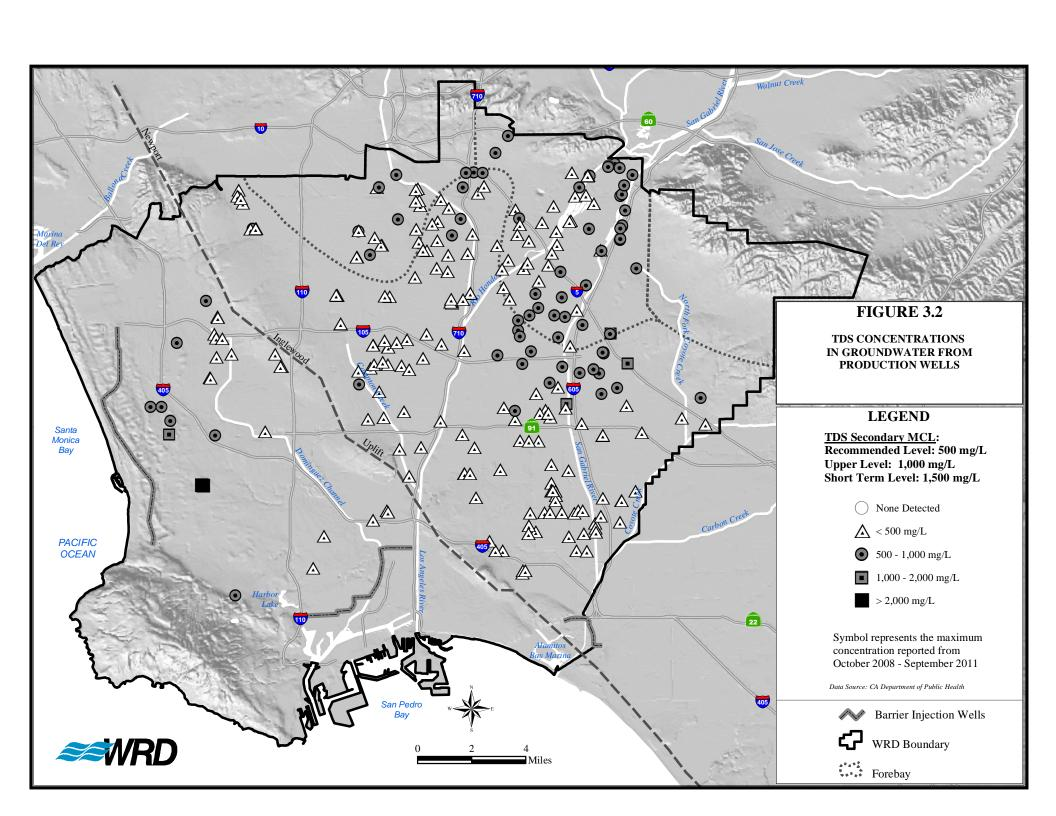
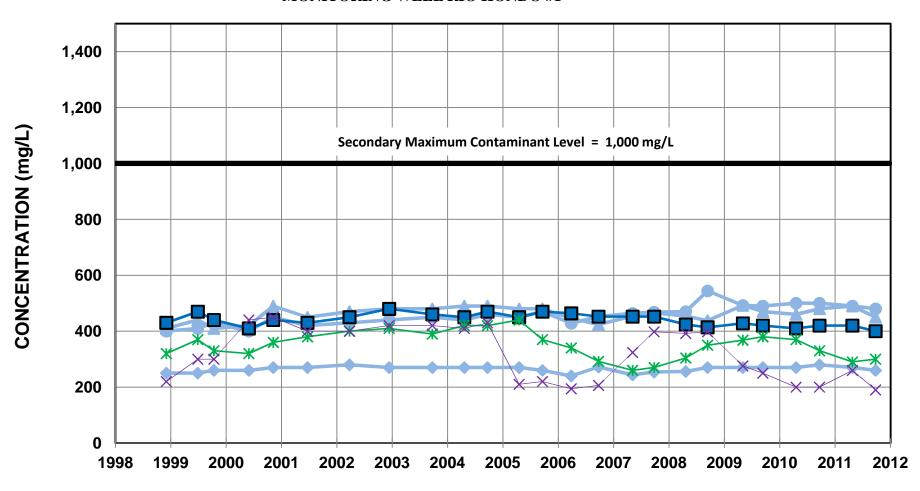
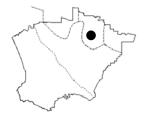


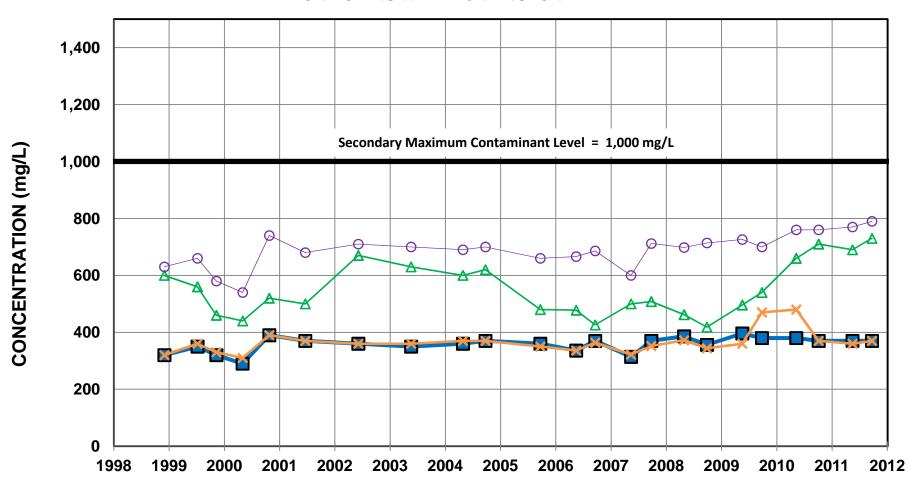
FIGURE 3.3
TDS CONCENTRATIONS IN WRD KEY NESTED
MONITORING WELL RIO HONDO #1





- Zone 1 (1,110' 1,130', Sunnyside) Zone 2 (910' 930', Sunnyside)
- **—**Zone 3 (710' 730', Sunnyside) Zone 4 (430' 450', Silverado)
- **—** Zone 5 (280' 300', Lynwood) Zone 6 (140' 160', Gardena)

FIGURE 3.4
TDS CONCENTRATIONS IN WRD KEY NESTED
MONITORING WELL HUNTINGTON PARK #1

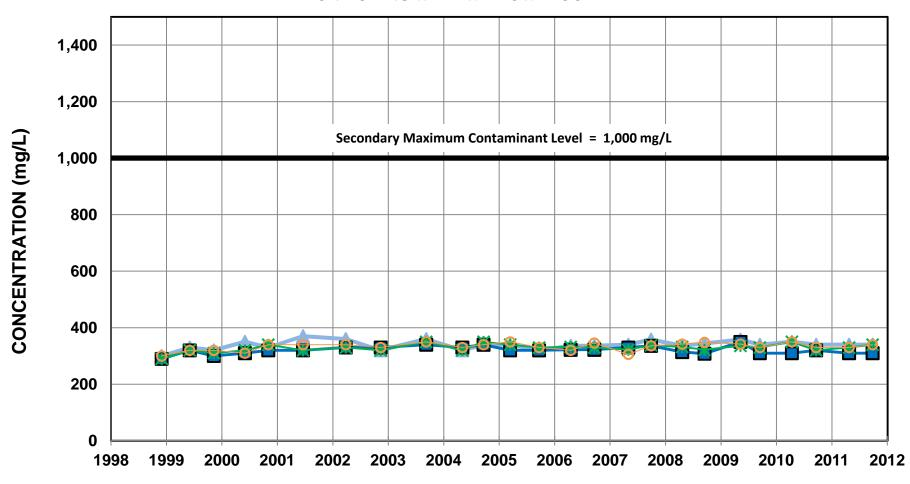




—Zone 1 (890' - 910', Silverado) ——Zone 2 (690' - 710', Jefferson)

——Zone 3 (420' - 440', Gage) ——Zone 4 (275' - 295', Exposition)

FIGURE 3.5
TDS CONCENTRATIONS IN WRD KEY NESTED MONITORING WELL WILLOWBROOK #1



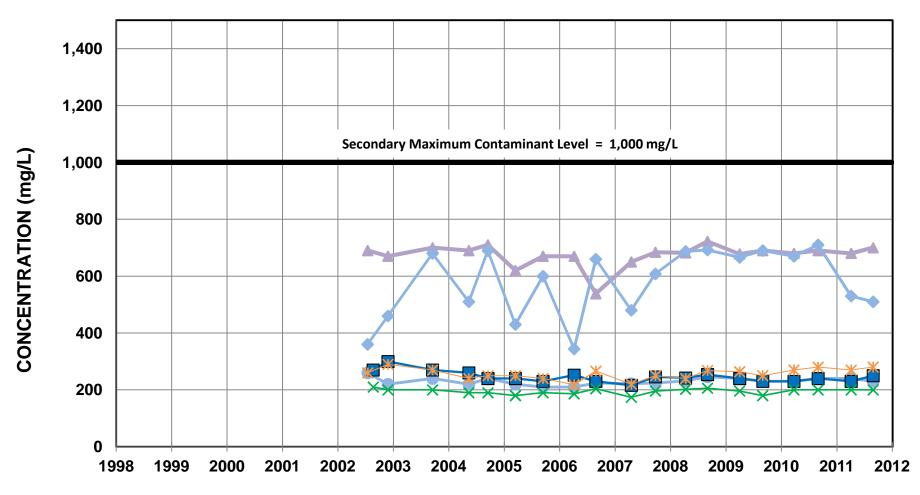


Zone 1 (885' - 905', Sunnyside)

Zone 2 (500' - 520', Silverado)

Zone 4 (200' - 220', Gage)

FIGURE 3.6
TDS CONCENTRATIONS IN WRD KEY NESTED
MONITORING WELL LONG BEACH #6

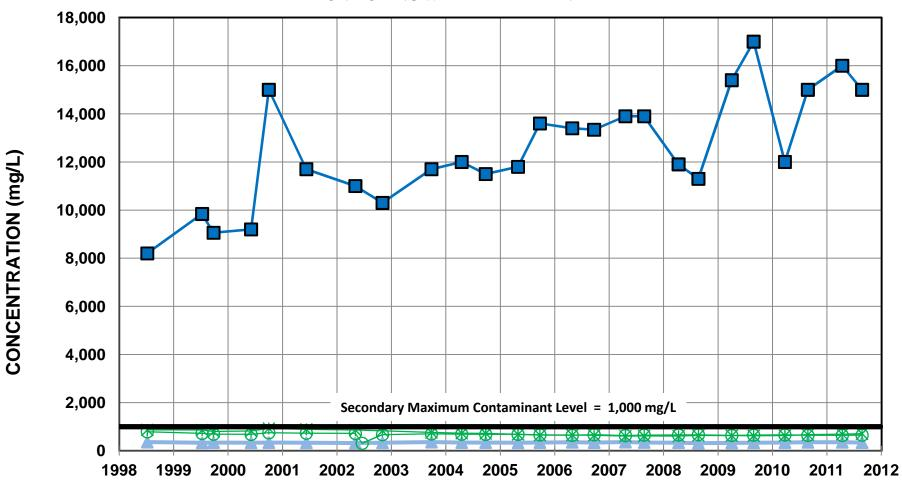


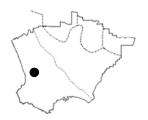


Zone 1 (1,490' - 1,510', Pico Formation) Zone 2 (930' - 950', Sunnyside)

**—**Zone 3 (740' - 760', Sunnyside) —Zone 4 (480' - 500', Silverado)

FIGURE 3.7
TDS CONCENTRATIONS IN WRD KEY NESTED MONITORING WELL PM-4 MARINER

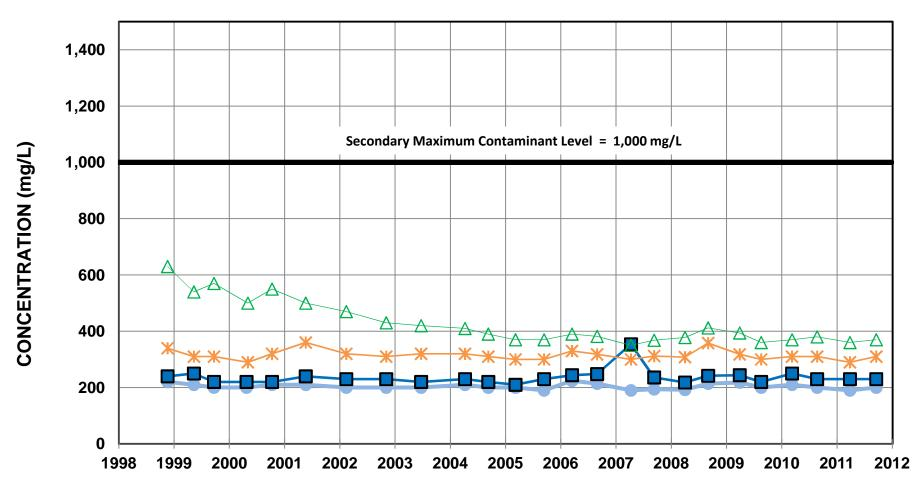




Zone 1 (670' - 710', Sunnyside) —Zone 2 (500' - 540', Silverado)

—**X** Zone 3 (340' - 380', Lynwood) — Zone 4 (200' - 240', Lynwood)

FIGURE 3.8
TDS CONCENTRATIONS IN WRD KEY NESTED
MONITORING WELL CARSON #1

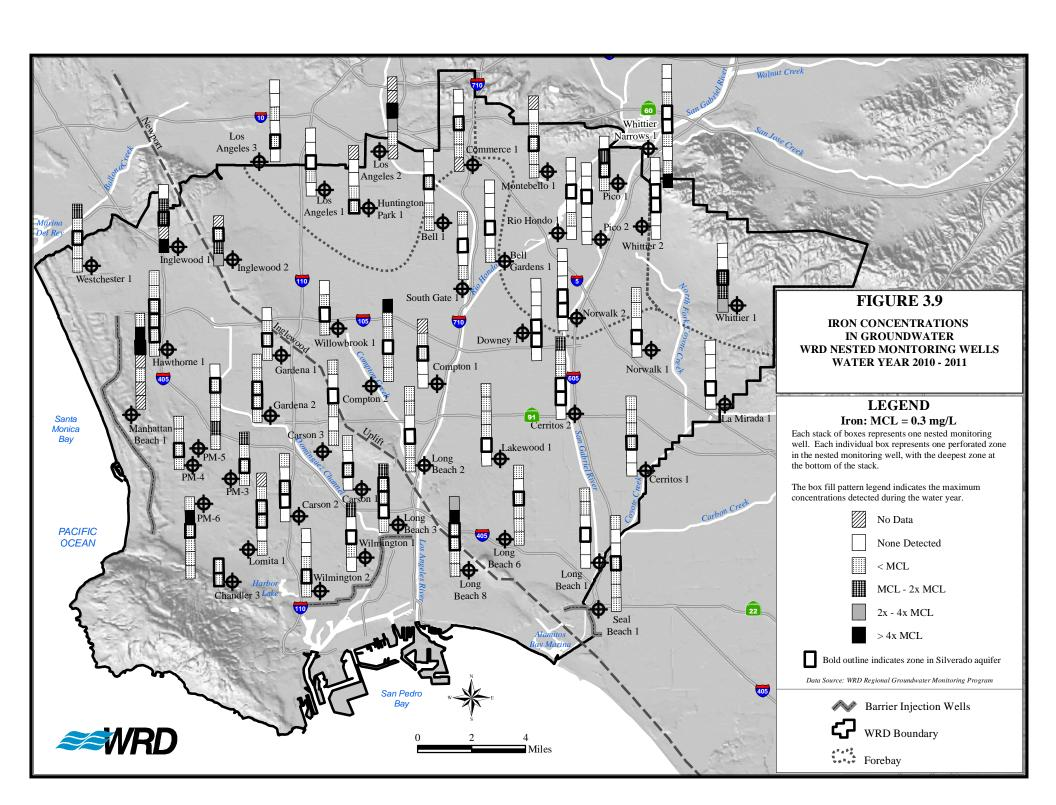


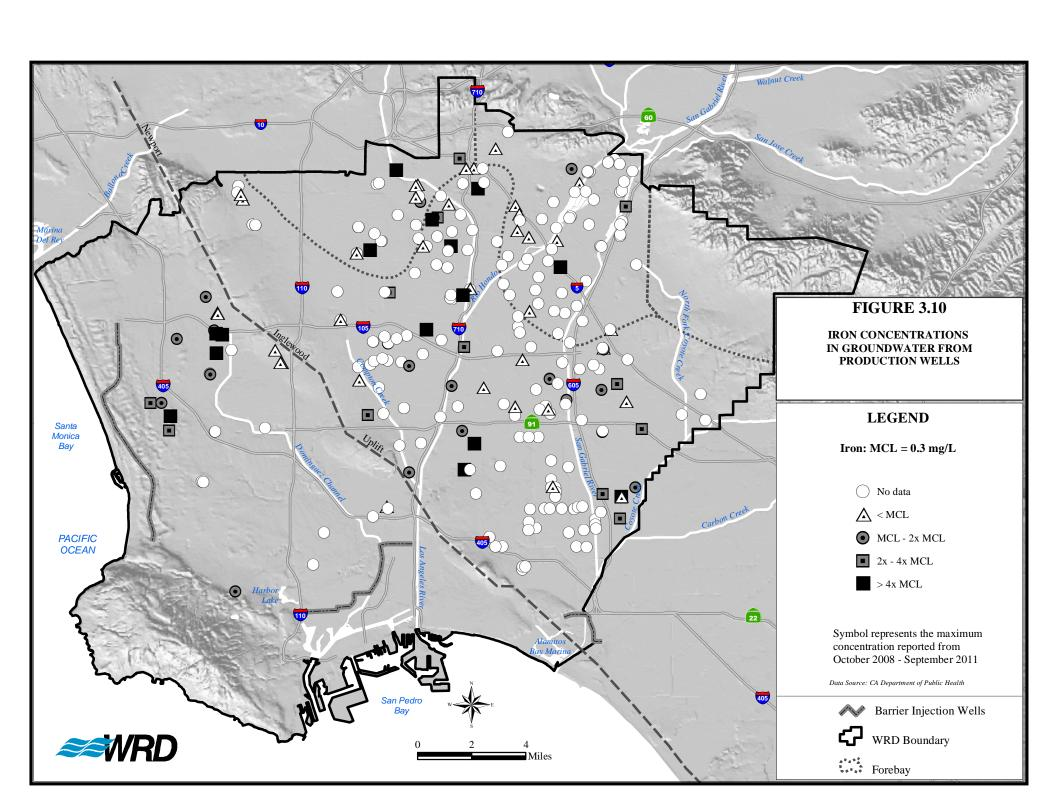


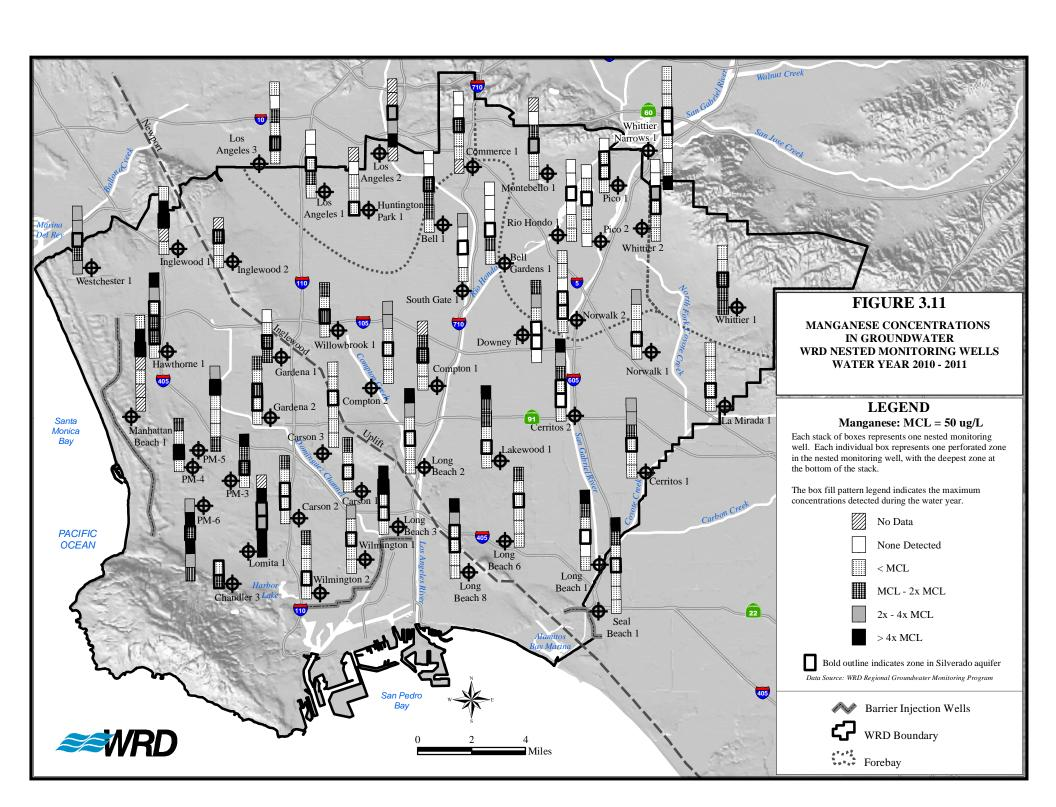
**—**Zone 1 (990' - 1,010', Sunnyside) — Zone 2 (740' - 760', Silverado)

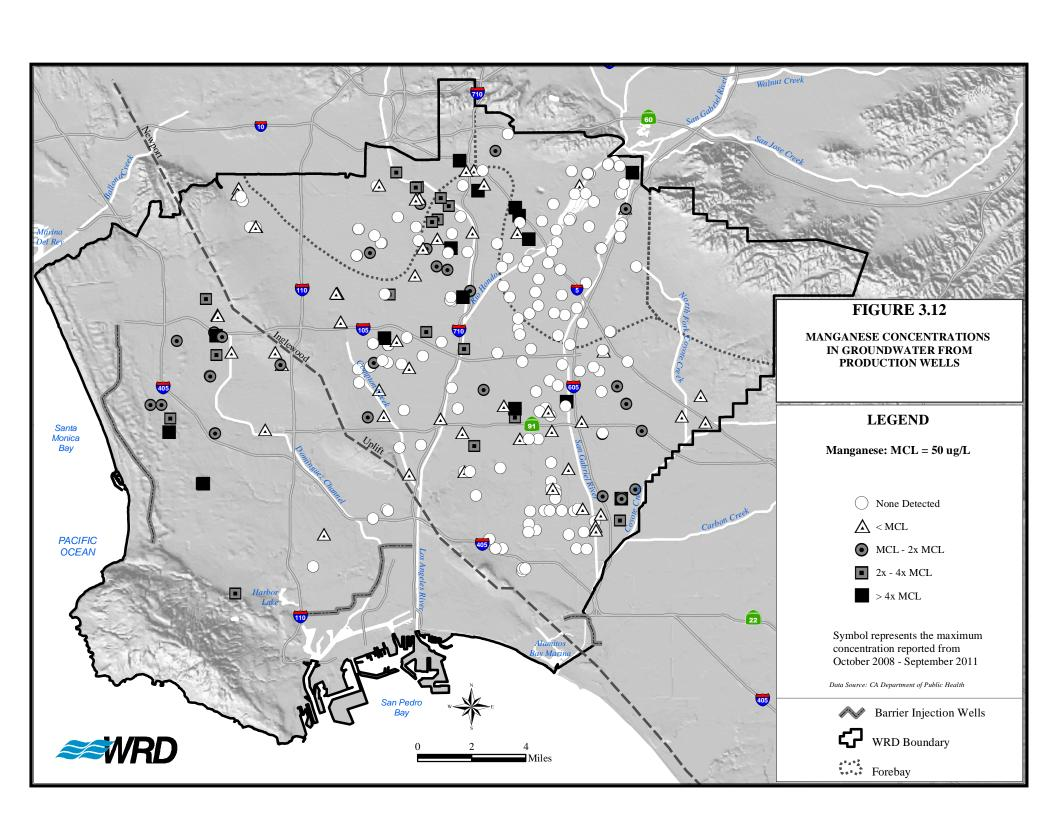
**Zone 3 (460' - 480', Lynwood)** 

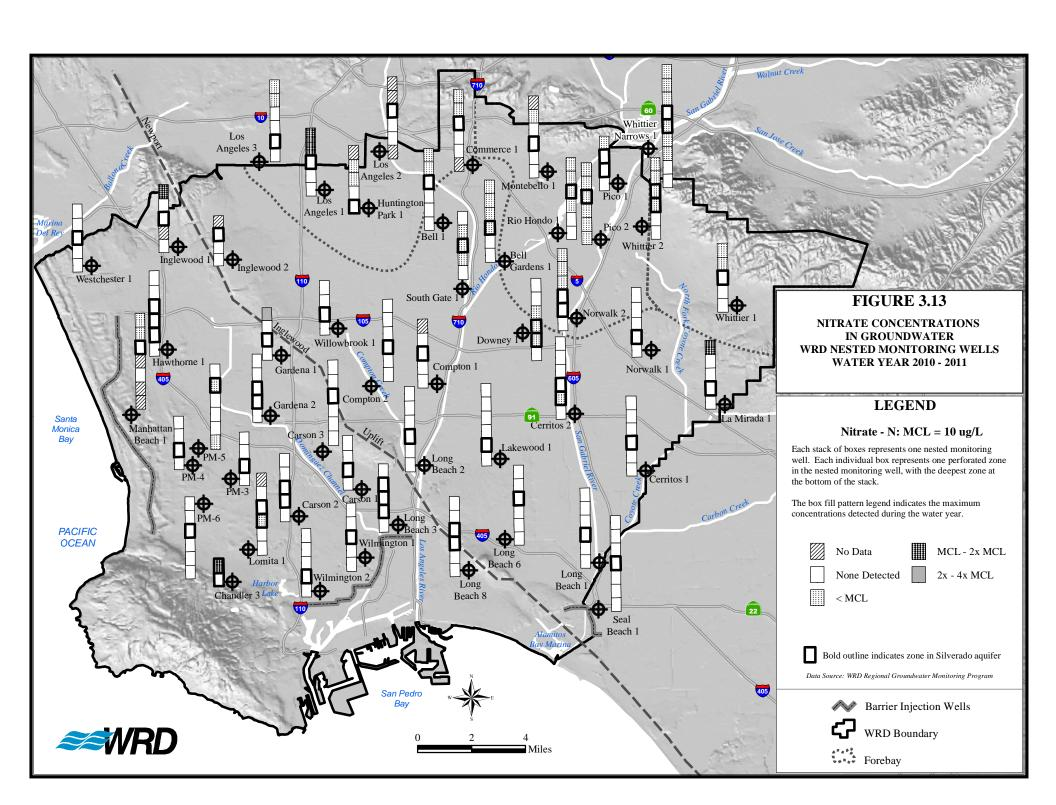
**△** Zone 4 (250' - 270', Gage)

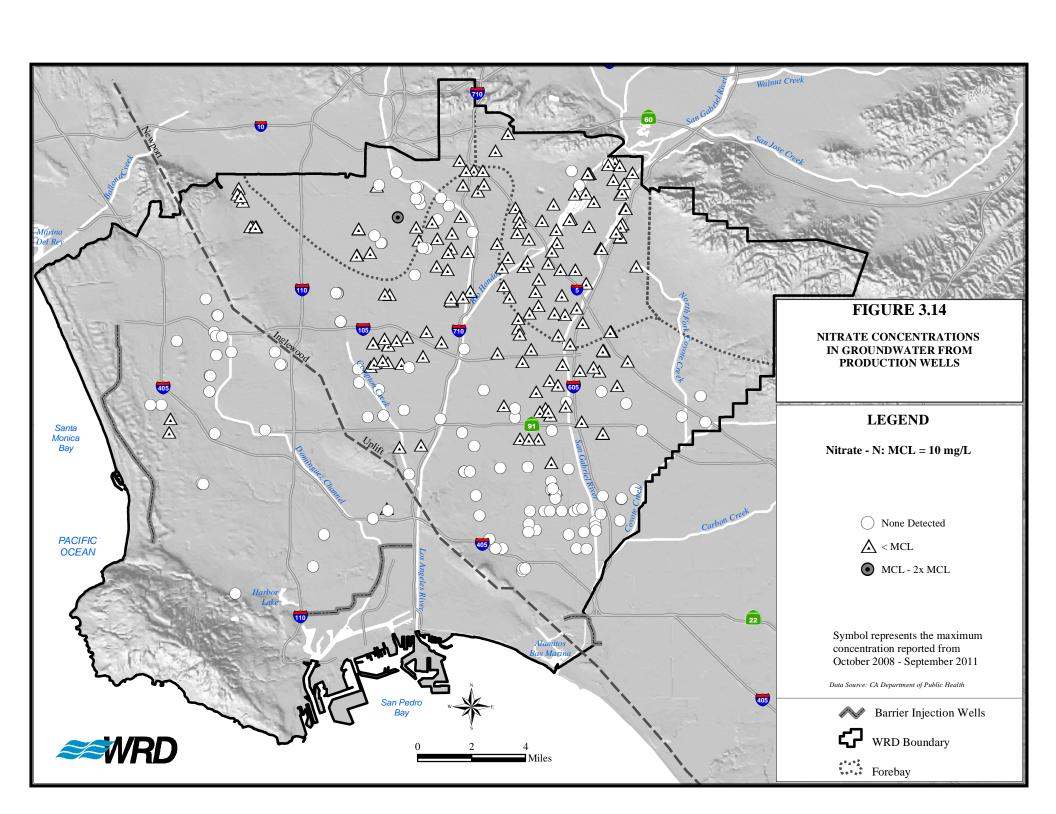


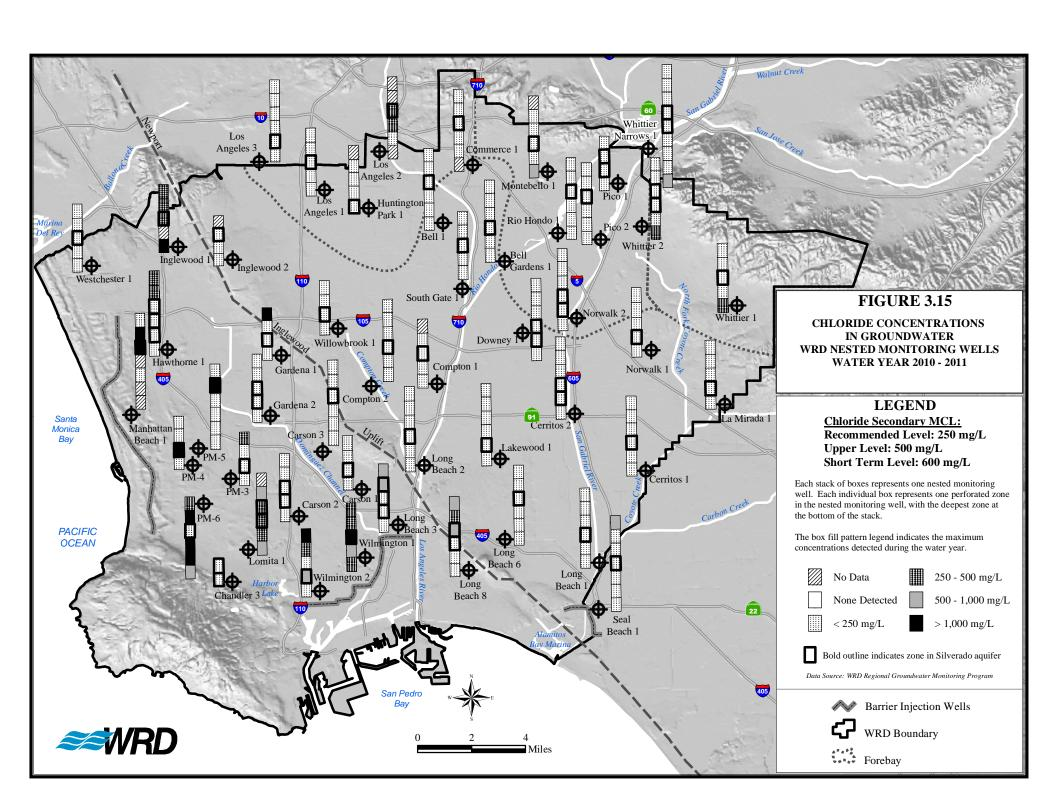


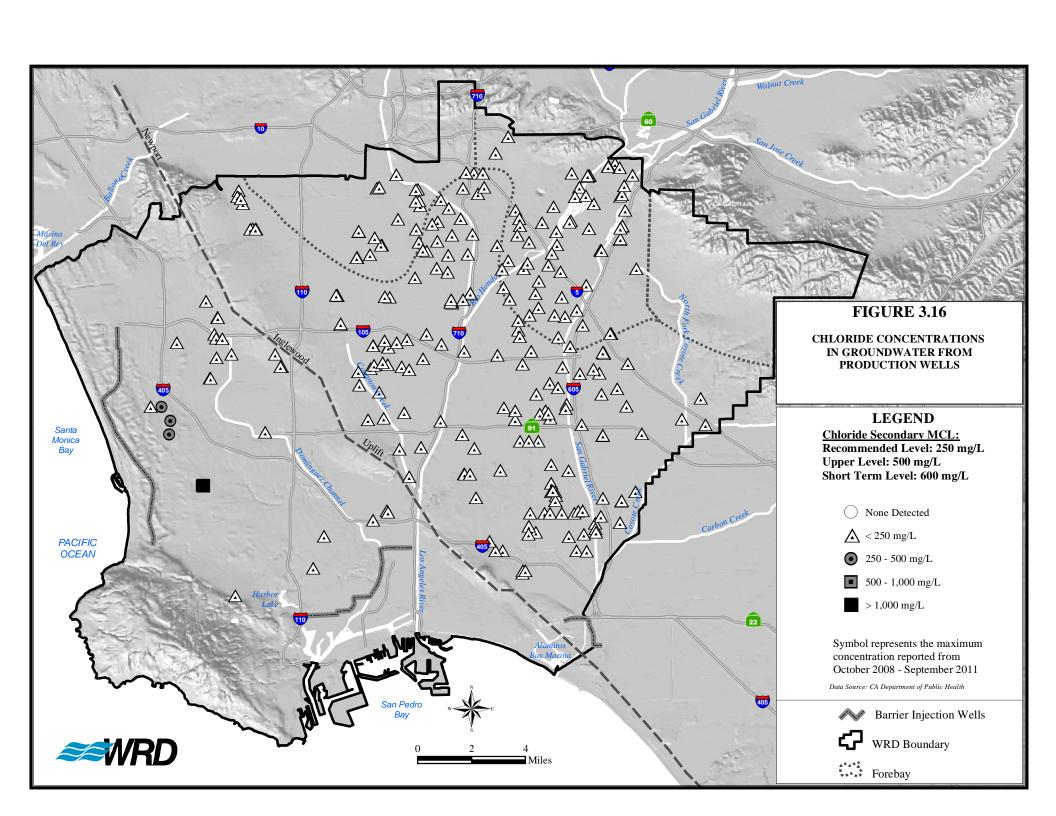


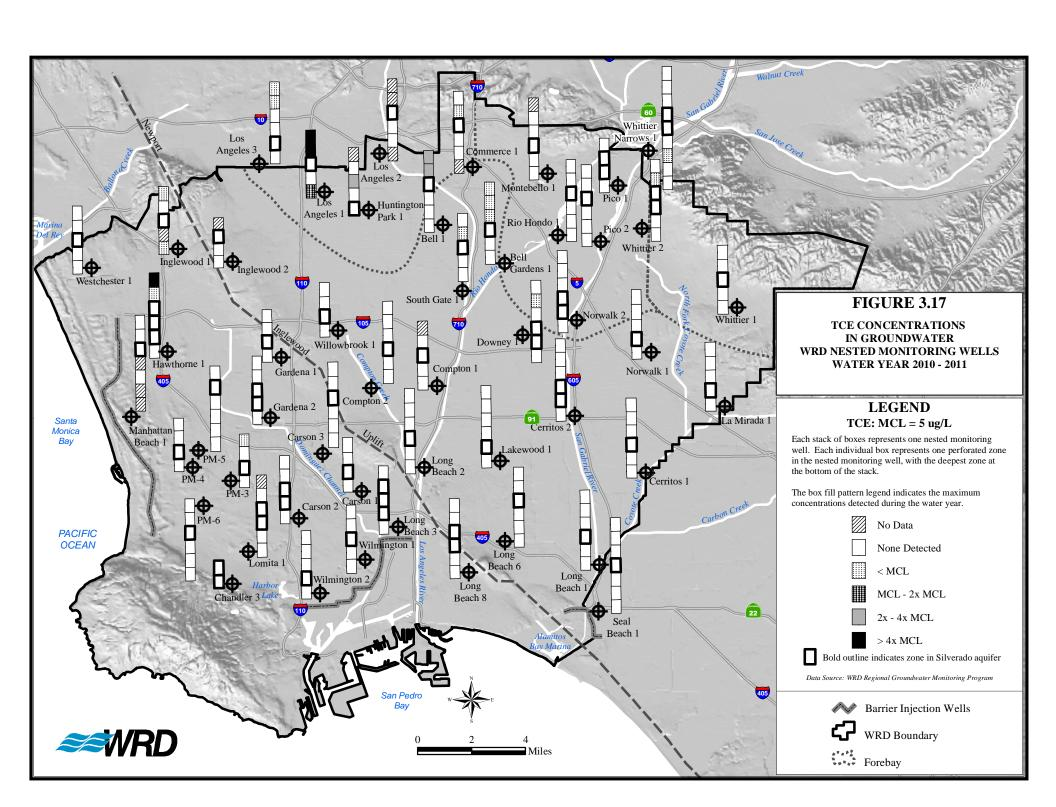


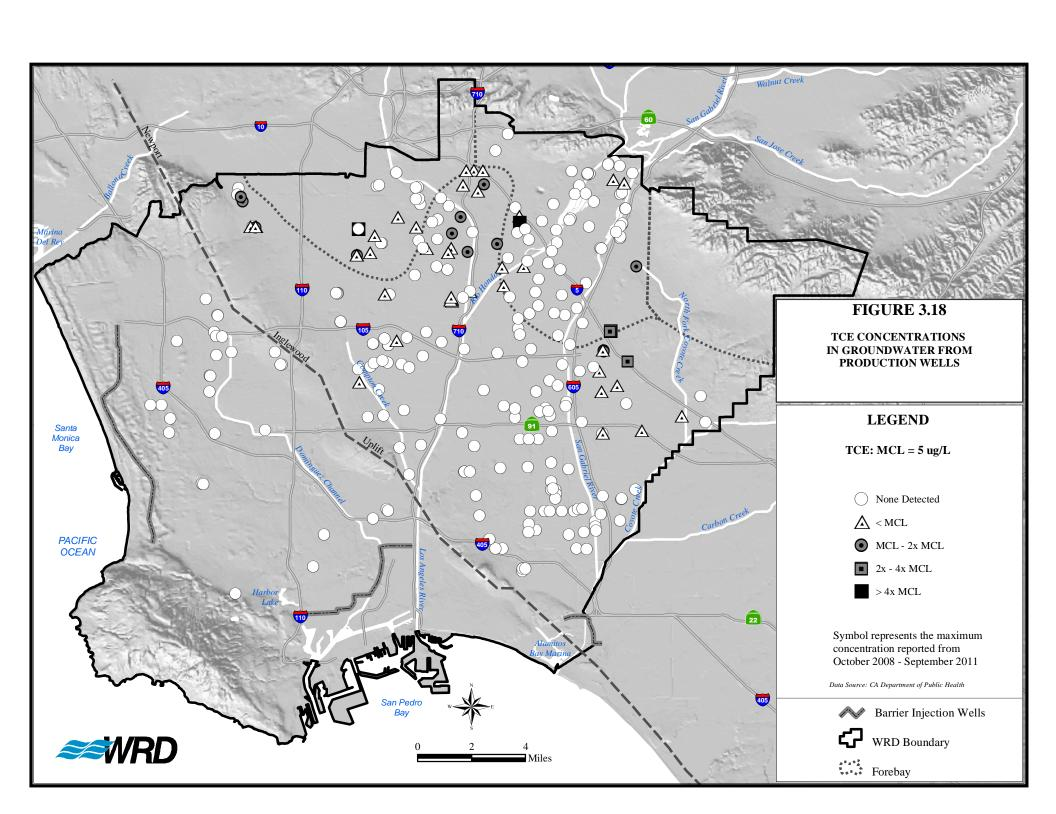


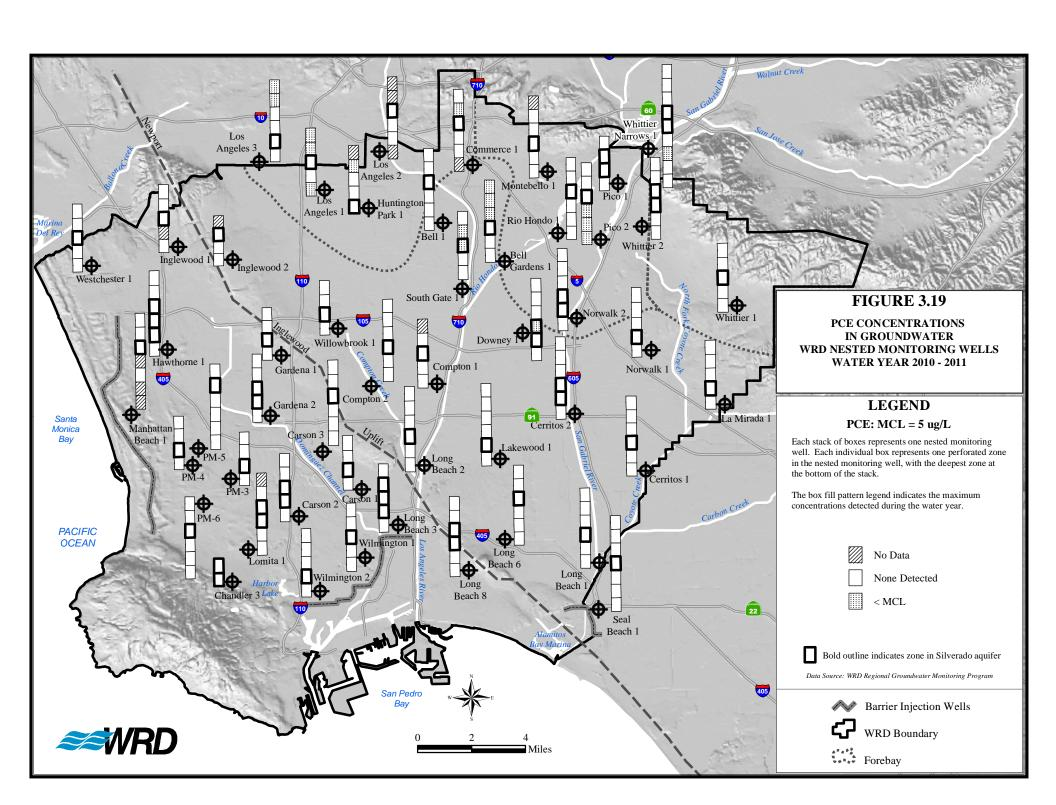


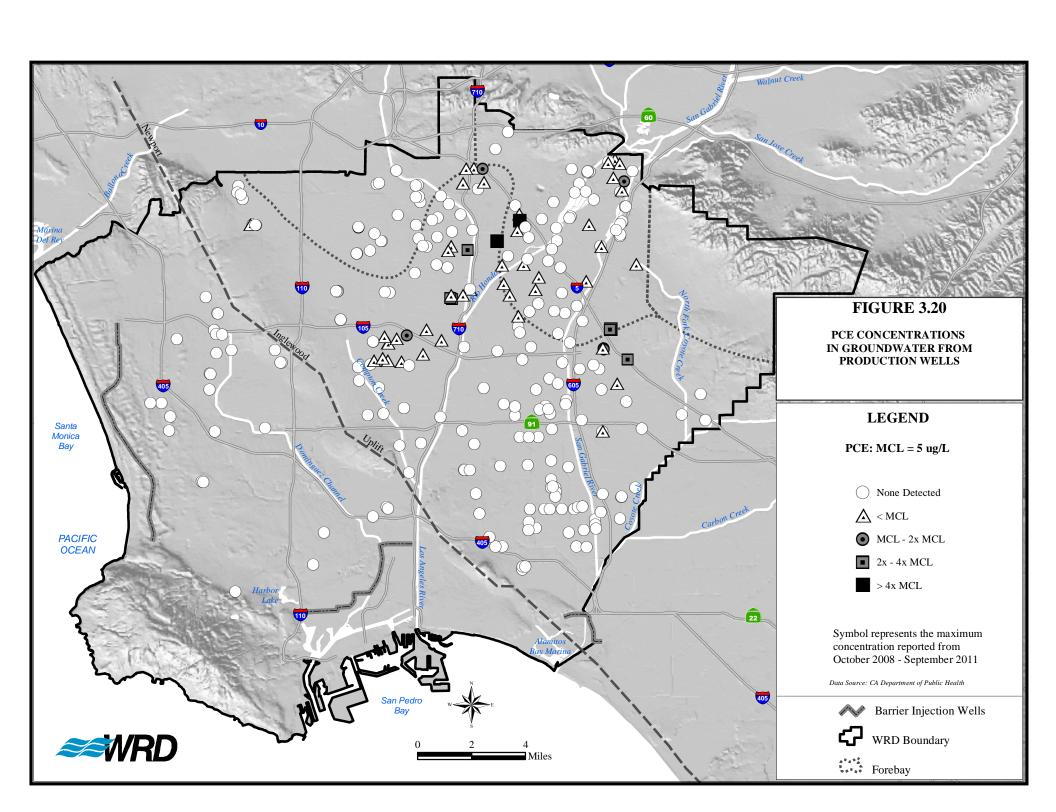


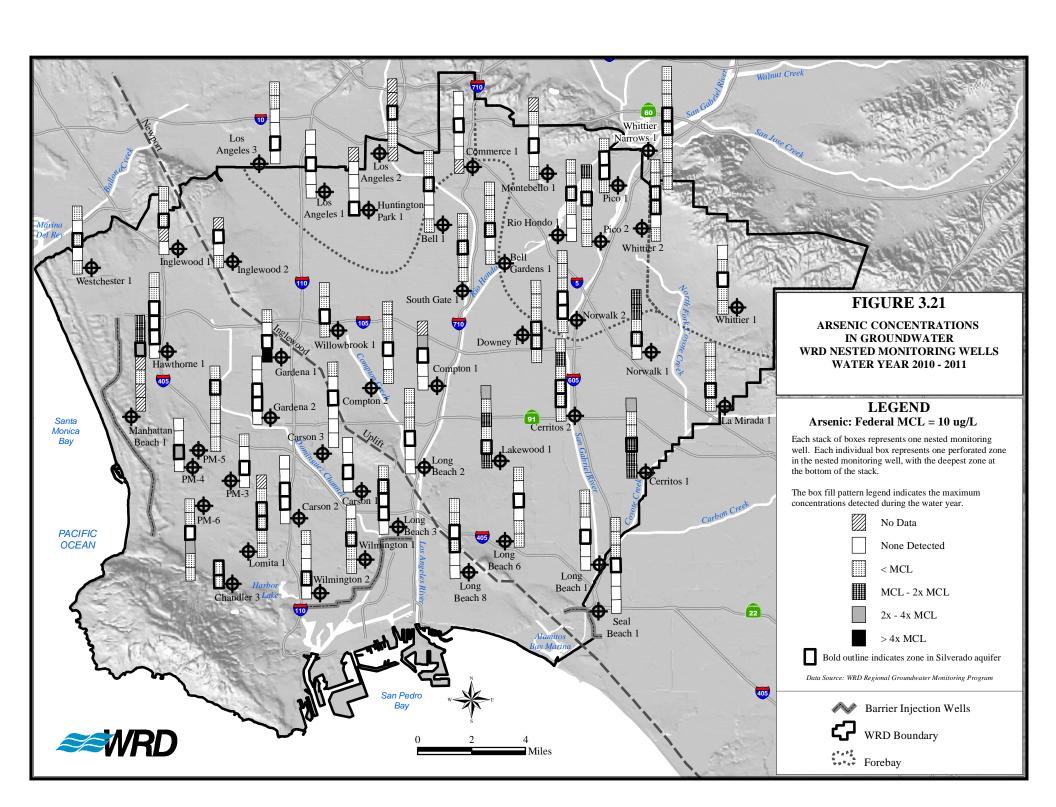


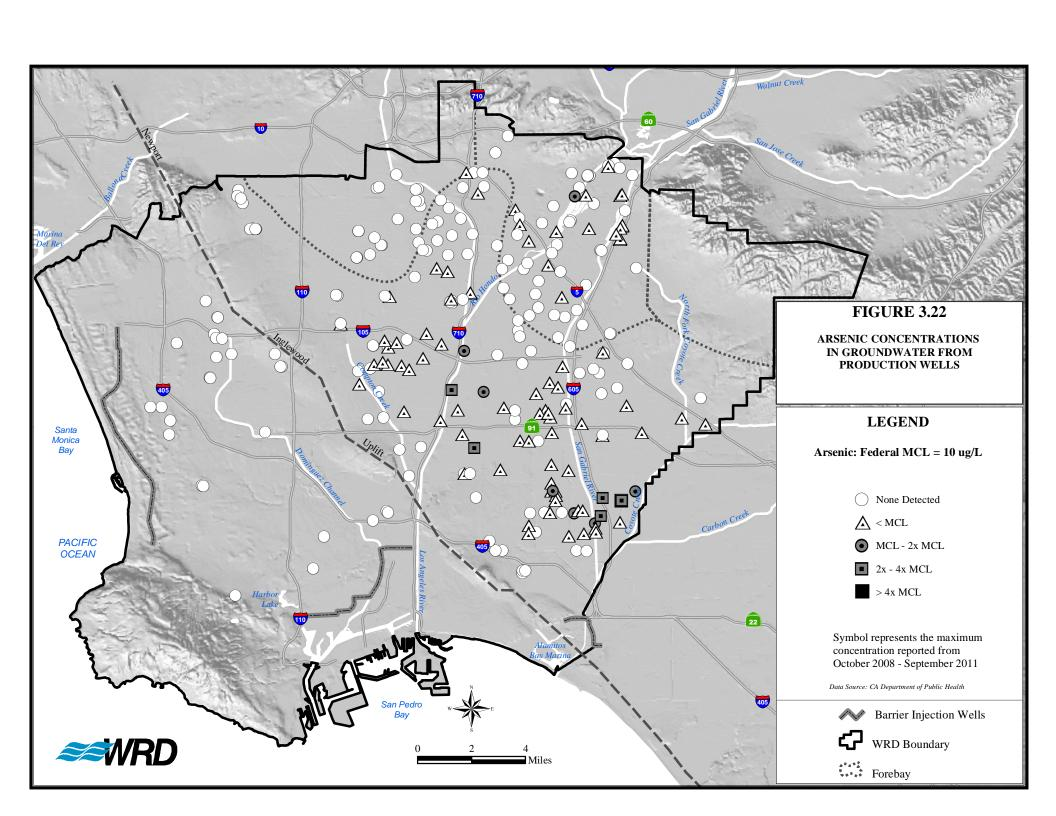


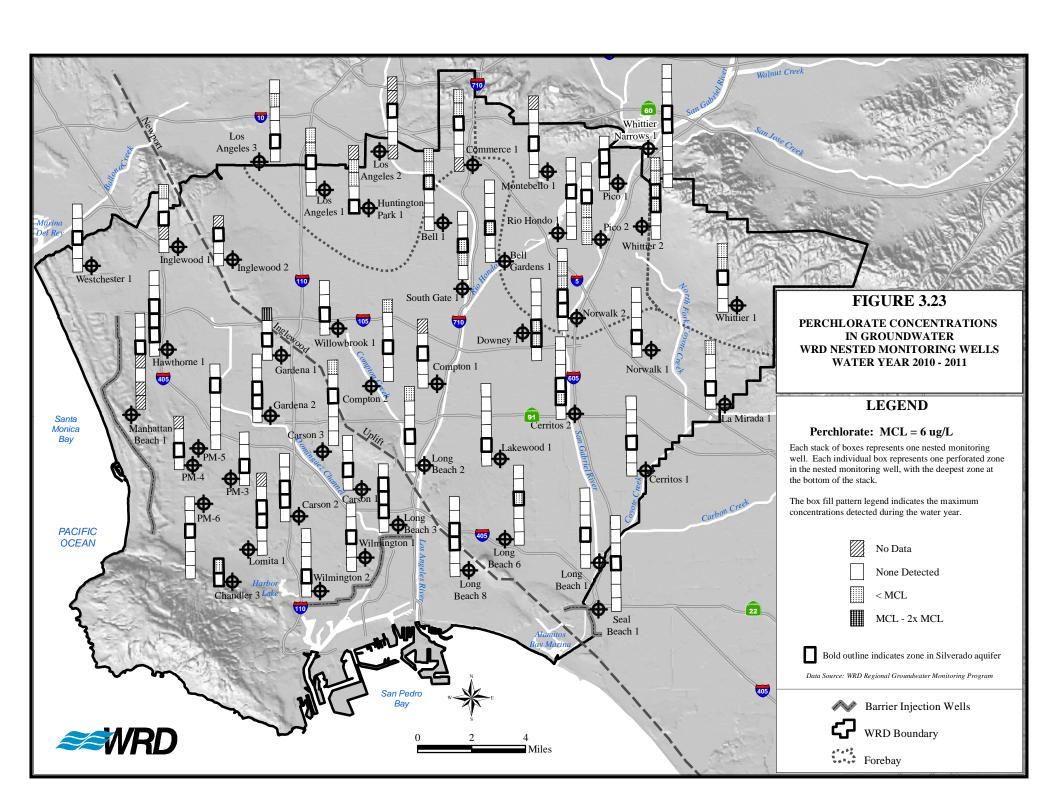


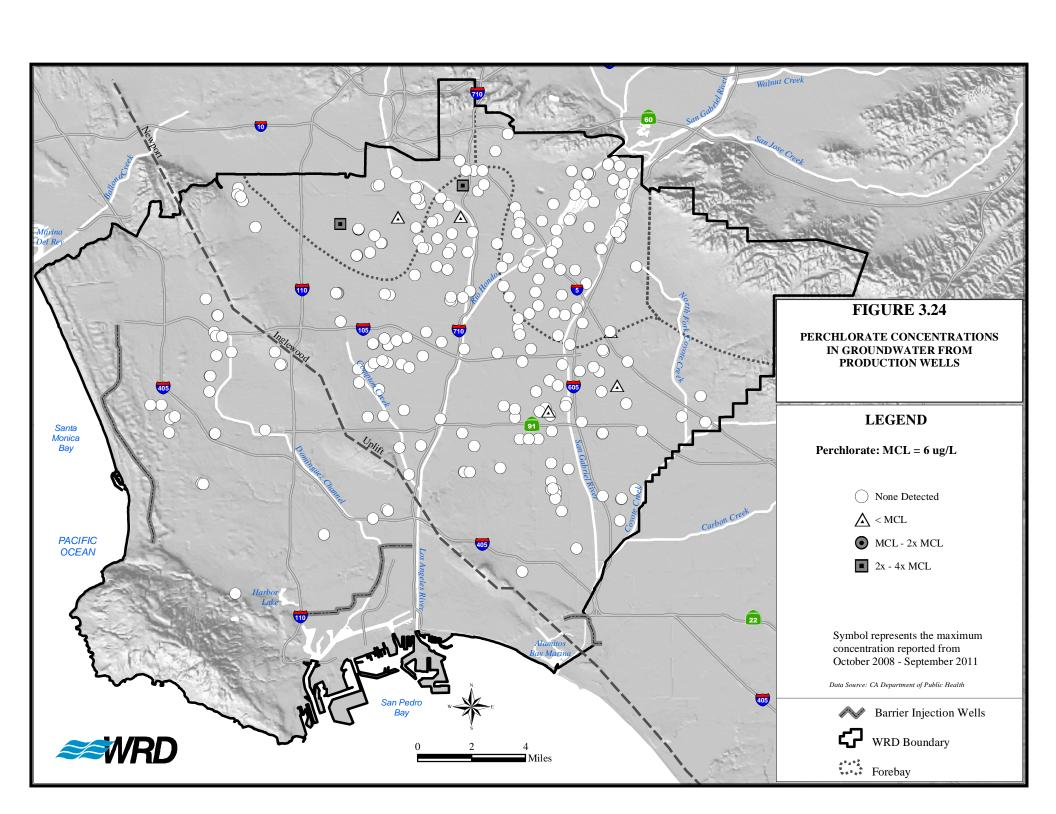


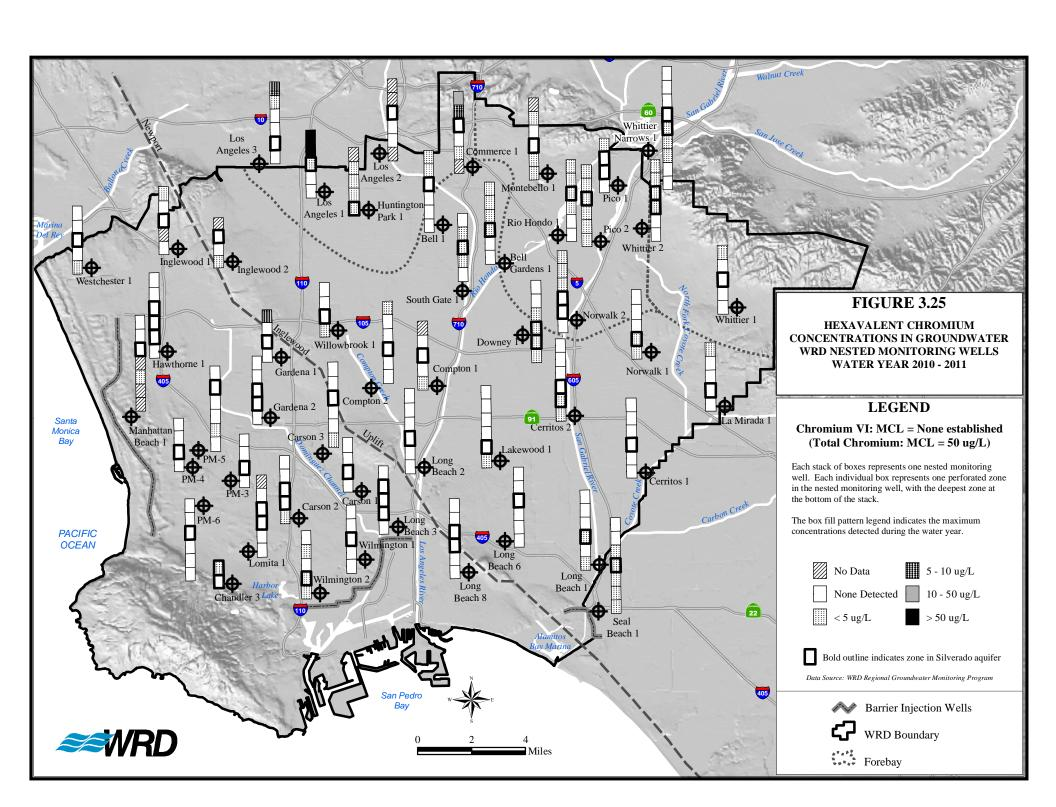


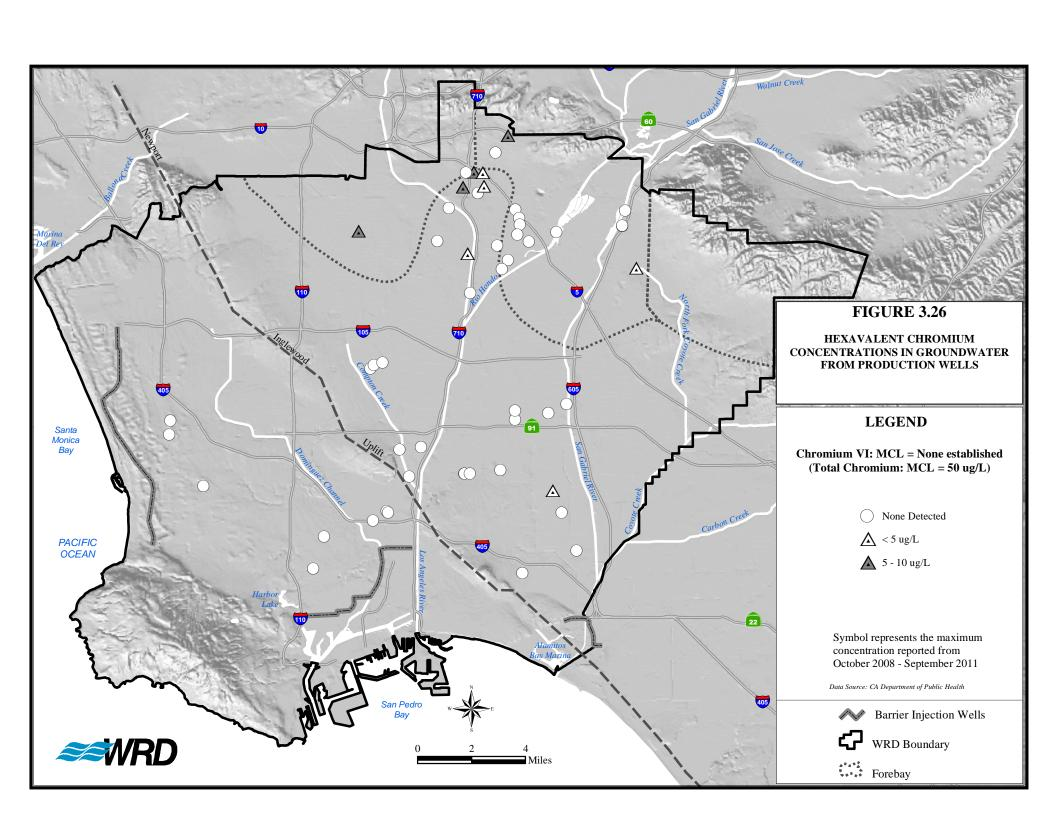












Page Left lintentionally Blank

Page 1. eft lintentionally Blank

## Mission:

"To provide, protect and preserve high-quality groundwater through innovative, cost-effective and environmentally sensitive basin management practices for the benefit of residents and businesses of the Central and West Coast Basins."



Water Replenishment District of Southern California 4040 Paramount Boulevard Lakewood, CA 90712 Tel. (562) 921-5521 Fax (562) 921-6101 www.wrd.org